MADERA UNIFIED SCHOOL DISTRICT

Madera: Unified For Student Success

Board of Trustees Meeting AGENDA

Regular Meeting

Tuesday, July 22, 2014

Madera Unified School District Boardroom - 1902 Howard Road, Madera, California 93637

5:00 PM - Closed Session • 7:00 PM - Public Meeting

OUR MISSION

Highest Student Achievement Orderly Learning Environment Financially Sound and Effective Organization

The public is welcome to comment on any item listed on the Closed Session agenda immediately following the Call to Order of Public Meeting at 5:00 p.m.

- Public Hearing for visitors who wish to address the Board on Closed Session items: Fifteen minutes of this portion of the meeting are reserved for members of the public to address the Board on Closed Session items. Speakers seeking to comment on other items are requested to make those comments during the Public Comment portion of the meeting at 7:00 p.m. Speakers are limited to three (3) minutes. The School Board is prohibited by law from taking action on matters discussed that are not on the Agenda, and no adverse conclusions should be drawn if the School Board does not respond to public comment at this time. If you wish to address the Board, come to the microphone and state your name and address.
 - A. **Pupil Personnel Matters**
 - 1. Student Hearings/Expulsions (Education Code 35146, 48900, 48918)
 - 2. Uniform Complaint Appeal
 - 3. Student Grade Acceleration Request
 - B. **Personnel**
 - 1. Public Employee Discipline/Dismissal/Release/Reassignment/Resignation (Government Code Section 54957, 54957.1)
 - 2. Public Employee Appointment/Employment—Staffing List (Government Code Section 54957)
 - C. **Conference With Labor Negotiator;** District Representative: Kent Albertson; Employee Organizations: MUTA, CSEA (Government Code section 54957.6)
 - D. **Conference with Legal Counsel** <u>Existing Litigations:</u> (Government Code section 54956.9(a)) Name of cases:

Daren Miller vs. Madera USD, Case No. MCV055774

Crystalle Martinez vs. Madera USD

Raymond Kaitangian vs. Madera USD

Pedro Martinez vs. Madera USD

Iacinta Martinez vs. Madera USD

- E. Superintendent's Evaluation
- F. Adjournment of Closed Session

7:00 PM - Public Meeting Begins

2. Reconvene Public Session

3. Roll Call, Pledge of Allegiance, Opening and Acknowledgement of Visitors and Media, and Invocation

4. Closed Session Reportable Actions (Government Code Section 54957.1)

5. Adoption of Agenda

Action to add or delete items from any portion of the agenda or to discuss any consent agenda items must be taken prior to adoption of the agenda (Board Bylaw 9323.2).

6. Communications

A. Public Hearing for visitors who wish to speak on a subject not on the board agenda. Fifteen minutes of this portion of the meeting are reserved for members of the public to address the Board on items not listed on the agenda and within the jurisdiction of the School Board. Speakers are limited to three (3) minutes. If the subject is an item on the Agenda, the Board President has the option of asking the speaker to hold the comment until that item is called. Comments on items listed as a Public Hearing on the Agenda should be held until the hearing is opened. The School Board is prohibited by law from taking action on matters discussed that are not on the Agenda, and no adverse conclusions should be drawn if the School Board does not respond to public comment at this time. If you wish to address the Board, come to the microphone and state your name and address.

7. Information and Reports

A. Educational Services

- Device Summary 2014/15
- Madera Scholars Summer Program

B. Performance Management and Internal Communications

• Master Board Calendar 2014-15

C. Human Resources

- Sunshine of the Madera Unified School District Initial Negotiation Proposal for the 2014-2015 School Year with the Madera Unified Teacher Association
- Sunshine of the Madera Adult School Initial Negotiation Proposal for the 2014-2015 School Year with the Madera Unified School District.

D. Superintendent's Time

8. Consent Agenda

Items listed under the consent agenda are considered to be routine and are acted on by the Board of Trustees in one motion. There is no discussion of these items prior to the Board vote unless a member of the Board or staff requests specific items be considered and discussed separately and/or removed from the Consent Agenda prior to the adoption of the Agenda. It is understood that the Administration recommends approval on all consent items. Each item on the consent agenda approved by the Board of Trustees shall be deemed to have been considered in full and adopted as recommended.

	ne Business Transactions, Annual Renewal of Programs, Bids, Ag olic Hearings, and Proclamations:	greements, Notices	
1.	Request Approval of Regular Board Meeting Minutes of June 26, 2014. Regular Board Meeting Minutes of June 26, 2014		
2.	Request Adoption of Resolution No. 3-2014/2015 to authorize sign the California Department of Education 2014-15 Child De Contract on behalf of the Madera Unified School District. Agenda Item Cover Resolution		
3.	Request Adoption of Resolution No. 4-2014/2015: May 31, 20 Expense Transfer Reports Agenda Cover and Resolution No.04-201415 May 31, 2014 Butter Transfer Report		
4.	Request Approval of 2014-2015 Child Development Contract of between Madera Unified School District and California Depart Agenda Item Cover Contract		
5.	Request Ratification of Miscellaneous Donations <u>Agenda Item Cover</u>	51	
6.	Request Approval to Award Contracts for Various Food and No Agenda Item Cover Child Nutrition Bid Spreadsheet	on-Food Products5253	
7.	Request approval to submit the 2014-15 Consolidated Applica California Department of Education (CDE). Agenda Cover Sheet Con App	59 60	
8.	Request Ratification of Agreement between Madera Unified Sc (MUSD) and Ezequiel Tafoya Alvarado Academy Charter School use of a School Bus for 2014/15 School Year Agenda Item Cover ETAA Bus Use Agreement ETAA Certificate of Insurance		
9.	Request Approval of Consultant Services Agreement between School District and Ed Gwartney for the Period of August 1, 20 30, 2015. Agenda Item Cover Agreement		
10.	Request Ratification of Agreement between Madera Unified So County of Madera to provide educational services to Madera C beginning July 1, 2014 through June 30, 2015. <u>Agenda Item Cover</u> <u>Contract</u> <u>Exhibit A</u>		

A.

	Exhibit B	75
11.	Request Approval of Consultant Services Agreement between School District and California Teaching Fellows Foundation fo school sites.	
	Agenda Item Cover	76
	<u>Agreement</u>	77
	Exhibit A	79
12.	Request Approval of Consultant Services Agreement between School District and California Teaching Fellows Foundation fo school sites.	
	Agenda Item Cover	80
	<u>Agreement</u>	81
	Exhibit A	83
13.	Request Approval of Consultant Services Agreement between School District and California Teaching Fellows Foundation fo Arcola School.	
	Agenda Item Cover	84
	<u>Agreement</u>	85
	Exhibit A	87
14.	Request Approval of Memorandum of Understanding between School District and Educational Resource Consultants (ERC).	
	Agenda Item Cover	88
	MOU	89
15.	Request Approval of Consultant Services Agreement between School District and Madera County Arts Council (MCAC).	
	Agenda Item Cover	91
	Consultant Services Agreement	92
16.	Request Approval of Agreements between Madera Unified Sch (MUSD) and RefPay.com for the 2014-2015 school year for Jac Middle School, Martin Luther King Jr. Middle School and Thom School.	ck G. Desmond
	Agenda Item Cover	94
	Martin Luther King Jr. Agreement	95
	Thomas Jefferson Agreement	98
	Jack G. Desmond Agreement	101
17.	Request Approval of Agreements between Madera Unified Sch (MUSD) and RefPay.com for the 2014-2015 school year for Ma and Madera South High School.	
	Agenda Item Cover	104
	Madera High School Agreement	105
	Madera South High School Agreement	108
18.	Request Approval of Agreements between Madera Unified Sch Schools (Jefferson, Desmond, King) and BARROWS Training & Therapy Inc. for the 2014-15 school year.	Education Physical
	Agenda Item Cover	111

	Agreement	112
19.	Request Approval of Agreements between Madera Unified S Schools (Madera High School and Madera South High School Training & Education Physical Therapy Inc. for the 2014-15 Agenda Item Cover) and BARROWS
	Agreement	117
20.	Request Approval of Consultant Agreement Contract betwee School District and All About Dance/All About Gymnastics (A 2014-2015 school year.	AADAAG) for the
	Agenda Item Cover Agreement	122
21.	Request Approval of Consultant Services Agreement betwee School District and The Powell Project C323.	n Madera Unified
	Agenda Item Cover Consultant Services Agreement	125
22.	The Governing Board is requested to adopt the findings, con recommendations related to the possible expulsion or readresses are presented to the board in one or more of the follow documentation:	nission of pupils as
	 Report(s) of Administrative hearing Panel(s) Expulsion Status Review Report(s) by the Superinter Stipulated Expulsion Agreement(s) 	ndent's Designee
	The Governing Board is also requested to issue orders consi referenced findings, conclusions and recommendations relatexpulsion or readmission of pupils in the cases of the followidentified by their district-assigned identification numbers: 202847, 202870, 601897, 303600, 401457, 304114, 202873 301969, 2319, 200035, 17584, 304134, 16580, 402493, 401 17278, 402586, 200080, and 15882.	ted to the possible ing students, herein 5120, 200089, 3, 601151, 1005042,
	Agenda Item Cover	128
23.	Approval of 2014-15 Adopted Budget Reports for District Au Schools	ıthorized Charter
	Agenda Item Cover	129
	<u>Sherman Thomas Charter</u> <u>Sherman Thomas Charter High</u>	130
	Ezequiel Tafoya Alvarado Academy	200
24.	Request Approval of May 31, 2014 Student Body Statement Accounts	
	Agenda Cover and May 31, 2014 Student Body Statement of	Club Trust Accounts
25.	Request Approval of June 2014 Payroll Payment Order	
	Agenda Item Cover	266
	Payroll Payment Order 6-5-14 Payroll Payment Order 6-16-14	267
	Payroll Payment Order 6-16-14 Payroll Payment Order 6-30-14	269
	rayron raymont Oracl O Jo IT	

		26.	Request Approval of May 31, 2014 Financial Report Agenda Cover and May 31, 2014 Financial Report	273
	В.	Humai 1.	n Resources Items Staffing 7-22-14 Staffing List 7-22-14 New Teachers List	280
			Coaches List 7-22-14	283
		2.	Request Approval of Job Description for Vice Principal Agenda Item Cover Sheet Job Description	291
		3.	Request Approval of the revised Job Description for Softwa Agenda Item Cover	re Developer
			<u>Job Description - Software Developer</u>	290
		4.	Request Approval of the revised Classified Salary Schedule	201
			Agenda Item Cover Range 65 of CL Salary Schedule	301
		5.	Request Approval of Consultant Service Agreement betwee School District and Carles Beckett	
			Agenda Item Cover Sheet Consultant Services Agreement	303
	C.		Trip/Employee Conference Requests	
		1. F16	eld Trips- 7/22/14 <u>Field Trips</u>	306
		2. En	nployee Conference Request - 7/22/14 <u>Employee Conferences</u>	307
9.	Old B	usiness		
	A.		d Reading and Request Approval of New Course Proposal for and Wellness	Grade 8: Family
			a Item Cover	308
		<u>Family</u>	y Health and Wellness Course Description	309
	B.	Culina	d Reading and Request for Approval of New Course Proposal ry Arts I, Culinary Arts II, and Advanced Culinary Arts	s for Grades 9-12:
		_	<u>a Item Cover</u> ry Arts I Course Description	316
			ry Arts II Course Description	321
			ced Culinary Arts Course Description	324
10.	New 1	Busines	s	
	A.	Reque	st Adoption of Resolution No. 1-2014/15 Classified Layoff Re	eduction
		-	a Item Cover Sheet	327
		Resolu	ution No 1. 2014/15	328
				1' - F'l - N - 2 2044/41

В.	Request Adoption of Resolution No. 2-2014/15 authorizing placement of a General Obligation Bond on the November 4, 2014 Ballot		
	Agenda Item Cover	329	
	Resolution No. 2-2014/15	330	
C.	Request Approval of Commercial Warrant List		
	Agenda Item Cover and Warrant Listing 6-18-14 through 6-27-14	340	
	Part II - Warrant Listing 6-18-14 through 6-27-14	386	

11. Announcements

12. Miscellaneous

A. Board Member Committee and Information Reports

13. Advanced Planning

Next Regular Board Meeting

Tuesday, August 12, 2014 at 7:00 p.m. Madera Unified School District Boardroom – 1902 Howard Road, Madera, California 93637

14. Suggested Future Agenda Items

15. Adjournment

Board Room Accessibility: The Madera Unified School District encourages those with disabilities to participate fully in the public meeting process. If you need a disability-related modification or accommodation to participate in the public meeting, please contact the Office of the Superintendent at 559-675-4500 extension 220 at least 48 hours before the scheduled Board of Trustees meeting so that we may make every reasonable effort to accommodate you. [Government Code § 54954.2;

- A. Request Adoption of Resolution No. 1-2014/15 Classified Layoff Reduction

 <u>Agenda Item Cover Sheet</u>

 Resolution No 1. 2014/15
- B. Request Adoption of Resolution No. 2-2014/15 authorizing placement of a General Obligation Bond on the November 4, 2014 Ballot
 Agenda Item Cover
 Resolution No. 2-2014/15
- C. Request Approval of Commercial Warrant List

 Agenda Item Cover and Warrant Listing 6-18-14 through 6-27-14

 Part II Warrant Listing 6-18-14 through 6-27-14

11. Announcements

12. Miscellaneous

A. Board Member Committee and Information Reports

13. Advanced Planning

Next Regular Board Meeting

Tuesday, August 12, 2014 at 7:00 p.m. Madera Unified School District Boardroom – 1902 Howard Road, Madera, California 93637

14. Suggested Future Agenda Items

15. Adjournment

Board Room Accessibility: The Madera Unified School District encourages those with disabilities to participate fully in the public meeting process. If you need a disability-related modification or accommodation to participate in the public meeting, please contact the Office of the Superintendent at 559-675-4500 extension 220 at least 48 hours before the scheduled Board of Trustees meeting so that we may make every reasonable effort to accommodate you. [Government Code § 54954.2;

The Board of Education of the Madera Unified School District convened in a **Regular Board Meeting** in the Madera Unified School District Boardroom, 1902 Howard Road, Madera, California on **Tuesday, June 26, 2014,** at 5:30 p.m.

ROLL CALL

Jose Rodriguez, Acting President Ricardo Arredondo, Acting Clerk Lynn Cogdill, Trustee Robert E. Garibay, Trustee Ray G. Seibert, Trustee Maria Velarde-Garcia, Trustee

ABSENT

Michael Salvador, President

Edward C. González, Superintendent Victor Villar, Associate Superintendent of Educational Services Teri Bradshaw, Director, Fiscal Services Elizabeth Runyon, Chief Academic Officer Gladys Wilson, Senior Administrative Assistant

Frank Guillen, Information System Specialist Rosa Baca, Interpreter

Rosalind Cox, Director of Facilities, Planning & Construction Management Susan Harauteunian, Director of Purchasing Curtis Manganaan, Director of Maintenance & Operations Sandra Perez, Director of Child Nutrition Marty Bitter, Director of District Athletics Alma De Luna, Director of English Learners Janet Grossnicklaus, Director of Curriculum, Instruction and Assessment Dr. Rebecca Malmo, Director of Instruction Technology Dr. Michael Mueller, Director of Student Services Dr. Laura Tanner-McBrien, Director, Special Services

Jesse Carrasco, Principal, Thomas Jefferson Middle School David Raygoza, Principal, Alternative Education Marvin Baker, Principal, Jack G. Desmond Middle School

There were approximately 35 visitors/District employees in attendance.

1. Call to Order of Public Meeting - Closed Session Immediately Convened

Acting President Rodriguez called the Public Session of the Board of Education to order at 5:30 p.m. Acting President Rodriguez opened the floor to public comment on any item listed on the Closed Session Agenda.

Amanda Wade, Madera, addressed negotiations of MUTA sunshine proposal during the summer and evaluation tool for TSA positions.

Seeing no others come forward Acting President Rodriguez closed public comment.

2. Reconvene Public Session/Call to Order Regular Meeting

3. Roll Call, Pledge of Allegiance, Opening, Acknowledgement of Visitors and Media, and Invocation

Acting President Rodriguez adjourned the Closed Session at 6:45 p.m. and reconvened the Regular Meeting by calling the Public Session to order at 7:02 p.m. Acting President Rodriguez asked Ms. Wilson to call the Roll of Trustees. Acting President Rodriguez welcomed the visitors and asked Trustee Garibay to lead the flag salute. Acting President Rodriguez asked Pastor John Pursell of Believers Church to lead the invocation. Acting President Rodriguez explained the rules governing the Board meeting. The meeting was recorded on Audio File No. 31-2013/14.

4. <u>Closed Session Reportable Actions (Government Code Section 54957.1)</u>

Superintendent González announced that there were no reportable actions taken by the Board during Closed Session.

5. Adoption of Agenda - Motion No. 192-2013/14

Acting President Rodriguez stated that if the Board and/or Administration determined they wished to add to the Agenda under Miscellaneous Items, this would be the appropriate time.

Superintendent González requested the following changes to the agenda:

Item 7B1 – Staffing List: remove the name Lisa Chaney from the Certificated Employment list. This person has accepted a position at another agency.

Item 7B7 – Job Description should read Software Developer, not Software Designer.

Trustee Cogdill requested the following items to be removed from the Consent Agenda for a separate discussion:

7A3, 7A4, 7A10, 7B2, 7B5, 7B7, 7B8.

Trustee Velarde-Garcia requested the following items to be removed from the Consent Agenda for a separate discussion: 7A8, 7A18.

It was moved by Trustee Velarde-Garcia, seconded by Trustee Garibay, and carried by majority to adopt the Agenda with the modification mentioned above.

Ayes: Trustees Cogdill, Garibay, Seibert, Velarde-Garcia, Acting Clerk Arredondo, and

Acting President Rodriguez

Noes: None

Absent: Trustee Salvador

Abstained: None

6. Communications

A. <u>Public Hearing</u>

Chuck Genseal, Madera, addressed spending practices on new positions in the past year.

Richard Parris, Madera, announced he had taken another position as an Athletic Director at Chowchilla High School. Mr. Parris thanked the Board and Superintendent González for their continue support during his years of service as MSHS coach.

Seeing no others come forward, Acting President Rodriguez closed Public Hearing.

7. <u>Approval of Consent Agenda - Motion No. 193-2013/14 through Motion No. 203-</u> 2013/14

Document Numbers 346-2013/14 through 369-2013/14 Resolution No.62 -2013/14 through Resolution No. 64-2013/14 Staffing Changes, Exhibit B

Acting President Rodriguez opened the item for public comment. Seeing no one come forward Acting President Rodriguez closed public comment.

It was moved by Trustee Velarde-Garcia, seconded by Trustee Seibert, and carried by majority to approve the Consent Agenda.

Ayes: Trustees Cogdill, Garibay, Seibert, Velarde-Garcia, Acting Clerk Arredondo, and

Acting President Rodriguez

Noes: None

Absent: Trustee Salvador

Abstained: None

7A. <u>Routine Business Transactions, Annual Renewal of Programs, Bids,</u> Agreements, Notices of Public Hearings, and Proclamations:

- 1. Approval of Regular Board Meeting Minutes of June 10, 2014
- 2. Adoption of Resolution No. 62-2013/14 Regarding Authorized Signature on Designated Madera Unified School District Accounts/Documents

Ayes: Trustees Cogdill, Garibay, Seibert, Velarde-Garcia, Acting Clerk

Arredondo, and Acting President Rodriguez

Noes: None

Absent: Trustee Salvador

Abstained: None

RESOLUTION NO. 62-2013/14

3. Adoption of Resolution No. 63-2013/2014 to Designate an Official Representative or an Official Alternate Representative to the California Risk Management Authority (CRMA) I Board of Directors

Superintendent González requested approval of this item. Superintendent González stated that this Resolution updates the names of MUSD representatives at the CRMA I and CRMA II Board of Directors.

Acting President Rodriguez opened the item for public comment. Seeing no one come forward, President Rodriguez brought the item back to the Board for questions and comments.

It was moved by Trustee Seibert, seconded by Trustee Velarde-Garcia, and carried by majority to approve Resolution No. 63-2013/14.

Ayes: Trustees Cogdill, Garibay, Seibert, Velarde-Garcia, Acting Clerk

Arredondo, and Acting President Rodriguez

Noes: None

Absent: Trustee Salvador

Abstained: None

MOTION NO. 194-2013/14 RESOLUTION NO. 63-2013/14

4. Adoption of Resolution No. 64-2013/2014 to Designate an Official Representative or an Official Alternate Representative to the California Risk Management Authority (CRMA) II Board of Director

Superintendent González requested approval of this item.

Acting President Rodriguez opened the item for public comment. Seeing no one come forward, President Rodriguez brought the item back to the Board for questions and comments.

It was moved by Trustee Seibert, seconded by Trustee Velarde-Garcia, and carried by majority to approve Resolution No. 64-2013/14.

Ayes: Trustees Cogdill, Garibay, Seibert, Velarde-Garcia, Acting Clerk

Arredondo, and Acting President Rodriguez

Noes: None

Absent: Trustee Salvador

Abstained: None

MOTION NO. 195-2013/14 RESOLUTION NO. 64-2013/14

5. Ratification of Miscellaneous Donations

DOCUMENT NO. 346-2013/14

6. Approval of GASB 45 Actuarial Report

Superintendent González requested approval of this item.

Acting President Rodriguez opened the item for public comment. Seeing no one come forward, President Rodriguez brought the item back to the Board for questions and comments.

Director of Fiscal Services, Teri Bradshaw answered questions from the Board.

It was moved by Trustee Velarde-Garcia, seconded by Trustee Seibert, and carried by majority to approve the GASB 45 Actuarial Report

Ayes: Trustees Cogdill, Garibay, Seibert, Velarde-Garcia, Acting Clerk

Arredondo, and Acting President Rodriguez

Noes: None

Absent: Trustee Salvador

Abstained: None

MOTION NO. 196-2013/14 DOCUMENT NO. 347-2013/14

7. Approval to apply for Department of Toxic Substance Control's Targeted Site Investigation Grant for environmental investigation services for potential new K-6 school site

DOCUMENT NO. 348-2013/14

8. Approval of Small Fry Cooperative Preschool Funding Proposal

Superintendent González requested approval of this item.

Acting President Rodriguez opened the item for public comment. Seeing no one come forward, President Rodriguez brought the item back to the Board for questions and comments. Superintendent González answered questions from the Board.

It was moved by Trustee Velarde-Garcia, seconded by Trustee Arredondo, and carried by majority to approve the Small Fry Cooperative Preschool Funding Proposal.

Ayes: Trustees Cogdill, Garibay, Seibert, Velarde-Garcia, Acting Clerk

Arredondo, and Acting President Rodriguez

Noes: None

Absent: Trustee Salvador

Abstained: None

MOTION NO. 197-2013/14 DOCUMENT NO. 349-2013/14

9. Approval of Easement Deed between MUSD and City of Madera for public street right of way to construct ADA compliant sidewalk adjacent to Sierra Vista Elementary School on Olive Avenue

DOCUMENT NO. 350-2013/14

10. Approval of Furman High School Three Year Mid Term Western Association of Schools and Colleges (WASC) Report and Action Plan

Superintendent González requested approval of this item.

Acting President Rodriguez opened the item for public comment. Seeing no one come forward, President Rodriguez brought the item back to the Board for questions and comments.

It was moved by Trustee Velarde-Garcia, seconded by Trustee Arredondo, and carried by majority to approve the Furman High School Three Year Mid Term Western Association of Schools and Colleges (WASC) Report and Action Plan.

Ayes: Trustees Cogdill, Garibay, Seibert, Velarde-Garcia, Acting Clerk

Arredondo, and Acting President Rodriguez

Noes: None

Absent: Trustee Salvador

Abstained: None

MOTION NO. 198-2013/14 DOCUMENT NO. 351-2013/14

11. Approval of Memorandum of Understanding between Madera Unified School District, The Madera County Workforce Investment Board and The Madera County Workforce Assistance Center System Consortium of Partner Agencies beginning July 1, 2014 and to continue until June 30, 2015

DOCUMENT NO. 352-2013/14

12. Approval of Agreement between Madera Unified School District and Community Action Partnership for provision of services, effective July 1, 2014 until June 30, 2015

DOCUMENT NO. 353-2013/14

- 13. Approval of Consultant Service Agreement between Madera Unified School District and City of Madera for the 2014/2015 school year

 DOCUMENT NO. 354-2013/14
- 14. Approval of the California Department of Education Fiscal Year 2013-14
 Program Self-Evaluation for the MUSD Preschool Program

 DOCUMENT NO. 355-2013/14
- 15. Approval to submit a proposal for contract renewal in response to First 5
 Madera County 2014-2016 Contract Renewal Invitation-Only RFA No. 014-038

 DOCUMENT NO. 356-2013/14
- 16. Approval of the Madera Unified School District Technology Use Plan, Year Four Review

DOCUMENT NO.357-2013/14

17. Approval of Agreement between Madera Unified School District, Adult School and Madera County Workforce Investment Corporation (MCWIC) beginning July 1, 2014 and to continue until June 30, 2016

DOCUMENT NO. 358-2013/14

18. Approval of the Single Plan for Student Achievement (SPSA) for John Adams Elementary, Alpha Elementary, Berenda Elementary, Cesar Chavez Elementary, Jack G. Desmond Middle School, Dixieland Elementary, Furman High School, Howard Elementary, La Vina Elementary, Lincoln Elementary, Madera High School, Madera South High School, James Madison Elementary, Millview Elementary, Martin Luther King, Jr. Middle School, James Monroe Elementary, Mountain Vista High School, Nishimoto Elementary, Parkwood Elementary, John J. Pershing Elementary, Sierra Vista Elementary, Thomas Jefferson Middle School and George Washington Elementary for the 2014-15 school year starting on July 1, 2014-June 30, 2015

Superintendent González requested approval of this item.

Acting President Rodriguez opened the item for public comment. Seeing no one come forward, President Rodriguez brought the item back to the Board for questions and comments.

Trustee Velarde-Garcia acknowledged the hard work put into preparing these plans and thanked Ana Carrillo, Coordinator of Categorical Programs.

It was moved by Trustee Velarde-Garcia, seconded by Trustee Arredondo, and carried by majority to approve the Single Plan for Student Achievement (SPSA) for John Adams Elementary, Alpha Elementary, Berenda Elementary, Cesar Chavez Elementary, Jack G. Desmond Middle School, Dixieland Elementary, Furman High School, Howard Elementary, La Vina Elementary, Lincoln Elementary, Madera High School, Madera South High School, James Madison Elementary, Millview Elementary, Martin Luther King, Jr. Middle School, James Monroe Elementary, Mountain Vista High School, Nishimoto Elementary, Parkwood Elementary, John J. Pershing Elementary, Sierra Vista Elementary, Thomas Jefferson Middle School and George Washington Elementary for the 2014-15 school year starting on July 1, 2014-June 30, 2015.

Ayes: Trustees Cogdill, Garibay, Seibert, Velarde-Garcia, Acting Clerk

Arredondo, and Acting President Rodriguez

Noes: None

Absent: Trustee Salvador

Abstained: None

MOTION NO. 199-2013/14 DOCUMENT NO. 359-2013/14

- 19. Approval to adopt the findings, conclusions and recommendations related to the possible expulsion or readmission of pupils as these are presented to the board in one or more of the following forms of documentation:
 - Report(s) of Administrative hearing Panel(s)
 - Expulsion Status Review Report(s) by the Superintendent's Designee
 - Stipulated Expulsion Agreement(s)

The Governing Board is also requested to issue orders consistent with the above referenced findings, conclusions and recommendations related to the possible expulsion or readmission of pupils in the cases of the following students, herein identified by their district-assigned identification numbers: 5120, 200089, 202847, 202870, 601897, 303600, 401457, 304114, 202873, 601151, 1005042, 301969, 2319, 200035, 17584, 304134, 16580, 402493, 401243, 1001639, 17278, 402586, 200080, and 15882.

CONFIDENTIAL DOCUMENT NO. 360-2013/14

7B. <u>Human Resources Items</u>

1. Approval of Staffing changes and Coaches List

Superintendent González introduced Sheryl Sisil as the new Director of College and Career Readiness. Ms. Sisil thanked the Board and Superintendent González for the appointment.

DOCUMENT NO. 361-2013/14

2. Approval of Job Description for Chief Academic Officer – Elementary (K-8)

Superintendent González requested approval of this item.

Acting President Rodriguez opened the item for public comment.

Rachel Villarreal, Madera, addressed changes between the old and the new job descriptions.

Chuck Genseal, Madera, addressed salary range for this position.

Seeing no others come forward, President Rodriguez brought the item back to the Board for questions and comments.

Superintendent González explained that no changes were made regarding the salary schedule in the revised job description. Superintendent González explained that this job description defines the grade level this position will oversee.

It was moved by Trustee Seibert, seconded by Trustee Velarde-Garcia, and carried by majority to approve the Job Description for Chief Academic Officer – Elementary (K-8).

Ayes: Trustees Cogdill, Garibay, Seibert, Velarde-Garcia, Acting Clerk

Arredondo, and Acting President Rodriguez

Noes: None

Absent: Trustee Salvador

Abstained: None

MOTION NO. 200-2013/14 DOCUMENT NO. 362-2013/14

- 3. Approval of Job Description for Chief Academic Officer Secondary (7-12)

 DOCUMENT NO. 363-2013/14
- 4. Approval of Job Description for Elementary Counselor

 DOCUMENT NO. 364-2013/14
- 5. Approval of Job Description for Principal

Superintendent González requested approval of this item.

Acting President Rodriguez opened the item for public comment. Seeing no one come forward, President Rodriguez brought the item back to the Board for questions and comments.

It was moved by Trustee Velarde-Garcia, seconded by Trustee Arredondo, and carried by majority to approve the Job Description for Principal.

Ayes: Trustees Cogdill, Garibay, Seibert, Velarde-Garcia, Acting Clerk

Arredondo, and Acting President Rodriguez

Noes: None

Absent: Trustee Salvador

Abstained: None

MOTION NO. 201-2013/14 DOCUMENT NO. 365-2013/14

6. Approval of Job Description for Response to Intervention (RtI) Support Teacher

DOCUMENT NO. 366-2013/14

7. Approval of Job Description for Software Developer

Superintendent González requested approval of this item. Superintendent González explained the rationale for adding this position.

Trustee Cogdill requested a Board Workshop with Personnel Commission Board members to review the role and responsibilities of their members.

Acting President Rodriguez opened the item for public comment.

Chuck Genseal, Madera, addressed similarities in duties as the Technology Director.

Al Galvez, Madera, addressed salary schedule for this position. Rachel Villarreal, Madera, addressed salary schedule for this position.

Seeing no others come forward, President Rodriguez brought the item back to the Board for questions and comments. Superintendent González responded to questions from the Board.

It was moved by Trustee Velarde-Garcia, seconded by Trustee Arredondo, and carried by majority to approve the Job Description for Software Developer.

Ayes: Trustees Cogdill, Garibay, Seibert, Velarde-Garcia, Acting Clerk

Arredondo, and Acting President Rodriguez

Noes: None

Absent: Trustee Salvador

Abstained: None

MOTION NO. 202-2013/14 DOCUMENT NO. 367-2013/14

8. Approval of Non-Represented Certificated & Classified Management 2013/14 Salary Schedule

Superintendent González requested approval of this item. Superintendent González explained the rationale for modifying the salary schedule.

Acting President Rodriguez opened the item for public comment.

Chuck Genseal, Madera, addressed salary range and appointment of Kent Albertson as the Chief Human Resources Officer.

Bill Coate, Madera, addressed his confusion in the previous question.

Seeing no others come forward, President Rodriguez brought the item back to the Board for questions and comments.

It was moved by Trustee Velarde-Garcia, seconded by Trustee Arredondo, and carried by majority to approve the Non-Represented Certificated & Classified Management 2013/14 Salary Schedule.

Ayes: Trustees Cogdill, Garibay, Seibert, Velarde-Garcia, Acting Clerk

Arredondo, and Acting President Rodriguez

Noes: None

Absent: Trustee Salvador

Abstained: None

MOTION NO. 203-2013/14 DOCUMENT NO. 368-2013/14

9. Approval of Agreement between National University and Madera Unified School District

DOCUMENT NO. 369-2013/14

MOTION FOR THE CONSENT AGENDA WAS CALLED HERE.

8. Old Business

A. Second Reading and Approval of Local Control Accountability Plan (LCAP)

Superintendent González requested approval of this item.

Acting President Rodriguez opened the item for public comment. Seeing no one come forward, Acting President Rodriguez brought the item back to the Board for questions and comments.

It was moved by Trustee Seibert, seconded by Trustee Garibay, and carried by majority to approve the Local Control Accountability Plan (LCAP)

Ayes: Trustees Cogdill, Garibay, Seibert, Velarde-Garcia, Acting Clerk

Arredondo, and Acting President Rodriguez

Noes: None

Absent: Trustee Salvador

Abstained: None

MOTION NO. 204-2013/14 DOCUMENT NO. 370-2013/14

B. Second Reading and Approval of the 2014-15 Budget

Superintendent González recommended approval of this item.

Acting President Rodriguez opened the item for public comment.

Al Galvez, Madera, addressed reserve allocated in the budget.

Seeing no others come forward, Acting President Rodriguez brought the item back to the Board for questions and comments. This item was extensively discussed by Board members. Teri Bradshaw, Director of Fiscal Services answered questions from the Board.

It was moved by Trustee Velarde-Garcia, seconded by Trustee Arredondo, and carried by majority to approve the 2014-15 Budget

Ayes: Trustees Garibay, Seibert, Velarde-Garcia, Acting Clerk Arredondo, and

Acting President Rodriguez

Noes: Cogdill

Absent: Trustee Salvador

Abstained: None

MOTION NO. 205-2013/14 DOCUMENT NO. 371-2013/14

C. Second Reading and Approval of Textbook Adoption Recommendation for Grades 9-12

Superintendent González recommended approval of this item.

Acting President Rodriguez opened the item for public comment. Seeing no one come forward, Acting President Rodriguez brought the item back to the Board for questions and comments.

It was moved by Trustee Seibert, seconded by Trustee Garibay, and carried by majority to approve the Textbook Adoption Recommendation for Grades 9-12

Ayes: Trustees Cogdill, Garibay, Seibert, Velarde-Garcia, Acting Clerk

Arredondo, and Acting President Rodriguez

Noes: None

Absent: Trustee Salvador

Abstained: None

MOTION NO. 206-2013/14 DOCUMENT NO. 372-2013/14

D. Second Reading and Approval of revised Board Policy 6145.2 – Athletic Competition

Superintendent González recommended approval of this item.

Acting President Rodriguez opened the item for public comment. Seeing no one come forward, Acting President Rodriguez brought the item back to the Board for questions and comments.

It was moved by Trustee Velarde-Garcia, seconded by Trustee Arredondo, and carried by majority to approve the revised Board Policy 6145.2 – Athletic Competition

Ayes: Trustees Cogdill, Garibay, Seibert, Velarde-Garcia, Acting Clerk

Arredondo, and Acting President Rodriguez

Noes: None

Absent: Trustee Salvador

Abstained: None

MOTION NO. 207-2013/14 DOCUMENT NO. 373-2013/14

E. Second Reading and Approval of Revised Board Policy for Administrative & Support Services

Superintendent González recommended approval of this item.

Acting President Rodriguez opened the item for public comment. Seeing no one come forward, Acting President Rodriguez brought the item back to the Board for questions and comments.

It was moved by Trustee Velarde-Garcia, seconded by Trustee Seibert, and carried by majority to approve the Revised Board Policy for Administrative & Support Services

Ayes: Trustees Cogdill, Garibay, Seibert, Velarde-Garcia, Acting Clerk

Arredondo, and Acting President Rodriguez

Noes: None

Absent: Trustee Salvador

Abstained: None

MOTION NO. 208-2013/14 DOCUMENT NO. 374-2013/14

F. Second Reading and Approval of Revised Board Policies, Administrative Regulations, and Exhibits for Educational Services Department

Superintendent González recommended approval of this item.

Acting President Rodriguez opened the item for public comment. Seeing no one come forward, Acting President Rodriguez brought the item back to the Board for questions and comments.

It was moved by Trustee Velarde-Garcia, seconded by Trustee Seibert, and carried by majority to approve the Revised Board Policies, Administrative Regulations, and Exhibits for Educational Services Department

Ayes: Trustees Cogdill, Garibay, Seibert, Velarde-Garcia, Acting Clerk

Arredondo, and Acting President Rodriguez

Noes: None

Absent: Trustee Salvador

Abstained: None

MOTION NO. 209-2013/14 DOCUMENT NO. 375-2013/14

G. Second Reading and Approval of Revised Board Policies, Administrative Regulations, and Exhibits for Educational Services Department

Superintendent González recommended approval of this item.

Trustee Cogdill asked questions regarding BP5131.61 in regards to administering random drug testing to only athletes. Trustee asked questions regarding BP 5141.21 in regards to Administering Medication and Monitoring Health Conditions.

Board Policy 5131.61 was extensively discussed. District Athletic Director, Marty Bitter, and Dr. Michael Mueller, Director of Educational Services answered questions from the Board.

Acting President Rodriguez opened the item for public comment.

Brett Moglia, North Fork, addressed administering drug testing for extra curricular activities.

Seeing no others come forward, Acting President Rodriguez brought the item back to the Board for questions and comments.

It was moved by Trustee Seibert, seconded by Trustee Velarde-Garcia, and carried by majority to Table the Revised Board Policies, Administrative Regulations, and Exhibits for Educational Services Department.

Ayes: Trustees Cogdill, Garibay, Seibert, Velarde-Garcia, Acting Clerk

Arredondo, and Acting President Rodriguez

Noes: None

Absent: Trustee Salvador

Abstained: None

TABLED

MOTION NO. 210-2013/14

H. Second Reading and Approval of Revised Board Policies, Administrative Regulations, and Exhibits for Educational Services Department

Superintendent González requested approval of this item.

Acting President Rodriguez opened the item for public comment.

Chuck Genseal, Madera, addressed BP 6176 regarding Weekend/Saturday Classes.

Seeing no others come forward, Acting President Rodriguez brought the item back to the Board for questions and comments.

Trustees Seibert and Trustee Velarde-Garcia requested a Board Workshop on resources available for gifted children.

It was moved by Trustee Velarde-Garcia, seconded by Trustee Cogdill, and carried by majority to approve the Revised Board Policies, Administrative Regulations, and Exhibits for Educational Services Department

Ayes: Trustees Cogdill, Garibay, Seibert, Velarde-Garcia, Acting Clerk

Arredondo, and Acting President Rodriguez

Noes: None

Absent: Trustee Salvador

Abstained: None

MOTION NO. 211-2013/14 DOCUMENT NO. 376-2013/14

9. New Business

A. Adoption of Resolution No. 60-2013/2014 regarding Classified Layoff/Reduction

Superintendent González recommended approval of this item.

Acting President Rodriguez opened the item for public comment.

Chuck Genseal, Madera, addressed the elimination of these positions.

Seeing no others come forward, Acting President Rodriguez brought the item back to the Board for questions and comments. Superintendent González answered questions from the Board.

It was moved by Trustee Seibert, seconded by Trustee Garibay, and carried by majority to approve Resolution No. 60-2013/2014 regarding Classified Layoff/Reduction

Ayes: Trustees Garibay, Seibert, Velarde-Garcia, Acting Clerk Arredondo, and

Acting President Rodriguez

Noes: Trustee Cogdill Absent: Trustee Salvador

Abstained: None

MOTION NO. 212-2013/14 RESOLUTION NO. 60-2013/14

B. Adoption of Resolution No. 61-2013/14 authorizing placement of a General Obligation Bond on the November 4, 2014 Ballot

Superintendent González recommended approval of this item.

Acting President Rodriguez opened the item for public comment.

Chuck Genseal, Madera, addressed his opinion on this item. Al Galvez, Madera, addressed information not included in the Resolution.

Seeing no others come forward, Acting President Rodriguez brought the item back to the Board for questions and comments.

Superintendent González introduced Rex Despain with Isom Advisors. Mr. Despain answered questions from the Board. Mr. Despain explained that the Board has until August 8, 2014 to adopt the Resolution.

Trustee Seibert requested a Board Workshop to provide the Board with more information on how to spend money received from the Bond. There was an extensive discussion among Board members.

It was moved by Trustee Arredondo, seconded by Trustee Seibert, and carried by majority to table Resolution No. 61-2013/14 authorizing placement of a General Obligation Bond on the November 4, 2014 Ballot.

Ayes: Trustees Cogdill, Garibay, Seibert, Velarde-Garcia, Acting Clerk Arredondo

Noes: Acting President Rodriguez

Absent: Trustee Salvador

Abstained: None

A Board Workshop will be scheduled for July 7, 2014 at 6:00 p.m. to discuss this item.

TABLED MOTION NO. 213-2013/14

C. Approval of Declaration of Need for Fully Qualified Educators

Superintendent González recommended approval of this item.

Acting President Rodriguez opened the item for public comment.

Amanda Wade, Madera, addressed teachers that received waivers.

Seeing no others come forward, Acting President Rodriguez brought the item back to the Board for questions and comments.

It was moved by Trustee Velarde-Garcia, seconded by Trustee Seibert, and carried by majority to approve the Declaration of Need for Fully Qualified Educators

Ayes: Trustees Cogdill, Garibay, Seibert, Velarde-Garcia, Acting Clerk

Arredondo, and Acting President Rodriguez

Noes: None

Absent: Trustee Salvador

Abstained: None

MOTION NO. 214-2013/14 DOCUMENT NO. 377-2013/14

D. Approval of Middle School Aquatic Sports beginning the 2014-15 school year

Superintendent González recommended approval of this item.

Acting President Rodriguez opened the item for public comment.

Amanda Wade, Madera, addressed her support for this program.

Seeing no others come forward, Acting President Rodriguez brought the item back to the Board for questions and comments. District Athletic Director, Marty Bitter answered questions from the Board.

The Board requested information on transportation of students from country schools to the pools at MHS or MSHS.

It was moved by Trustee Velarde-Garcia, seconded by Trustee Arredondo, and carried by majority to approve the Middle School Aquatic Sports beginning the 2014-15 school year

Ayes: Trustees Cogdill, Garibay, Seibert, Velarde-Garcia, Acting Clerk

Arredondo, and Acting President Rodriguez

Noes: None

Absent: Trustee Salvador

Abstained: None

MOTION NO. 215-2013/14 DOCUMENT NO. 378-2013/14

E. Approval of revised Board Policy and Administrative Regulation 1312.3 – Uniform Complaint Procedures

Superintendent González recommended approval of this item.

Acting President Rodriguez opened the item for public comment. Seeing no one come forward, Acting President Rodriguez brought the item back to the Board for questions and comments.

It was moved by Trustee Velarde-Garcia, seconded by Trustee Arredondo, and carried by majority to approve the revised Board Policy and Administrative Regulation 1312.3 – Uniform Complaint Procedures

Ayes: Trustees Cogdill, Garibay, Seibert, Velarde-Garcia, Acting Clerk

Arredondo, and Acting President Rodriguez

Noes: None

Absent: Trustee Salvador

Abstained: None

MOTION NO. 216-2013/14 DOCUMENT NO. 379-2013/14

F. First Reading of New Course Proposals for Grades 9-12: Culinary Arts I, Culinary Arts II, and Advanced Culinary Arts

Superintendent González informed this item would be brought back for a second reading and Board approval at a future Board meeting. These courses would replace the old courses currently in place.

Acting President Rodriguez opened the item for public comment. Seeing no one come forward, Acting President Rodriguez brought the item back to the Board for questions and comments.

G. First Reading of New Course Proposal for Grade 8: Family Health and Wellness

Superintendent González informed this item would be brought back for a second reading and Board approval at a future Board meeting.

Acting President Rodriguez opened the item for public comment. Seeing no one come forward, Acting President Rodriguez brought the item back to the Board for questions and comments.

H. Approval of Commercial Warrant Listing

Trustee Garibay requested to be recused from voting on this item as he has clients listed in the Commercial Warrant listing.

Superintendent González requested approval of the Commercial Warrant list.

Acting President Rodriguez opened the item for public comment.

Chuck Genseal, Madera, addressed that Office Depot was not listed in the Commercial Warrant list.

Seeing no others come forward, Acting President Rodriguez brought the item back to the Board for questions and comments.

It was moved by Trustee Velarde-Garcia, seconded by Trustee Seibert, and carried by majority to approve the Commercial Warrant Listing.

Ayes: Trustees Cogdill, Seibert, Velarde-Garcia, Acting Clerk Arredondo, and

Acting President Rodriguez

Noes: None

Absent: Trustee Salvador

Abstained: None

Recused: Trustee Garibay

MOTION NO. 217-2013/14 DOCUMENT NO. 380-2013/14

10. <u>Information and Reports</u>

A. Educational Services

• End of the Year Expulsion/Discipline Report

Director of Student Services, Dr. Michael Mueller, gave a presentation titled "Expulsions." Dr. Mueller answered questions from the Board.

Trustee Cogdill requested a similar report on suspensions.

B. Superintendent's Time

Master Board Calendar 2014-15 Superintendent González presented the first version of the Master Board Calendar. Items and workshops may be added at the request from the Board or as needed.

11. Announcements

None.

12. <u>Miscellaneous</u>

A. Board Member Committee and Information Reports None.

13. Advanced Planning

Acting President Rodriguez made the following announcement:

Next Regular Board Meeting

Tuesday, July 22nd, 2014 at 7:00 p.m.

Madera Unified School District Boardroom - 1902 Howard Road, Madera, CA 93637

14. Suggested Future Agenda Items

Trustee Garibay requested a report on Developer Fees activity.

Trustee Cogdill requested information on a Board Policy that deals with the Board engaging with the public during a Board meeting.

Trustee Cogdill requested a report on transportation cost to transport 7-8 students from country schools to MHS or MSHS pools to participate in the aquatic programs for middle schools.

Trustee Arredondo requested a Board Workshop on Common Core and CTE.

Trustee Cogdill requested a Board Workshop with Personnel Commission and staff to review the roles and responsibilities.

15. Adjournment - Motion No. 218-2013/14

Acting President Rodriguez adjourned the Public Session at 11:06 p.m.

Gladys Wilson, Senior Administrative Assistant to the Superintendent and Board of Trustees Dated: June 26, 2014

MINUTES OF JUNE 26, 2014

MOTIONS NO. 193-2013/14 through NO. 203-2013/14 and MOTION NO. 217-2013/14 DOCUMENTS NO.346 -2013/14 through NO. 369-2013/14 and DOCUMENT NO. 380-2013/14 RESOLUTION NO. 62-2013/14 through NO. 64-2013/14

Recapitulation of Business Transactions and Warrants – Exhibit A Staff Changes and Coaches – CONSENT AGENDA

BUSINESS TRANSACTIONS	
APPROVAL OF COMMERCIAL WARRANTS	
BOARD DATE: June 26, 2014	
Warrants 06/04/14 through 06/11/14	
FUND	AMOUNT
01 GENERAL FUND	\$757,447.08
11 ADULT EDUCATION	\$2,881.27
12 CHILD DEVELOPMENT	\$8,799.54
13 CAFETERIA	\$724,023.04
14 DEFERRED MAINTENANCE	\$0.00
15 PUPIL TRANS EQUIP	\$0.00
17 STONE SCHLRSHP TRUST	\$0.00
21 BUILDING FUND-BOND PROCEEDS 2003	\$0.00
25 DEVELOPERS' FEES	\$5,070.00
26 PRISON MITIGATION FEES	\$0.00
30 STATE SCHOOL BLDG	\$0.00
31 REFURBISHMENT	\$0.00
32 ROOF REPLACEMENT	\$0.00
35 COUNTY SCHOOL FACILITIES FUND	\$0.00
40 SPECIAL RESERVE	\$0.00
41 BUILDING FUND	\$0.00
42 AG FARM BUILDING FUND	\$0.00
43 C.O.P. SPEC. RESERVE	\$0.00
49 SPEC RESERVE/REDEV AGENCY	\$0.00
53 STATE SCH LOAN REPAY	\$0.00
54 LEASE/PUR OVERRIDE	\$0.00
56 C.O.P. DEBT SERVICE	\$0.00
67 INSURANCE RESERVE	\$0.00
73 MUSD TRUST FUND	\$3,000.00
74 ATHLETIC FUND	\$0.00
TOTAL ALL FUNDS	\$1,501,220.93
101712712101120	7 1,00 1,22010
	PAYROLL
NO PAYROLL	(INCL'S PD BENEFITS)
01 GENERAL	\$0.00
11 ADULT EDUCATION	\$0.00
12 CHILD DEVELOPMENT	\$0.00
13 CAFETERIA	\$0.00
25 DEVELOPER FEES	\$0.00
35 SCHOOL FACILITIES FUND	\$0.00
74 ATHLETIC FUND	\$0.00
PAYROLL TOTAL ALL FUNDS	\$0.00
TATROLL TOTAL ALL TONDO	40.00
BY: SERROS, MELANIE, ACCOUNTS PAYABLE	
6/11/2014	
BY: JANET PAVLOVICH, POSITION CONTROL	
6/11/2014	

Items listed under the Consent Agenda are considered to be routine and are acted on by the Board of Trustees in one motion. There is no discussion of these items prior to the Board, staff, or the public request for specific items to be discussed and/or removed from the Consent Agenda. Each item on the Consent Agenda approved by the Board of Trustees shall be deemed to have been considered in full and adopted as recommended.

EXHIBIT B - CONSENT AGENDA CERTIFICATED HUMAN RESOURCES ITEMS MOTION NO. 193-2013/14 DOCUMENT NO. 361-2013/14

<u>Name</u> 1.	<u>Assignment</u>	Site	Effective <u>Date(s)</u>	Justification	
CERTIFICATED SEPARATIONS					
Name	Assignment	Site	Effective Date(s)	Justification	
1. Michael McGuire	Teacher	Thomas Jefferson	06/07/2014	Retirement (38 yrs)	
2. Oscar Puente	Teacher	MSHS	07/07/2014	Resignation	
3. Jaime Soria	Teacher	Madison	06/07/2014	Resignation	
4. Autumn Davis	Teacher	Pershing	06/28/2014	Resignation	
5. Sandra Flores	Counselor	MLK	12/20/2014	Retirement (30 yrs)	
6. Casey P. Dorough	Teacher	MSHS	06/13/2014	Resignation	
7. Robert Chavez	Chief Academic Officer	District	06/30/2014	Resignation	

CERTIFICATED NEW POSITION

			Effective	
<u>Name</u>	<u>Assignment</u>	<u>Site</u>	Date(s)	Justification
1.				

CERTIFICATED EMPLOYMENT

			Effective	
<u>Name</u>	<u>Assignment</u>	<u>Site</u>	Date(s)	Justification
1. Sheryl Sisil	Director of College & Career Readiness	District	2014/2015	New
2. Alfredo Ponce	Vice Principal (Elementary)	TBD	2014/2015	Replacement
3. Lisa Chaney	School Nurse	District	2014/2015	Replacement
4. Cindy Henard	Educational Technology Coach	District	2014/2014	New

Effective

EXHIBIT B - CLASSIFIED HUMAN RESOURCES ITEMS MOTION NO. 193-2013/14 DOCUMENT NO. 361-2013/14

CLASSIFIED LEAVES OF ABSENCE

Name Assignment Site Date(s) Justification

1.

CLASSIFIED SEPARATIONS

	- <u> </u>		Effective	
<u>Name</u>	<u>Assignment</u>	<u>Site</u>	Date(s)	Justification
 Ted Newton 	Director of Transportation	Transportation	06/30/2014	Resignation
Brett Moglia	Supervisor – School Safety Officer	District	06/30/2014	Resignation
3. Lucelinda E. Dinis	Child Nutrition Asst. I	Child Nutrition	06/06/14	Resignation

CLASSIFIED NEW POSITION

			Effective		
<u>Name</u>	Assignment	<u>Site</u>	Date(s)	Hours	Justification
1					

CLASSIFIED EMPLOYMENT

	 -		Effective		
<u>Name</u>	<u>Assignment</u>	<u>Site</u>	Date(s)	Hours	Justification
1. Desiree Ortega	Family Liason	$\overline{ML}K$	2014/2015	8.0	New
Jesus Camacho	Grounds Person I	M & O	2014/2015	8.0	Replacement
Jander Duque	Family Liason	MHS	2014/2015	8.0	Rehire from 39 mo.
4. TBA	Head Custodian I	M & O	2014/2015	8.0	New
Veronica Denney	Transportation Dispatcher	Transportation	2013/2014	8.0	Replacement

EXHIBIT B - HUMAN RESOURCES ITEMS - COACHES MOTION NO. 193-2013/14 DOCUMENT NO. 361-2013/14

Last Name	Last Name First Name		Position	Year
Fierro	Sky	Desmond	Track	2013/2014
Cantu	Victoria	Berenda	Soccer	2013/2014

Summer Recreation 2014-2015

Last Name	First Name	Site	Sport	Year
Durbin	Randy	MSHS	Program Manager	2014/2015
Sherrod	Nancy	MSHS	Water Safety Instructor	2014/2015
Cavallero	Daniel	MSHS	Water Safety Instructor	2014/2015
Cavallero	Mathew	MSHS	Water Safety Instructor	2014/2015
Cavallero	Mark	MSHS	Water Safety Instructor	2014/2015
Salinas	Moses	MSHS	Water Safety Instructor	2014/2015
Milan	Alison	MSHS	Lifeguard	2014/2015



AGENDA ITEM MADERA UNIFIED SCHOOL DISTRICT

Date: July 22, 2014

Subject: Request adoption of Resolution #3-2014/2015 to authorize Victor

Villar to sign the California Department of Education 2014-15 Child Development Contract on behalf of the Madera Unified School District.

Responsible Staff: Victor Villar, Associate Superintendent of Educational Services

Elizabeth Runyon, Chief Academic Officer

Agenda Placement: Consent

Background/ rationale:

• This Resolution must be adopted in order to certify the approval of the Governing Board to enter into this transaction with the California Department of Education for the purpose of providing child care and development services and to authorize Victor Villar to sign contract documents.

Financial impact:

None

Superintendent's recommendation:

• The Superintendent recommends the Board adopt Resolution #3-2014/2015.

Supporting documents attached:

Resolution

RESOLUTION

This resolution must be adopted in order to certify the approval of the Governing Board to enter into this transaction with the California Department of Education for the purpose of providing child care and development services and to authorize the designated personnel to sign contract documents for Fiscal Year 2014–15.

		RESOLUTION		
BE IT RESOLVED that th	e Governir	ng Board of		
authorizes entering into loc that the person/s who is/a Governing Board.			red to sign the transaction for	and the
<u>NAME</u>		<u>TITLE</u>	<u>SIGNATURE</u>	
PASSED AND ADOPTED	THIS	day of	2014, by the	
Governing Board of				_
of	Coun	ty, California.		
I,	, (Clerk of the Governir	ng Board of	
		, of	, County,	
		r	rect copy of a resolution adop meeting thereof held at a regu e office of said Board.	
(Clerk's signate	ure)		(Date)	



AGENDA ITEM MADERA UNIFIED SCHOOL DISTRICT

Date: July 22, 2014

Subject: Adoption of Resolution No.04-2014/2015: May 31, 2014

Budget and Expense Transfer Reports

Responsible Staff: Teri Bradshaw, Director of Fiscal Services

Agenda Placement: Consent

Background/ rationale:

During the month it became necessary to make budget and expense transfers in the normal operation of the District. The Budget and Expense Transfer reports aid the Board in making the necessary financial decisions to meet the goals of the District.

The budgetary transfers include updated information received regarding income and expense projections. All budgetary transfers are within budgeted amounts and fall within the parameters established by the Board.

Expense and loan transfers between funds represent the actual cash transfer activity between funds for supplies and services and temporary loans necessary for cash flow purposes.

Financial impact:

The budgetary transfer resolution represents a projected increase in income for all funds of \$314,617 and a projected increase in expense for all funds of \$747,611.

The expense and loan transfer resolution represents \$304,247.71 in expense transfers and -0- loan transfers between funds. The transfer includes \$274,120.95 Cash Transfer from Fund 01 to Fund 13 to correct Audit Findings for Fiscal Year 2012-13.

Superintendent's recommendation:

Superintendent recommends adoption of this resolution.

Supporting documents attached:

Budgetary Transfers, Resolution No.04-2014/2015 Income and Expense Budgetary Transfers, by Object, as of May 31, 2014 Interfund Expense and Loan Transfers, Resolution No.04-2014/2015 Cash Transfer Activity May 1, 2014 to May 31, 2014

MADERA UNIFIED SCHOOL DISTRICT Madera, California BUDGETARY TRANSFERS RESOLUTION #04-2014/2015

NOW, THEREFORE, BE IT RESOLVED that due to changes in priorities by various schools and departments (Support Services) the following Inter-budgetary and undistributed Reserve transfers from 5/1/14 to 5/31/14 are submitted for your approval:

(Worksheet 01)	07/01/13 Adjusted Beginning	Previously Approved	Budget Adjusted for Revisions	May 31 Proposed Bud	get Revisions	Audit Adj	Projected Fund Balance Given all	*Non-		Breakdown of Proje ne 30, 2014 Fund B Committed		***Unassigned
FUND	Balance	Revisions	Apprvd to Date	INCOME	EXPENSE	Restatements	Revisions	Spendable				(includes 3% REU)
01 General	40,058,679	(975,744)	39,082,935	124,955	380,767	\$ (274,121)	38,553,002	882,364		-	6,270,048	31,400,590
11 Adult Education	612,749	(28,464)	584,285	12,401	12,401	.3	584,285	2,000	•	582,285	-x	=
12 Child Development	74,826	(74,826)	0	79	79		0		-			
13 Child Nutrition	5,785,240	(299,470)	5,485,770	-	-	274,121	5,759,891	246,575	5,458,431	-	54,886	-
14 Deferred Maintenance	390,850	(390,042)	808	-	-		808	-	-	808	# 70	-
21 Building Fund - Bond Proceeds	13,733,907	(10,631,194)	3,102,713		177,182	•	2,925,531	-	2,925,531		. i	
25 Developer Fees	4,738,163	270,389	5,008,552	-	-		5,008,552	-	5,008,552	-	= 0	
27 Redevelopment Agency	301,111		301,111	-	_		301,111	-	301,111		= 0	-
35 County School Facilities	3,842,599	(2,973,144)	869,455	177,182	177,182		869,455		869,455		-	
40 Special Reserve - Capital Outlay	733,145	2,535,116	3,268,261	=	-		3,268,261		3,268,261	*	-	
41 Special Reserve - Building	275,114	-	275,114				275,114	-	275,114	-	-	-
56 Debt Service Fund	612,038		612,038	-			612,038). -	612,038	-		
73 Foundation Trust - Scholarship	68,148	(29,098)	39,050	-	-		39,050	g₩	39,050		-	
75 Foundation Trust - Memorial Schlrshp	2,336	:=	2,336	-	ne ne		2,336	· ·	2,336			-
TOTAL ALL FUNDS	71,228,907	(12,596,477)	58,632,430	314,617	747,611		58,199,436	\$ 1,130,938	\$ 18,759,880	\$ 583,094	6,324,934	\$ 31,400,590

^{*}Stores, Revolving Cash, Prepaid Expenses

PASSED AND ADOPTED by the Governing Board of the Madera Unified School District this 22nd day of July, 2014 by the following votes:

MADERA UNIFIED SCHOOL DISTRICT BOARD OF EDUCATION	
AYES:	ABSENT:
NOES:	ABSTAINED:
ATTEST: Edward C. González, Superintendent	

^{**}G.A.S.B. 16 Vacation Accrual & Other Board-Approved

MAY INCOME & EXPENSE BUDGETARY TRANSFERS PERIOD ENDING 05/31/14

INCOME BUDGETARY TRANSFERS

				Total							
Jrnl.	Description	Unrestr.	Restr.	Fund 01	Fund 11	Fund 12	Fund 13	Fund 14	Fund 21	Fund 25	Fund 27
8010-8099	Revenue Limit Sources	(*)	-	-							-
8100-8299	Federal Revenues	=	86,714	86,714			#1				
8300-8599	Other State Revenues	4,511	1,800	6,311		(958)					
8600-8799	Other Local Revenues	16,499	15,431	31,930	12,401	1,037	-				
8910-8929	Interfund Transfers In	÷	*	-							
8930-8979	Other Sources	-	-	-							
8980-8999	Contributions	(160,000)	160,000								
	_										
MAY Total		(138,990)	263,945	124,955	12,401	79	5		250	.	5
	YEAR-TO-DATE TOTALS	19,003,001	166,063	19,169,064	157,136	470,261	6,600	製	4,438,556	1,000,000	

EXPENSE BUDGETARY TRANSFERS

Jrnl.	Description	Unrestr.	Restr.	Total Fund 01	Fund 11	Fund 12	Fund 13	Fund 14	Fund 21	Fund 25	Fund 27
1000-1999	Certificated Salaries	(51,621)	26,445	(25,176)	6,288	(2,917)					
2000-2999	Classified Salaries	304,713	59,665	364,378	1,332	4,475	(3,737)				
3000-3999	Employee Benefits	(305,704)	15,400	(290,304)	944	(1,558)	3,737				
4000-4999	Books and Supplies	(23,406)	(102,931)	(126,337)	2,225	(8,279)	-	(23)			
5000-5999	Services, Other Operating Expenses	188,397	112,516	300,913	-	8,358	-	8,410			
6000-6999	Capital Outlay	9,216	148,634	157,850	1,055	=	≘.	(8,387)		*	
7100-7299	Other Outgo	-	-		10=	-					
7300-7399	Direct Support/Indirec Costs	(4,773)	4,216	(557)	557	=					
7431-7439	Uses (Debt Service Payments)	-									
7610-7629	Interfund Transfers Out								177,182		
		.=	-								
MAY Total	_	116,822	263,945	380,767	12,401	79		-	177,182	-	-
	YEAR-TO-DATE TOTALS	19,092,359	1,308,261	20,400,620	185,600	545,087	306,070	390,042	15,246,932	729,611	-

MAY INCOME & EXPENSE BUDGETARY TRANSFERS PERIOD ENDING 05/31/14

INCOME BUDGETARY TRANSFERS

Jrnl.	Description	Unrestr.	Restr.	Fund 35	Fund 40	Fund 41	Fund 56	Fund 73	Fund 75	Total
8010-8099	Revenue Limit Sources	-	-							
8100-8299	Federal Revenues		86,714							86,714
8300-8599	Other State Revenues	4,511	1,800							5,353
8600-8799	Other Local Revenues	16,499	15,431							45,368
8910-8929	Interfund Transfers In	-	-	177,182						177,182
8930-8979	Other Sources		-							
8980-8999	Contributions	(160,000)	160,000							-
										-
MAY Total		(138,990)	263,945	177,182		-	-	-	-	314,617
	YEAR-TO-DATE TOTALS	19,003,001	166,063	15,272,008	4,079,959	-	-	-	-	44,593,584

EXPENSE BUDGETARY TRANSFERS

Jrnl.	Description	Unrestr.	Restr.	Fund 35	Fund 40	Fund 41	Fund 56	Fund 73	Fund 75	Total
1000-1999	Certificated Salaries	(51,621)	26,445							(21,805)
2000-2999	Classified Salaries	304,713	59,665							366,448
3000-3999	Employee Benefits	(305,704)	15,400							(287,181)
4000-4999	Books and Supplies	(23,406)	(102,931)							(132,414)
5000-5999	Services, Other Operating Expenses	188,397	112,516	1,500	3,000					322,181
6000-6999	Capital Outlay	9,216	148,634	175,682	(3,000)					323,200
7100-7299	Other Outgo	-	-							-
7300-7399	Direct Support/Indirec Costs	(4,773)	4,216							-
7431-7439	Uses (Debt Service Payments)									-
7610-7629	Interfund Transfers Out									177,182
	_	-	-							-
MAY Total	_	116,822	263,945	177,182	-	-		-	-	747,611
	YEAR-TO-DATE TOTALS	19,092,359	1,308,261	18,245,152	1,544,843	•	-	29,098		57,623,055

MADERA UNIFIED SCHOOL DISTRICT Expense and Loan Transfers Between Funds Resolution #04-2014/15

NOW, THEREFORE, BE IT RESOLVED that due to changes in priorities by various schools and departments, the following expense transfers and loans made between funds from 5/01/14 to 5/31/14 are submitted for approval:

Fund Totals	Debit	Credit	Difference
01 - General Fund	\$ 21,078.96	\$ 274,581.58	\$ (253,502.62)
11 - Adult Education	3,590.82	574.48	3,016.34
12 - Child Development		1,060.92	(1,060.92)
13 - Cafeteria	275,337.93	10,135.73	265,202.20
21 - Building Fund - Bond Proceeds		4,240.00	(4,240.00)
27 - Redevelopment Agency		13,655.00	(13,655.00)
35 - County School Facilities Fund	4,240.00		4,240.00
Grand Total	\$ 304,247.71	\$ 304,247.71	\$ (0.00)

PASSED AND ADOPTED by the governing board of the Madera Unified School District this 22nd day of July, 2014 by the following votes:

BOARD OF TRUSTEES

AYES:

NOES:

ABSENT:

ABSTAINED:

ATTEST:

Edward C. González, Superintendent

MADERA UNIFIED SCHOOL DISTRICT

Madera Unified School District

July 7, 2014 2:49 pm

Cash Transfer Activity 05/01/2014 to 05/31/2014

Journal se to wr

Page 1 of 3

Journal No.	Description	Date	Debit	Credit
SE237	Stock Expenditure 01 - General Fund 12 - Child Development	05/05/2014	15.17	15.17
SE253	Stock Expenditure 01 - General Fund 11 - Adult Education	05/28/2014	381.73	381.73
TF75	Interfund Transfer fr Fund 21 to Fund 35 21 - Building Fund - Bond Proceeds 35 - County School Facilities Fund	05/23/2014	4,240.00	4,240.00
TF78	Child Nutrition - April 2014 - Fuel & Maint. 01 - General Fund 13 - Cafeteria	05/08/2014	3,453.56	3,453.56
TF79	Transfer Rosalind Cox Expenses from DE 580 to DE 510 01 - General Fund 25 - Capital Fac/Developer Fees	05/30/2014	13,655.00	13,655.00
TF80	Interfund Transfers 01 - General Fund 12 - Child Development	05/14/2014	94.00	94.00
TF81	Manual Cash Transfer (Interfund) Journal Entry 01 - General Fund 12 - Child Development 13 - Cafeteria	05/21/2014	72.50	30.00 42.50
TF82	Adjustment to correct Audit Findings - Fund 13 to Fund 01 01 - General Fund 13 - Cafeteria	05/23/2014	274,120.95	274,120.95
TF83	CN Accts Receivables - May, 2014 01 - General Fund 12 - Child Development 13 - Cafeteria	05/30/2014	1,216.98	369.73 847.25
TF84	Correct Fund 13 A/R Transfer W/O expense to Fund 11 01 - General Fund 11 - Adult Education 13 - Cafeteria	05/30/2014	3,590.82	90.90 3,499.92
WO136	Work Order Expense 01 - General Fund 13 - Cafeteria	05/05/2014	405.00	405.00
WO138	Work Order Expense 01 - General Fund 11 - Adult Education 13 - Cafeteria	05/07/2014	937.00	77.00 860.00

Madera Unified School District

Page 2 of 3

July 7, 2014 2:49 pm

Cash Transfer Activity 05/01/2014 to 05/31/2014

Journal se to wr

Journal No. Description Date Debit Credit WO139 Work Order Expense 05/08/2014 01 - General Fund 37.00 13 - Cafeteria 37.00 Work Order Expense WO140 05/09/2014 01 - General Fund 152.75 11 - Adult Education 115.75 13 - Cafeteria 37.00 WO141 Work Order Expense 05/12/2014 01 - General Fund 204.75 13 - Cafeteria 204.75 Manual Work Order Expense Journal Entry WO142 05/13/2014 01 - General Fund 277.00 13 - Cafeteria 277.00 WO143 Work Order Expense 05/14/2014 01 - General Fund 37.00 13 - Cafeteria 37.00 WO145 Work Order Expense 05/16/2014 01 - General Fund 72.00 13 - Cafeteria 72.00 WO149 Work Order Expense 05/22/2014 01 - General Fund 74.50 74.50 12 - Child Development WO151 Work Order Expense 05/27/2014 01 - General Fund 1,096.00 13 - Cafeteria 1,096.00 Work Order Expense WO152 05/29/2014 01 - General Fund 114.00 13 - Cafeteria 114.00



AGENDA ITEM MADERA UNIFIED SCHOOL DISTRICT

Date: July 22, 2014

Subject: Request Approval of 2013-2014 Child Development Contract CSPP-

4258 between Madera Unified School District and California

Department of Education.

Responsible Staff: Victor Villar, Associate Superintendent of Educational Services

Elizabeth Runyon, Chief Academic Officer

Agenda Placement: Consent

Background/ rationale:

• Approval of this contract with California Department of Education will provide funding for Madera Unified School District Preschool Programs.

Financial impact:

• Reimbursement to Madera Unified School District is at a rate not to exceed \$ 33.91 per child. Maximum Reimbursable Amount (MRA) is \$1,809,712.

Superintendent's recommendation:

• The Superintendent recommends the Board approve the 2014-15 Child Development Contract CSPP-4258 with the California Department of Education

Supporting documents attached:

- 2014-15 Child Development Contract
- CCC-307 Contractor Certification Clauses.



CALIFORNIA DEPARTMENT OF EDUCATION

1430 N Street

Sacramento, CA 95814-5901

F.Y. 14 - 15

DATE: July 01, 2014

CONTRACT NUMBER: CSPP-4258

PROGRAM TYPE: CALIFORNIA STATE

PRESCHOOL PROGRAM

PROJECT NUMBER: 20-6524-00-4

LOCAL AGREEMENT FOR CHILD DEVELOPMENT SERVICES

CONTRACTOR'S NAME: MADERA UNIFIED SCHOOL DISTRICT

By signing this contract and returning it to the State, the contractor is agreeing to provide services in accordance with the FUNDING TERMS AND CONDITIONS (FT&C), the GENERAL TERMS AND CONDITIONS (GTC-610) (both available online at http://www.cde.ca.gov/fg/aa/cd/) and the CURRENT APPLICATION which by this reference are incorporated into this contract. The contractor's signature certifies compliance with the Funding Terms and Conditions, the Current Application and the General Terms and Conditions.

Funding of this contract is contingent upon appropriation and availability of sufficient funds. This contract may be terminated immediately by the State if funds are not appropriated or available in amounts sufficient to fund the State's obligations under this contract.

The period of performance for this contract is July 01, 2014 through June 30, 2015. For satisfactory performance of the required services, the contractor shall be reimbursed in accordance with the Determination of Reimbursable Amount Section of the FT&C, at a rate not to exceed \$33.91 per child per day of full-time enrollment and a Maximum Reimbursable Amount (MRA) of \$1,809,712.00.

SERVICE REQUIREMENTS

Minimum Child Days of Enrollment (CDE) Requirement 53,368.0
Minimum Days of Operation (MDO) Requirement 180

Any provision of this contract found to be in violation of Federal and State statute or regulation shall be invalid, but such a finding shall not affect the remaining provisions of this contract.

STATE (OF CALIFORNIA			CONT	RACTOR
BY (AUTHORIZED SIGNATURE)			BY (AUTHORIZED S	IGNATURE)	
PRINTED NAME OF PERSON SIGNING Sueshil Chandra, Manag	ger		PRINTED NAME AND	O TITLE OF PERSON S	IGNING
Contracts, Purchasing a	nd Conference Services		ADDRESS		
AMOUNT ENCUMBERED BY THIS DOCUMENT \$ 1,809,712 PRIOR AMOUNT ENCUMBERED FOR	PROGRAM/CATEGORY (CODE AND TITLE) Child Development Programs (OPTIONAL USE) 0656 23038-6524		FUND TITLE General		Department of General Services use only
THIS CONTRACT \$ 0 TOTAL AMOUNT ENCUMBERED TO	ITEM 30.10.010. 6110-196-0001	CHAPTER B/A	STATUTE 2014	FISCAL YEAR 2014-2015	
DATE \$ 1,809,712		es-6105	Rev-8590		
purpose of the expenditure stated above.	Wedge that budgeted funds are available for the pe	eriod and	T.B.A. NO.	B.R. NO.	
SIGNATURE OF ACCOUNTING OFFICEI	₹		44 _{DATE}		



CALIFORNIA DEPARTMENT OF EDUCATION

1430 N Street

Sacramento, CA 95814-5901

F.Y. 14 - 15

DATE: July 01, 2014

CONTRACT NUMBER: CSPP-4258

PROGRAM TYPE: CALIFORNIA STATE

PRESCHOOL PROGRAM

PROJECT NUMBER: 20-6524-00-4

LOCAL AGREEMENT FOR CHILD DEVELOPMENT SERVICES

CONTRACTOR'S NAME: MADERA UNIFIED SCHOOL DISTRICT

By signing this contract and returning it to the State, the contractor is agreeing to provide services in accordance with the FUNDING TERMS AND CONDITIONS (FT&C), the GENERAL TERMS AND CONDITIONS (GTC-610) (both available online at http://www.cde.ca.gov/fg/aa/cd/) and the CURRENT APPLICATION which by this reference are incorporated into this contract. The contractor's signature certifies compliance with the Funding Terms and Conditions, the Current Application and the General Terms and Conditions.

Funding of this contract is contingent upon appropriation and availability of sufficient funds. This contract may be terminated immediately by the State if funds are not appropriated or available in amounts sufficient to fund the State's obligations under this contract.

The period of performance for this contract is July 01, 2014 through June 30, 2015. For satisfactory performance of the required services, the contractor shall be reimbursed in accordance with the Determination of Reimbursable Amount Section of the FT&C, at a rate not to exceed \$33.91 per child per day of full-time enrollment and a Maximum Reimbursable Amount (MRA) of \$1,809,712.00.

SERVICE REQUIREMENTS

Minimum Child Days of Enrollment (CDE) Requirement 53,368.0
Minimum Days of Operation (MDO) Requirement 180

Any provision of this contract found to be in violation of Federal and State statute or regulation shall be invalid, but such a finding shall not affect the remaining provisions of this contract.

STATE	OF CALIFORNIA			CONT	RACTOR
BY (AUTHORIZED SIGNATURE)			BY (AUTHORIZED S	IGNATURE)	
PRINTED NAME OF PERSON SIGNING Sueshil Chandra, Mana	ger		PRINTED NAME AN	D TITLE OF PERSON SIG	GNING
Contracts, Purchasing a	nd Conference Services		ADDRESS		
AMOUNT ENCUMBERED BY THIS DOCUMENT \$ 1,809,712	PROGRAM/CATEGORY (CODE AND TITLE) Child Development Program (OPTIONAL USE) 0656		FUND TITLE General		Department of General Services use only
PRIOR AMOUNT ENCUMBERED FOR	23038-6524				
this contract	TTEM 30.10.010. 6110-196-0001	CHAPTER B/A	STATUTE 2014	FISCAL YEAR 2014-2015	
TOTAL AMOUNT ENCUMBERED TO DATE \$ 1,809,712	OBJECT OF EXPENDITURE (CODE AND TITE) 702 SACS:		Rev-8590		
I hereby certify upon my own personal kno purpose of the expenditure stated above.	Wledge that budgeted funds are available for the	period and	T.B.A. NO.	B.R. NO.	
SIGNATURE OF ACCOUNTING OFFICE	3		45 _{DATE}		

CCC-307

CERTIFICATION

I, the official named below, CERTIFY UNDER PENALTY OF PERJURY that I am duly authorized to legally bind the prospective Contractor to the clause(s) listed below. This certification is made under the laws of the State of California.

Contractor/Bidder Firm Name (Printed)		Federal ID Number
By (Authorized Signature)		
Printed Name and Title of Person Signil	ng	
Date Executed	Executed in the County of	

CONTRACTOR CERTIFICATION CLAUSES

- 1. <u>STATEMENT OF COMPLIANCE</u>: Contractor has, unless exempted, complied with the nondiscrimination program requirements. (Gov. Code §12990 (a-f) and CCR, Title 2, Section 8103) (Not applicable to public entities.)
- 2. <u>DRUG-FREE WORKPLACE REQUIREMENTS</u>: Contractor will comply with the requirements of the Drug-Free Workplace Act of 1990 and will provide a drug-free workplace by taking the following actions:
- a. Publish a statement notifying employees that unlawful manufacture, distribution, dispensation, possession or use of a controlled substance is prohibited and specifying actions to be taken against employees for violations.
- b. Establish a Drug-Free Awareness Program to inform employees about:
- 1) the dangers of drug abuse in the workplace;
- 2) the person's or organization's policy of maintaining a drug-free workplace;
- 3) any available counseling, rehabilitation and employee assistance programs; and.
- 4) penalties that may be imposed upon employees for drug abuse violations.
- c. Every employee who works on the proposed Agreement will:
- 1) receive a copy of the company's drug-free workplace policy statement; and,
- 2) agree to abide by the terms of the company's statement as a condition of employment on the Agreement.

Failure to comply with these requirements may result in suspension of payments under the Agreement or termination of the Agreement or both and Contractor may be ineligible for award of any future State agreements if the department

determines that any of the following has occurred: the Contractor has made false certification, or violated the certification by failing to carry out the requirements as noted above. (Gov. Code §8350 et seq.)

- 3. NATIONAL LABOR RELATIONS BOARD CERTIFICATION: Contractor certifies that no more than one (1) final unappealable finding of contempt of court by a Federal court has been issued against Contractor within the immediately preceding two-year period because of Contractor's failure to comply with an order of a Federal court, which orders Contractor to comply with an order of the National Labor Relations Board. (Pub. Contract Code §10296) (Not applicable to public entities.)
- 4. <u>CONTRACTS FOR LEGAL SERVICES \$50,000 OR MORE- PRO BONO REQUIREMENT:</u> Contractor hereby certifies that contractor will comply with the requirements of Section 6072 of the Business and Professions Code, effective January 1, 2003.

Contractor agrees to make a good faith effort to provide a minimum number of hours of pro bono legal services during each year of the contract equal to the lessor of 30 multiplied by the number of full time attorneys in the firm's offices in the State, with the number of hours prorated on an actual day basis for any contract period of less than a full year or 10% of its contract with the State.

Failure to make a good faith effort may be cause for non-renewal of a state contract for legal services, and may be taken into account when determining the award of future contracts with the State for legal services.

5. <u>EXPATRIATE CORPORATIONS</u>: Contractor hereby declares that it is not an expatriate corporation or subsidiary of an expatriate corporation within the meaning of Public Contract Code Section 10286 and 10286.1, and is eligible to contract with the State of California.

6. SWEATFREE CODE OF CONDUCT:

a. All Contractors contracting for the procurement or laundering of apparel, garments or corresponding accessories, or the procurement of equipment, materials, or supplies, other than procurement related to a public works contract, declare under penalty of perjury that no apparel, garments or corresponding accessories, equipment, materials, or supplies furnished to the state pursuant to the contract have been laundered or produced in whole or in part by sweatshop labor, forced labor, convict labor, indentured labor under penal sanction, abusive forms of child labor or exploitation of children in sweatshop labor, or with the benefit of sweatshop labor, forced labor, convict labor, indentured labor under penal sanction, abusive forms of child labor or exploitation of children in sweatshop labor. The contractor further declares under penalty of perjury that they adhere to the Sweatfree Code of Conduct as set forth on the California Department of Industrial Relations website located at www.dir.ca.gov, and Public Contract Code Section 6108.

- b. The contractor agrees to cooperate fully in providing reasonable access to the contractor's records, documents, agents or employees, or premises if reasonably required by authorized officials of the contracting agency, the Department of Industrial Relations, or the Department of Justice to determine the contractor's compliance with the requirements under paragraph (a).
- 7. <u>DOMESTIC PARTNERS</u>: For contracts over \$100,000 executed or amended after January 1, 2007, the contractor certifies that contractor is in compliance with Public Contract Code section 10295.3.

DOING BUSINESS WITH THE STATE OF CALIFORNIA

The following laws apply to persons or entities doing business with the State of California.

1. <u>CONFLICT OF INTEREST</u>: Contractor needs to be aware of the following provisions regarding current or former state employees. If Contractor has any questions on the status of any person rendering services or involved with the Agreement, the awarding agency must be contacted immediately for clarification.

Current State Employees (Pub. Contract Code §10410):

- 1). No officer or employee shall engage in any employment, activity or enterprise from which the officer or employee receives compensation or has a financial interest and which is sponsored or funded by any state agency, unless the employment, activity or enterprise is required as a condition of regular state employment.
- 2). No officer or employee shall contract on his or her own behalf as an independent contractor with any state agency to provide goods or services.

Former State Employees (Pub. Contract Code §10411):

- 1). For the two-year period from the date he or she left state employment, no former state officer or employee may enter into a contract in which he or she engaged in any of the negotiations, transactions, planning, arrangements or any part of the decision-making process relevant to the contract while employed in any capacity by any state agency.
- 2). For the twelve-month period from the date he or she left state employment, no former state officer or employee may enter into a contract with any state agency if he or she was employed by that state agency in a policy-making position in the same general subject area as the proposed contract within the 12-month period prior to his or her leaving state service.

If Contractor violates any provisions of above paragraphs, such action by Contractor shall render this Agreement void. (Pub. Contract Code §10420)

Members of boards and commissions are exempt from this section if they do not receive payment other than payment of each meeting of the board or commission, payment for preparatory time and payment for per diem. (Pub. Contract Code §10430 (e))

- 2. <u>LABOR CODE/WORKERS' COMPENSATION</u>: Contractor needs to be aware of the provisions which require every employer to be insured against liability for Worker's Compensation or to undertake self-insurance in accordance with the provisions, and Contractor affirms to comply with such provisions before commencing the performance of the work of this Agreement. (Labor Code Section 3700)
- 3. <u>AMERICANS WITH DISABILITIES ACT</u>: Contractor assures the State that it complies with the Americans with Disabilities Act (ADA) of 1990, which prohibits discrimination on the basis of disability, as well as all applicable regulations and guidelines issued pursuant to the ADA. (42 U.S.C. 12101 et seq.)
- 4. <u>CONTRACTOR NAME CHANGE</u>: An amendment is required to change the Contractor's name as listed on this Agreement. Upon receipt of legal documentation of the name change the State will process the amendment. Payment of invoices presented with a new name cannot be paid prior to approval of said amendment.

5. CORPORATE QUALIFICATIONS TO DO BUSINESS IN CALIFORNIA:

- a. When agreements are to be performed in the state by corporations, the contracting agencies will be verifying that the contractor is currently qualified to do business in California in order to ensure that all obligations due to the state are fulfilled.
- b. "Doing business" is defined in R&TC Section 23101 as actively engaging in any transaction for the purpose of financial or pecuniary gain or profit. Although there are some statutory exceptions to taxation, rarely will a corporate contractor performing within the state not be subject to the franchise tax.
- c. Both domestic and foreign corporations (those incorporated outside of California) must be in good standing in order to be qualified to do business in California. Agencies will determine whether a corporation is in good standing by calling the Office of the Secretary of State.
- 6. <u>RESOLUTION</u>: A county, city, district, or other local public body must provide the State with a copy of a resolution, order, motion, or ordinance of the local governing body which by law has authority to enter into an agreement, authorizing execution of the agreement.
- 7. <u>AIR OR WATER POLLUTION VIOLATION</u>: Under the State laws, the Contractor shall not be: (1) in violation of any order or resolution not subject to review promulgated by the State Air Resources Board or an air pollution control district; (2) subject to cease and desist order not subject to review issued

pursuant to Section 13301 of the Water Code for violation of waste discharge requirements or discharge prohibitions; or (3) finally determined to be in violation of provisions of federal law relating to air or water pollution.

8. <u>PAYEE DATA RECORD FORM STD. 204</u>: This form must be completed by all contractors that are not another state agency or other governmental entity.



AGENDA ITEM MADERA UNIFIED SCHOOL DISTRICT

Date: July 22, 2014

Subject: Request Ratification of Miscellaneous Donations

Responsible Staff: Sandon Schwartz, Asst. Supt. of Administrative & Support Services

Susan Harautuneian, Director of Purchasing

Agenda Placement: Consent

Background/ rationale:

Request approval to accept the following donations:

• \$1000.00 donation to Dixieland Elementary School from Rollgiving

• \$515.00 donation to Madera High School Robotics from various individuals/groups (Westcoast Products and Design LLC. \$415.00, Gateway Travel \$100.00)

Financial impact: None

Superintendent's recommendation:

The Superintendent recommends the Board accept the miscellaneous donations.



AGENDA ITEM MADERA UNIFIED SCHOOL DISTRICT

Date: July 22, 2014

Subject: Request approval to award contracts for various food and non-food

products

Responsible Staff: Sandon Schwartz, Asst. Supt. of Administrative & Support Services

Sandra Perez, Child Nutrition Director

Agenda Placement: Consent

Background/ rationale:

Child Nutrition Department Bid Awards:

-	Frozen & Chilled Meats,	\$451,180.90
-	Fruits, Vegetables, & Bakery ,	\$693,287.66
-	General Support Grocery,	\$354,729.50
-	Non- Food Items,	\$182,113.40

- Processed Commodity Products - \$ 664,070.34 Roll over - Laundry, \$ 12,012.00 Roll over

- Fresh Produce, \$1,536,045.50

Milk, \$722,780.42 Roll over
Fresh Baked Products, \$113,025.00 Roll over

- This contract runs from August 1, 2014 through July 31, 2015.

Financial impact: \$4,994,099.25. (Child Nutrition Budget)

Superintendent's recommendation:

The Superintendent recommends awarding contracts for various food and non-food products.

Supporting documents attached:

Bid Analysis for the various food and non-food groups, along with a detailed bid amount spreadsheet.

								S, VEGETAB		Y Bid #060	0414/2 2014-15	- 11									
	COMPANY	NAME		Danielsen's		School Lunch Pro	ducts		Sysco Central		Gold Star Foods	<u> </u>	Valley Food Svc			La Tapatia		Prior	Bid Pricing (8	/01/13 - 7/31/	/14)
			Brand	Case	Total	Brand Case	Total	Brand	Case	Total	Brand Case Total	Brand	Case	Total	Brand	Case	Total	Case	Total	Difference	Difference
No. DESCRIPTION	Pack	Usage	Pack	Price	Bid	Pack Price	Bid	Pack	Price	Bid	Pack Price Bid	Pack	Price	Bid	Pack	Price	Bid	Price	Price	Unit Price	Total
1 Peas, Frzn	20#	100	Inn Foods	\$14.92	\$ 1,492.00	N/B		Sys Rel	\$ 21.28	\$ 2,128.00	\$ 22.77 \$ 2,277.0		\$ 14.32	\$ 1,432.00		N/B		\$ 15.10	\$ 1,510.00	-\$ 0.78	
2 Corn, Frzn	20#	50	Inn Foods	\$13.99	\$ 699.50	N/B		Sys Rel	\$ 19.86	\$ 993.00	N/B	Inn Foods	\$ 14.12	\$ 706.00		N/B		N/A	N/A	\$13.99	·
3 Beans, Green, Low Sodium	6/#10	200	Inn Foods 20#	\$13.25	\$ 2,650.00	N/B		Sys Rel	\$ 22.42	\$ 4,484.00	N/B	Inn Foods	\$ 13.52	\$ 2,704.00		N/B		\$ 20.73	\$ 4,146.00	\$1.69	
4 Beans, Garbanzo, Low Sodium	6/#10	200	Aunt Penny	\$21.15	\$ 4,230.00	Bush \$ 28.38	\$ 5,676.00	Bush	\$ 27.60	\$ 5,520.00	N/B		N/B			N/B		\$ 23.36	\$ 4,672.00	\$ 4.24	·
5 Beans, Kidney, Low Sodium	6/#10	100	Aunt Penny	\$26.64	\$ 2,664.00	Bush \$ 27.04		Bush	\$ 28.87	\$ 2,887.00	\$ 32.37 \$ 3,237.0	00	N/B			N/B		\$ 26.24	\$ 2,624.00	\$ 2.63	\$ 263.00
6 Beans, Refried, Santiago	6/#10	100		Not Awarded		Not Awarded			Not Awarded		Not Awarded		Not Awarded		N	ot Awarded			Not Awa		
7 Potatoes, Tator Tots	8/6 1/4# Bg	700	Simplot	\$14.99	\$ 10,493.00	N/B		Sys Imp	\$ 15.32	\$ 10,724.00	\$ 18.55 \$ 12,985.0		\$ 15.55	\$ 10,885.00		N/B	-	, , ,	\$ 10,507.00	-\$ 0.02	
8 Potatoes, Mashed, Homestyle	6/#10	400	A/S*	\$16.00	\$ 6,400.00	PPI \$ 15.26	\$ 6,104.00	Orelda	\$ 21.78	\$ 8,712.00	\$ 15.61 \$ 6,244.		\$ 23.04	\$ 9,216.00		N/B		\$ 16.00	\$ 6,400.00	-\$ 0.39	
9 Peppers, Jalapeno	120/2.0 oz 120/2.0 oz	1,000	El Monlino**	\$19.79 Not Awarded	\$ 791.60	N/B		Sys Rel	\$ 20.69	\$ 827.60	\$46.23 \$ 1,849.2	20 Las Palmas	\$31.26 Not Awarded	\$ 1,250.40		N/B		\$ 20.08	\$ 803.20	-\$ 0.29	-\$ 11.60
10 Biscuits, WW (Pillsbury) 11 Biscuits, Honey WW , Bridgeford	120/2.0 oz 180/2 oz	1,000	A/S****	\$27.46	\$ 1,098.40	Not Awarded N/B	1	A/S	Not Awarded \$ 25.26	\$ 1,010.40	\$30.61 \$ 1,224.	40	Not Awarded N/B		N	ot Awarded N/B		N/A	Not Awa	\$ 30.61	\$ 1,224.40
12 Rolls, Cinn, Honey Wheat, Dough, Bridgeford	160/2.25 oz	30	A/S****	\$34.57	\$ 1,096.40	N/B		A/S	\$ 34.42	\$ 1,010.40	\$28.90 \$ 867.		N/B			N/B		N/A	N/A	\$ 34.42	
13 Rolls, Honey Wheat Yeast, Dough, Bridgeford	180/2 oz	20	A/S****	\$25.54	\$ 510.80	N/B		A/S	\$ 25.26	\$ 505.20	\$29.84 \$ 596.8		N/B			N/B		N/A	N/A	\$ 25.26	
14 Breadsticks, CheeseGarlic, WW, Dough, Bridgeford	320/1.125 oz	20	A/3	Not Awarded	ψ 310.00	Not Awarded		N/S	Not Awarded	ψ 303.20	Not Awarded	50	Not Awarded		N	ot Awarded		19/75	Not Awa		ψ 303.20
15 Goldfish Bread, Honey WW	18/10 ct	30	A/S**	\$27.47	\$ 824.10	N/B		A/S	\$ 27.23	\$ 816.90	\$ 29.39 \$ 881.	70 A/S	\$27.93	\$ 0.00		N/B		\$ 27.00	\$ 810.00	\$ 0.23	\$ 6.90
16 Tortillas, WW, 10", La Tapatilla	18/10 ct	30	La Tapatial	\$31.23	\$ 936.90	N/B		Mission	\$ 24.56	\$ 736.80	\$ 35.61 \$ 1,068.3	-1	N/B	ψ 0.00	La Tapatia	28.75	\$ 862.50	\$ 39.78	\$ 1,193.40	-\$ 11.03	
19 Wrap, WW, 12:, La Tapatia	5/10 ct	20		Not Awarded	Ţ 300.00	Not Awarded	l	55.611	Not Awarded	÷ . 55.56	Not Awarded		Not Awarded			ot Awarded	+ 502.00	÷ 500	Not Awa		+ 555.00
21 Tortillas, Yellow Corn, 4.5, La Tapatia	20/60	20	A/S***&****	\$41.09	\$ 821.80	N/B			N/B		N/B		N/B			\$43.30	\$ 866.00	N/A	N/A	\$ 43.30	\$ 866.00
22 Tostada Bowl, WG, Large, La Tapatia	72 Ct	20		Not Awarded		Not Awarded	l		Not Awarded		Not Awarded		Not Awarded		N	ot Awarded			Not Awa		, 222700
23 Tostada Bowl, WG, Large, Warnock	72 Ct	20		N/B		N/B		A/S	\$ 25.66	\$ 513.20	\$ 26.01 \$ 21,692.3	34 A/S	\$25.22	\$ 504.40		N/B		N/A	N/A	\$ 25.22	\$ 504.40
24 Tortilla Chips, Yellow Triangle, Warnock	12#	40	Aranda's	\$10.83	\$ 433.20	N/B		A/S	\$ 17.18	\$ 687.20	\$ 15.17 \$ 12,651. ⁻	78 A/S	\$14.98	\$ 599.20		\$14.20	\$ 568.00	N/A	N/A	\$ 14.98	\$ 599.20
25 Tortilla Chips, Yellow Triangle, Warnock	120/1.5 oz	40	Aranda's	\$21.23	\$ 849.20	N/B		A/S	\$ 28.87	\$ 1,154.80	\$ 27.94 \$ 23,301.9	96 A/S	\$27.40	\$ 1,096.00	Round Chip	\$29.25	\$ 1,170.00	N/A	N/A	\$ 27.40	\$ 1,096.00
26 Taco Shells, WG, Jumbo, Warnock	200 Ct	20		Not Awarded		Not Awarded	I		Not Awarded		Not Awarded		Not Awarded		N	ot Awarded			Not Awa	rded	
27 Muffin, WW, Dobake	60/3.5 oz	2,800	A/S	\$23.41	\$ 65,548.00	A/S \$ 24.48	\$ 68,544.00	A/S	\$ 22.15	\$ 62,020.00	\$ 28.67 \$ 23,910.	78 A/S, Avg Price	\$24.47	\$ 68,516.00		N/B		\$ 22.06	\$ 61,768.00	\$ 0.09	\$ 252.00
28 Muffin Tops (Shannon's)	72/2.5 oz	400	A/S	\$35.48	\$ 14,192.00	A/S \$ 26.48	\$ 10,592.00	A/S	\$ 26.45	\$ 10,580.00	\$ 29.46 \$ 11,784.0	00 A/S	\$ 26.32	\$ 10,528.00		N/B		\$ 24.40	\$ 9,760.00	\$ 1.92	\$ 768.00
29 Cinnamon Rolls, Dobake	72/2.5 oz	200	A/S	\$26.30	\$ 5,260.00	N/B		A/S	\$ 25.21	\$ 5,042.00	N/B	A/S	\$ 27.37	\$ 5,474.00		N/B		\$ 24.66	\$ 4,932.00	\$ 1.64	\$ 328.00
30 Breakfast Bar, 51% WW, Sky Blue	72/2.8 oz	220	A/S	\$25.99	\$ 5,717.80	A/S \$ 26.16	\$ 5,755.20	Sim Blue	\$ 26.46	\$ 5,821.20	\$27.34 \$ 6,014.8	80 A/S	\$26.51	\$ 5,832.20		N/B		\$ 25.82	\$ 5,680.40	\$ 0.17	\$ 37.40
31 Breakfast Bun, 51% WW. Sky Blue	60/2.6 oz	20	A/S	\$23.03	\$ 460.60	A/S \$ 23.05	\$ 461.00	Sim Blue	\$ 23.57	\$ 471.40	\$ 24.10 \$ 482.0	00 A/S	\$ 23.49	\$ 469.80		N/B		\$ 22.76	\$ 455.20	\$ 0.27	\$ 5.40
32 Scone Dough, WW, Fat Cat	72/3.1 Oz	20	A/S 96/3 oz	\$35.01	\$ 700.20	A/S \$ 37.00	\$ 740.00	Pillsbury	\$ 63.83	\$ 1,276.60	N/B		N/B			N/B		N/A	N/A	\$ 35.01	\$ 700.20
33 French Toast Sticks (Farm Rich)	328/cs	300	Rich***	\$36.54	\$ 10,962.00	N/B		A/S	\$ 13.36	\$ 4,008.00	\$ 19.32 \$ 3,864.0	00 McCain, 6/4\$	\$ 13.44	\$ 4,032.00		N/B		\$ 13.33	\$ 3,999.00	\$ 23.21	\$ 6,963.00
34 Pancakes, Mini, Pillsbury	72/3.17 oz	300		Not Awarded		Not Awarded			Not Awarded		Not Awarded		Not Awarded		N	ot Awarded			Not Awa	rded	1
35 Bread, Corn, Loaf, WW, Sky Blue	96/2.5 oz	250	A/S Wrapped	\$28.93	\$ 7,232.50	A/S \$ 29.02	. , , , , , , , , , , , , , , , , , , ,	Sim Blue	\$ 30.31	\$ 7,577.50	\$ 30.64 \$ 5,760.3	32 A/S	\$ 29.57	\$ 7,392.50		N/B		\$ 28.94	\$ 7,235.00	-\$ 0.01	-\$ 2.50
36 Bread, Corn, Loaf, WW, Unwrapped,Sky Blue	96/2.5 oz	300		Not Awarded		Not Awarded			Not Awarded		Not Awarded		Not Awarded		N	ot Awarded			Not Awa		1
37 Pan Dulces, 51% WG, Lupita's	84/2.5 oz	200	Simply Blue	\$23.73	\$ 4,746.00	A/S \$ 38.44	,,,,,,,,,,,,,,,,,,,,,,,,,,,,,,,,,,,,,,,		N/B		\$ 38.11 \$ 7,622.0		\$ 23.66	\$ 4,732.00		N/B		\$ 35.00	\$ 7,000.00	\$ 3.44	
38 Breakfast Bars, Readi-Bake, BeneFit	48/205 oz	300	A/S	\$19.70	\$ 5,910.00	J&J \$19.86	\$ 5,958.00	A/S	\$ 21.61	\$ 6,483.00	\$ 21.21 \$ 6,363.0		\$ 19.84	\$ 5,952.00		N/B		\$ 19.23	\$ 5,769.00	\$ 0.47	
41 Breadsticks, Maple Filled, Wild Mike's	Bulk	20		N/B N/B		Piazza \$ 43.20 N/B	\$ 864.00		N/B		\$ 43.70 \$ 36,445.8 N/B	80	N/B N/B			N/B N/B		N/A N/A	N/A	\$ 43.20 N/B	\$ 864.00 N/B
43 Pita Pocket, WG, BakeCrafters 44 Roll, Dinner, WW, Shannon	72/2.75 oz 120/1 oz	1,200	A/S	\$20.50	* 04 000 00		\$ 26,052.00		N/B		IN/B		IV/B			IN/B		IN/A	N/A N/A		
45 Brakfast Bars. Mini Readi-Bake. BeneFit	96/1.2 oz	1,200	A/S	φ 2 0.30				4.00	¢ 24 20	¢ 25 549 00	¢ 22 70 ¢ 10 765	20	¢ 24 27	¢ 25 524 00		NI/D		NI/A		むった	\$ 24,000.00
46 Apple Stick, WG, Bosco	72/cs	20		\$22.30	\$ 24,600.00	A/S \$ 21.71		A/S	\$ 21.29 \$ 24.89	\$ 25,548.00	\$ 23.70 \$ 19,765.8 \$ 23.93 \$ 478.4		\$ 21.27 \$ 22.50	\$ 25,524.00 \$ 450.00		N/B		N/A \$ 21.67		\$ 20.50 \$ 0.63	\$ 12.60
47 Cheese Stick, Bosco		50		\$22.30 \$31.02	\$ 446.00	J&J \$22.48	\$ 449.60	A/S	\$ 24.89	\$ 0.00	\$ 23.93 \$ 478.0	60 J&J	\$ 22.50	\$ 450.00		N/B		\$ 21.67	\$ 433.40	\$ 0.63	•
		50 20	A/S	\$31.02	\$ 446.00 \$ 1,551.00	J&J \$ 22.48 N/B		A/S A/S	\$ 24.89 \$ 26.53	\$ 0.00 \$ 1,326.50	\$ 23.93	60 J&J 04 A/S	\$ 22.50 \$ 31.37	\$ 450.00 \$ 1,568.50		N/B N/B		\$ 21.67 N/A	\$ 433.40 N/A	\$ 0.63 \$ 26.53	\$ 1,326.50
 	144/Cs 72/cs	50 20 20		,	\$ 446.00 \$ 1,551.00 \$ 1,136.80	J&J \$22.48		A/S	\$ 24.89 \$ 26.53 \$ 51.54	\$ 0.00	\$ 23.93 \$ 478.1 \$ 31.56 \$ 26,321.1 \$ 59.13 \$ 49,314.	60 J&J 04 A/S	\$ 22.50 \$ 31.37 \$ 57.48	\$ 450.00 \$ 1,568.50		N/B		\$ 21.67	\$ 433.40	\$ 0.63	\$ 1,326.50 \$ 1,030.80
48 Crispito, Chick/Vcheese, WG, Tyson 49 Sausage Roll, WG, Double B Foods	144/Cs	50 20 20 40	A/S A/S****	\$31.02 \$56.84	\$ 446.00 \$ 1,551.00	J&J \$ 22.48 N/B N/B	\$ 449.60	A/S A/S A/S A/S	\$ 24.89 \$ 26.53	\$ 0.00 \$ 1,326.50 \$ 1,030.80	\$ 23.93 \$ 478.1 \$ 31.56 \$ 26,321.1 \$ 59.13 \$ 49,314.	500 J & J 04 A/S 42 A/S A/S	\$ 22.50 \$ 31.37	\$ 450.00 \$ 1,568.50 \$ 1,149.60		N/B N/B N/B		\$ 21.67 N/A N/A	\$ 433.40 N/A N/A	\$ 0.63 \$ 26.53 \$ 51.54 \$ 33.68	\$ 1,326.50 \$ 1,030.80
48 Crispito, Chick/Vcheese, WG, Tyson	144/Cs 72/cs	50 20 20 40 800	A/S A/S****	\$31.02 \$56.84 \$35.15 N/B	\$ 446.00 \$ 1,551.00 \$ 1,136.80	J&J \$ 22.48 N/B N/B N/B	\$ 449.60	A/S A/S A/S A/S	\$ 24.89 \$ 26.53 \$ 51.54 \$ 33.68	\$ 0.00 \$ 1,326.50 \$ 1,030.80	\$ 23.93 \$ 478.1 \$ 31.56 \$ 26,321.1 \$ 59.13 \$ 49,314.1	500 J & J 04 A/S 42 A/S A/S	\$ 22.50 \$ 31.37 \$ 57.48 \$ 34.78	\$ 450.00 \$ 1,568.50 \$ 1,149.60		N/B N/B N/B N/B		\$ 21.67 N/A N/A N/A N/A	\$ 433.40 N/A N/A N/A	\$ 0.63 \$ 26.53 \$ 51.54 \$ 33.68 \$ 28.57	\$ 1,326.50 \$ 1,030.80 \$ 673.60
48 Crispito, Chick/Vcheese, WG, Tyson 49 Sausage Roll, WG, Double B Foods	144/Cs 72/cs 60/3 ox	50 20 20 40 800 800	A/S A/S**** A/S	\$31.02 \$56.84 \$35.15 N/B	\$ 446.00 \$ 1,551.00 \$ 1,136.80 \$ 703.00 \$ 17,856.00	J&J \$ 22.48 N/B N/B N/B N/S \$ 28.57	\$ 449.60	A/S A/S A/S A/S	\$ 24.89 \$ 26.53 \$ 51.54 \$ 33.68 N/B	\$ 0.00 \$ 1,326.50 \$ 1,030.80 \$ 673.60	\$ 23.93 \$ 478.1 \$ 31.56 \$ 26,321.1 \$ 59.13 \$ 49,314.1 N/B \$ 30.27 \$ 25,245.1	500 J & J 04 A/S 42 A/S A/S	\$ 22.50 \$ 31.37 \$ 57.48 \$ 34.78 N/B	\$ 450.00 \$ 1,568.50 \$ 1,149.60		N/B N/B N/B N/B		\$ 21.67 N/A N/A N/A N/A N/A \$ 32.38	\$ 433.40 N/A N/A N/A N/A	\$ 0.63 \$ 26.53 \$ 51.54 \$ 33.68 \$ 28.57 -\$ 5.99	\$ 1,326.50 \$ 1,030.80 \$ 673.60 \$ 1,142.80
48 Crispito, Chick/Vcheese, WG, Tyson 49 Sausage Roll, WG, Double B Foods 50 AppleSauce	144/Cs 72/cs 60/3 ox 6/#10		A/S A/S**** A/S Orchard***	\$31.02 \$56.84 \$35.15 N/B \$22.32	\$ 446.00 \$ 1,551.00 \$ 1,136.80 \$ 703.00 \$ 17,856.00	J & J & \$ 22.48 N/B N/B N/B N/B A/S \$ 28.57 N/B	\$ 449.60	A/S A/S A/S A/S Sys Cls	\$ 24.89 \$ 26.53 \$ 51.54 \$ 33.68 N/B \$ 26.39	\$ 0.00 \$ 1,326.50 \$ 1,030.80 \$ 673.60 \$ 21,112.00	\$ 23.93 \$ 478.1 \$ 31.56 \$ 26,321.1 \$ 59.13 \$ 49,314.1 N/B \$ 30.27 \$ 25,245.1	500 J & J 04 A/S 42 A/S A/S	\$ 22.50 \$ 31.37 \$ 57.48 \$ 34.78 N/B	\$ 450.00 \$ 1,568.50 \$ 1,149.60		N/B N/B N/B N/B N/B N/B		\$ 21.67 N/A N/A N/A N/A N/A \$ 32.38	\$ 433.40 N/A N/A N/A N/A N/A \$ 25,904.00	\$ 0.63 \$ 26.53 \$ 51.54 \$ 33.68 \$ 28.57 -\$ 5.99	\$ 1,326.50 \$ 1,030.80 \$ 673.60 \$ 1,142.80 -\$ 4,792.00 \$ 16,896.00
48 Crispito, Chick/Vcheese, WG, Tyson 49 Sausage Roll, WG, Double B Foods 50 AppleSauce 51 Fruit Mix	144/Cs 72/cs 60/3 ox 6/#10		A/S A/S**** A/S Orchard*** Mission****	\$31.02 \$56.84 \$35.15 N/B \$22.32 \$34.58	\$ 446.00 \$ 1,551.00 \$ 1,136.80 \$ 703.00 \$ 17,856.00 \$ 27,664.00 \$ 1,702.00	J & J \$ 22.48 N/B N/B N/B N/B A/S \$ 28.57 N/B N/B	\$ 449.60	A/S A/S A/S A/S Sys Cls Sys Cls	\$ 24.89 \$ 26.53 \$ 51.54 \$ 33.68 N/B \$ 26.39 \$ 33.55	\$ 0.00 \$ 1,326.50 \$ 1,030.80 \$ 673.60 \$ 21,112.00 \$ 26,840.00	\$ 23.93 \$ 478.1 \$ 31.56 \$ 26,321.1 \$ 59.13 \$ 49,314.1 N/B \$ 30.27 \$ 25,245.1 N/B	500 J & J 04 A/S 42 A/S A/S	\$ 22.50 \$ 31.37 \$ 57.48 \$ 34.78 N/B N/B	\$ 450.00 \$ 1,568.50 \$ 1,149.60		N/B N/B N/B N/B N/B N/B		\$ 21.67 N/A N/A N/A N/A \$ 32.38 \$ 12.43 \$ 30.96	\$ 433.40 N/A N/A N/A N/A \$ 25,904.00 \$ 9,944.00	\$ 0.63 \$ 26.53 \$ 51.54 \$ 33.68 \$ 28.57 -\$ 5.99 \$ 21.12	\$ 1,326.50 \$ 1,030.80 \$ 673.60 \$ 1,142.80 -\$ 4,792.00 \$ 16,896.00 \$ 98.50
48 Crispito, Chick/Vcheese, WG, Tyson 49 Sausage Roll, WG, Double B Foods 50 AppleSauce 51 Fruit Mix 52 Peaches, Diced	144/Cs 72/cs 60/3 ox 6/#10 6/#10	800 50	A/S A/S**** A/S Orchard*** Mission****	\$31.02 \$56.84 \$35.15 N/B \$22.32 \$34.58	\$ 446.00 \$ 1,551.00 \$ 1,136.80 \$ 703.00 \$ 17,856.00 \$ 27,664.00 \$ 1,702.00	J & J \$ 22.48 N/B N/B N/B N/B A/S \$ 28.57 N/B N/B N/B N/B	\$ 449.60 \$ 1,142.80	A/S A/S A/S A/S Sys Cis Sys Cis Sys Cis	\$ 24.89 \$ 26.53 \$ 51.54 \$ 33.68 N/B \$ 26.39 \$ 33.55 \$ 32.93	\$ 0.00 \$ 1,326.50 \$ 1,030.80 \$ 673.60 \$ 21,112.00 \$ 26,840.00 \$ 1,646.50	\$ 23.93 \$ 478.1 \$ 31.56 \$ 26,321.1 \$ 59.13 \$ 49,314.1 N/B \$ 30.27 \$ 25,245.1 N/B N/B N/B	500 J & J 04 A/S 42 A/S A/S	\$ 22.50 \$ 31.37 \$ 57.48 \$ 34.78 N/B N/B N/B	\$ 450.00 \$ 1,568.50 \$ 1,149.60 \$ 695.60		N/B N/B N/B N/B N/B N/B N/B N/B N/B		\$ 21.67 N/A N/A N/A N/A \$ 32.38 \$ 12.43 \$ 30.96 \$ 31.37	\$ 433.40 N/A N/A N/A N/A \$ 25,904.00 \$ 9,944.00 \$ 1,548.00	\$ 0.63 \$ 26.53 \$ 51.54 \$ 33.68 \$ 28.57 -\$ 5.99 \$ 21.12 \$ 1.97	\$ 1,326.50 \$ 1,030.80 \$ 673.60 \$ 1,142.80 -\$ 4,792.00 \$ 16,896.00 \$ 98.50 -\$ 70.00
48 Crispito, Chick/Vcheese, WG, Tyson 49 Sausage Roll, WG, Double B Foods 50 AppleSauce 51 Fruit Mix 52 Peaches, Diced 53 Pears, Diced	144/Cs 72/Cs 60/3 ox 6/#10 6/#10 6/#10 6/#10	800 50 100	A/S A/S**** A/S Orchard*** Mission**** Orchard***	\$31.02 \$56.84 \$35.15 N/B \$22.32 \$34.58 \$34.04	\$ 446.00 \$1,551.00 \$1,136.80 \$703.00 \$17,856.00 \$27,664.00 \$1,702.00 \$3,404.00 \$6,294.00	J & J \$ 22.48 N/B N/B N/B N/B A/S \$ 28.57 N/B N/B N/B N/B N/B N/B N/B	\$ 449.60 \$ 1,142.80 \$ 10,209.00	A/S A/S A/S A/S Sys Cls Sys Cls Sys Cls Sys Cls Inticls	\$ 24.89 \$ 26.53 \$ 51.54 \$ 33.68 N/B \$ 26.39 \$ 33.55 \$ 32.93 \$ 30.67	\$ 0.00 \$ 1,326.50 \$ 1,030.80 \$ 673.60 \$ 21,112.00 \$ 26,840.00 \$ 1,646.50 \$ 3,067.00	\$ 23.93 \$ 478.1 \$ 31.56 \$ 26,321.1 \$ 59.13 \$ 49,314.1 N/B \$ 30.27 \$ 25,245.1 N/B N/B N/B N/B	50 J&J 04 A/S 42 A/S A/S 18	\$ 22.50 \$ 31.37 \$ 57.48 \$ 34.78 N/B N/B N/B N/B	\$ 450.00 \$ 1,568.50 \$ 1,149.60 \$ 695.60		N/B		\$ 21.67 N/A N/A N/A N/A \$ 32.38 \$ 12.43 \$ 30.96 \$ 31.37 \$ 19.72	\$433.40 N/A N/A N/A N/A \$25,904.00 \$9,944.00 \$1,548.00 \$3,137.00	\$ 0.63 \$ 26.53 \$ 51.54 \$ 33.68 \$ 28.57 -\$ 5.99 \$ 21.12 \$ 1.97 -\$ 0.70	\$1,326.50 \$1,030.80 \$673.60 \$1,142.80 -\$4,792.00 \$16,896.00 \$98.50 -\$70.00 \$348.00
48 Crispito, Chick/Vcheese, WG, Tyson 49 Sausage Roll, WG, Double B Foods 50 AppleSauce 51 Fruit Mix 52 Peaches, Diced 53 Pears, Diced 54 Pineapple, Tidbits (USA Only)	144/Cs 72/Cs 60/3 ox 6/#10 6/#10 6/#10 6/#10 6/#10	800 50 100 300	A/S A/S**** A/S Orchard*** Mission**** Orchard*** Five Star	\$31.02 \$56.84 \$35.15 N/B \$22.32 \$34.58 \$34.04 \$34.04	\$ 446.00 \$1,551.00 \$1,136.80 \$703.00 \$17,856.00 \$27,664.00 \$1,702.00 \$3,404.00 \$6,294.00	J & J \$ 22.48 N/B N/B N/B N/B A/S \$ 28.57 N/B N/B N/B N/B N/B N/B N/B N/	\$ 449.60 \$ 1,142.80 \$ 10,209.00	A/S A/S A/S A/S Sys Cls Sys Cls Sys Cls Sys Cls Inticls	\$ 24.89 \$ 26.53 \$ 51.54 \$ 33.68 N/B \$ 26.39 \$ 33.55 \$ 32.93 \$ 30.67 \$ 20.88	\$ 0.00 \$ 1,326.50 \$ 1,030.80 \$ 673.60 \$ 21,112.00 \$ 26,840.00 \$ 1,646.50 \$ 3,067.00 \$ 6,264.00	\$ 23.93 \$ 478.1 \$ 31.56 \$ 26,321.1 \$ 59.13 \$ 49,314.1 N/B \$ 30.27 \$ 25,245.1 N/B N/B N/B N/B N/B N/B	50 J&J 04 A/S 42 A/S A/S 18 Dole 00 J&J	\$ 22.50 \$ 31.37 \$ 57.48 \$ 34.78 N/B N/B N/B N/B N/B N/B N/B N/B	\$ 450.00 \$ 1,568.50 \$ 1,149.60 \$ 695.60 \$ 10,329.00		N/B		\$ 21.67 N/A N/A N/A N/A \$ 32.38 \$ 12.43 \$ 30.96 \$ 31.37 \$ 19.72	\$433.40 N/A N/A N/A N/A \$25,904.00 \$9,944.00 \$1,548.00 \$3,137.00 \$5,916.00	\$ 0.63 \$ 26.53 \$ 51.54 \$ 33.68 \$ 28.57 -\$ 5.99 \$ 21.12 \$ 1.97 -\$ 0.70 \$ 1.16	\$1,326.50 \$1,030.80 \$673.60 \$1,142.80 -\$4,792.00 \$16,896.00 \$98.50 -\$70.00 \$348.00 \$412.50
48 Crispito, Chick/Vcheese, WG, Tyson 49 Sausage Roll, WG, Double B Foods 50 AppleSauce 51 Fruit Mix 52 Peaches, Diced 53 Pears, Diced 54 Pineapple, Tidbits (USA Only) 55 Whole Fruit Froze Juice Bars, J & J	144/Cs 72/Cs 60/3 ox 6/#10 6/#10 6/#10 6/#10 6/#10 100/2.0 oz	800 50 100 300	A/S A/S**** A/S Orchard*** Mission**** Orchard*** Five Star	\$31.02 \$56.84 \$35.15 N/B \$22.32 \$34.58 \$34.04 \$34.04 \$20.98 \$20.29	\$ 446.00 \$1,551.00 \$1,136.80 \$703.00 \$17,856.00 \$27,664.00 \$1,702.00 \$3,404.00 \$6,294.00	J & J \$ 22.48 N/B N/B N/B N/B A/S \$ 28.57 N/B N/B N/B N/B N/B N/B N/B N/	\$ 449.60 \$ 1,142.80 \$ 10,209.00	A/S A/S A/S A/S Sys Cls Sys Cls Sys Cls Sys Cls A/S A/S	\$ 24.89 \$ 26.53 \$ 51.54 \$ 33.68 N/B \$ 26.39 \$ 33.55 \$ 32.93 \$ 30.67 \$ 20.88 \$ 23.20	\$ 0.00 \$ 1,326.50 \$ 1,030.80 \$ 673.60 \$ 21,112.00 \$ 26,840.00 \$ 1,646.50 \$ 3,067.00 \$ 6,264.00 \$ 6,960.00	\$ 23.93 \$ 478.1 \$ 31.56 \$ 26,321.1 \$ 59.13 \$ 49,314.1 N/B \$ 30.27 \$ 25,245.1 N/B N/B N/B N/B N/B N/B N/B N/B	50 J&J 04 A/S 42 A/S A/S 18 Dole 00 J&J	\$ 22.50 \$ 31.37 \$ 57.48 \$ 34.78 N/B N/B N/B N/B N/B N/B 21.30	\$ 450.00 \$ 1,568.50 \$ 1,149.60 \$ 695.60 \$ 10,329.00		N/B		\$ 21.67 N/A N/A N/A N/A \$ 32.38 \$ 12.43 \$ 30.96 \$ 31.37 \$ 19.72 \$ 18.91 N/A	\$433.40 N/A N/A N/A N/A \$25,904.00 \$9,944.00 \$1,548.00 \$3,137.00 \$5,916.00 \$5,673.00	\$ 0.63 \$ 26.53 \$ 51.54 \$ 33.68 \$ 28.57 -\$ 5.99 \$ 21.12 \$ 1.97 -\$ 0.70 \$ 1.16 \$ 1.38	\$1,326.50 \$1,030.80 \$673.60 \$1,142.80 -\$4,792.00 \$16,896.00 \$98.50 -\$70.00 \$348.00 \$412.50 \$99.36
48 Crispito, Chick/Vcheese, WG, Tyson 49 Sausage Roll, WG, Double B Foods 50 AppleSauce 51 Fruit Mix 52 Peaches, Diced 53 Pears, Diced 54 Pineapple, Tidbits (USA Only) 55 Whole Fruit Froze Juice Bars, J & J 56 Potatoes, Yam, Fancy Cut 57 Apricots 58 Yogurt, Trix (Yoplait)	144/Cs 72/Cs 60/3 ox 6/#10 6/#10 6/#10 6/#10 6/#10 100/2.0 oz 6/#10	800 50 100 300 300 3	A/S A/S**** A/S Orchard*** Mission**** Orchard*** Five Star A/S	\$31.02 \$56.84 \$35.15 N/B \$22.32 \$34.58 \$34.04 \$20.98 \$20.29 N/B \$37.28	\$ 446.00 \$1,551.00 \$1,136.80 \$703.00 \$17,856.00 \$27,664.00 \$1,702.00 \$3,404.00 \$6,294.00 \$6,085.50 \$37,280.00 \$7,704.00	JaJ \$22.48 N/B N/B N/B N/B A/S \$28.57 N/B N/B N/B N/B N/B N/B N/B N/	\$ 1,142.80 \$ 1,142.80 \$ 10,209.00 \$ 6,135.00	A/S A/S A/S A/S Sys Cls Sys Cls Sys Cls Sys Cls Sys Cls Sys Cls Inttcls A/S Sys Cls A/S A/S	\$ 24.89 \$ 26.53 \$ 51.54 \$ 33.68 N/B \$ 26.39 \$ 33.55 \$ 32.93 \$ 30.67 \$ 20.88 \$ 23.20 \$ 33.12 \$ 38.82 \$ 11.53	\$ 0.00 \$ 1,326.50 \$ 1,030.80 \$ 673.60 \$ 21,112.00 \$ 26,840.00 \$ 1,646.50 \$ 3,067.00 \$ 6,264.00 \$ 99.36 \$ 38,820.00 \$ 9,224.00	\$ 23.93 \$ 478.1 \$ 31.56 \$ 26,321.1 \$ 59.13 \$ 49,314.1 N/B \$ 30.27 \$ 25,245.1 N/B	50 J&J 04 A/S 42 A/S A/S 18 Dole 00 J&J	\$ 22.50 \$ 31.37 \$ 57.48 \$ 34.78 N/B N/B N/B N/B N/B N/B N/B N/B N/B \$ 34.43 \$ 21.30 N/B N/B	\$ 450.00 \$ 1,568.50 \$ 1,149.60 \$ 695.60 \$ 10,329.00 \$ 6,390.00		N/B		\$ 21.67 N/A N/A N/A N/A \$ 32.38 \$ 12.43 \$ 30.96 \$ 31.37 \$ 19.72 \$ 18.91 N/A \$ 36.57 \$ 9.70	\$433.40 N/A N/A N/A N/A \$25,904.00 \$9,944.00 \$1,548.00 \$3,137.00 \$5,673.00 N/A \$36,570.00 \$7,760.00	\$ 0.63 \$ 26.53 \$ 51.54 \$ 33.68 \$ 28.57 -\$ 5.99 \$ 21.12 \$ 1.97 -\$ 0.70 \$ 1.16 \$ 1.38 \$ 33.12 \$ 2.25 \$ 1.83	\$1,326.50 \$1,030.80 \$673.60 \$1,142.80 -\$4,792.00 \$16,896.00 \$98.50 -\$70.00 \$348.00 \$99.36 \$2,250.00 \$1,464.00
48 Crispito, Chick/Vcheese, WG, Tyson 49 Sausage Roll, WG, Double B Foods 50 AppleSauce 51 Fruit Mix 52 Peaches, Diced 53 Pears, Diced 54 Pineapple, Tidbits (USA Only) 55 Whole Fruit Froze Juice Bars, J & J 56 Potatoes, Yam, Fancy Cut 57 Apricots 58 Yogurt, Trix (Yoplait) 59 Fruit Bowl, Dole	144/Cs 72/cs 60/3 ox 6/#10 6/#10 6/#10 6/#10 100/2.0 oz 6/#10 6/#10 36/6.75	800 50 100 300 300 3 1,000 800 3,000	A/S A/S**** A/S Orchard*** Mission**** Orchard*** Five Star A/S Mission**** Dannon Dole***&*****	\$31.02 \$56.84 \$35.15 N/B \$22.32 \$34.58 \$34.04 \$20.98 \$20.29 N/B \$37.28 \$9.63 \$16.49	\$ 446.00 \$ 1,551.00 \$ 1,136.80 \$ 703.00 \$ 17,856.00 \$ 27,664.00 \$ 1,702.00 \$ 3,404.00 \$ 6,294.00 \$ 6,085.50 \$ 37,280.00 \$ 7,704.00 \$ 49,470.00	J & J \$ 22.48 N/B N/B N/B N/B A/S \$ 28.57 N/B N/B N/B N/B Dole \$ 34.03 A/S \$ 20.45 N/B N/B N/B N/B N/B N/B N/B N/	\$ 1,142.80 \$ 1,142.80 \$ 10,209.00 \$ 6,135.00	A/S A/S A/S A/S Sys Cls Sys Cls Sys Cls Sys Cls Sys Cls A/S Sys Cls A/S A/S A/S (Avg Price)	\$ 24.89 \$ 26.53 \$ 51.54 \$ 33.68 N/B \$ 26.39 \$ 33.55 \$ 32.93 \$ 30.67 \$ 20.88 \$ 23.20 \$ 33.12 \$ 38.82 \$ 11.53 \$ 17.32	\$ 0.00 \$ 1,326.50 \$ 1,030.80 \$ 673.60 \$ 21,112.00 \$ 26,840.00 \$ 1,646.50 \$ 3,067.00 \$ 6,264.00 \$ 99.36 \$ 38,820.00 \$ 9,224.00 \$ 51,960.00	\$ 23.93 \$ 478.1 \$ 31.56 \$ 26,321.1 \$ 59.13 \$ 49,314.1 N/B \$ 30.27 \$ 25,245.1 N/B	500 J & J 500 Dannon 500 Dole (Avg Price)	\$ 22.50 \$ 31.37 \$ 57.48 \$ 34.78 N/B N/B N/B N/B \$ 34.43 \$ 21.30 N/B N/B \$ 10.29 \$ 17.44	\$ 450.00 \$ 1,568.50 \$ 1,149.60 \$ 695.60 \$ 10,329.00 \$ 6,390.00 \$ 8,232.00 \$ 52,320.00		N/B		\$ 21.67 N/A N/A N/A N/A \$ 32.38 \$ 12.43 \$ 30.96 \$ 31.37 \$ 19.72 \$ 18.91 N/A \$ 36.57 \$ 9.70 N/A	\$433.40 N/A N/A N/A N/A \$25,904.00 \$9,944.00 \$1,548.00 \$3,137.00 \$5,673.00 N/A \$36,570.00 \$7,760.00 N/A	\$ 0.63 \$ 26.53 \$ 51.54 \$ 33.68 \$ 28.57 -\$ 5.99 \$ 21.12 \$ 1.97 -\$ 0.70 \$ 1.16 \$ 1.38 \$ 33.12 \$ 2.25 \$ 1.83 \$ 16.49	\$1,326.50 \$1,030.80 \$673.60 \$1,142.80 -\$4,792.00 \$16,896.00 \$98.50 -\$70.00 \$348.00 \$99.36 \$2,250.00 \$1,464.00 \$49,470.00
48 Crispito, Chick/Vcheese, WG, Tyson 49 Sausage Roll, WG, Double B Foods 50 AppleSauce 51 Fruit Mix 52 Peaches, Diced 53 Pears, Diced 54 Pineapple, Tidbits (USA Only) 55 Whole Fruit Froze Juice Bars, J & J 56 Potatoes, Yam, Fancy Cut 57 Apricots 58 Yogurt, Trix (Yoplait) 59 Fruit Bowl, Dole 60 Yogurt, GoGurt, Yoplait	144/Cs 72/cs 60/3 ox 6/#10 6/#10 6/#10 6/#10 6/#10 100/2.0 oz 6/#10 6/#10 36/6.75 36/4 Oz 64/2.25 oz	800 50 100 300 300 3 1,000 800 3,000 200	A/S A/S**** A/S Orchard*** Mission**** Orchard*** Five Star A/S Mission**** Dannon	\$31.02 \$56.84 \$35.15 N/B \$22.32 \$34.58 \$34.04 \$20.98 \$20.29 N/B \$37.28 \$9.63 \$16.49 \$19.55	\$ 446.00 \$1,551.00 \$1,136.80 \$703.00 \$17,856.00 \$27,664.00 \$1,702.00 \$3,404.00 \$6,294.00 \$6,085.50 \$37,280.00 \$7,704.00	J & J \$ 22.48 N/B N/B N/B N/B A/S \$ 28.57 N/B N/B N/B N/B Dole \$ 34.03 A/S \$ 20.45 N/B N/B N/B N/B N/B N/B N/B N/	\$ 1,142.80 \$ 1,142.80 \$ 10,209.00 \$ 6,135.00	A/S A/S A/S A/S Sys Cls Sys Cls Sys Cls Sys Cls Sys Cls Sys Cls Inttcls A/S Sys Cls A/S A/S	\$ 24.89 \$ 26.53 \$ 51.54 \$ 33.68 N/B \$ 26.39 \$ 33.55 \$ 32.93 \$ 30.67 \$ 20.88 \$ 23.20 \$ 33.12 \$ 38.82 \$ 11.53 \$ 17.32 \$ 17.79	\$ 0.00 \$ 1,326.50 \$ 1,030.80 \$ 673.60 \$ 21,112.00 \$ 26,840.00 \$ 1,646.50 \$ 3,067.00 \$ 6,264.00 \$ 99.36 \$ 38,820.00 \$ 9,224.00	\$ 23.93 \$ 478.1 \$ 31.56 \$ 26,321.1 \$ 59.13 \$ 49,314.1 N/B \$ 30.27 \$ 25,245.1 N/B	500 J & J 500 Dannon	\$ 22.50 \$ 31.37 \$ 57.48 \$ 34.78 N/B N/B N/B N/B \$ 34.43 \$ 21.30 N/B N/B \$ 10.29 \$ 17.44 \$ 19.51	\$ 450.00 \$ 1,568.50 \$ 1,149.60 \$ 695.60 \$ 10,329.00 \$ 6,390.00 \$ 8,232.00 \$ 52,320.00		N/B		\$ 21.67 N/A N/A N/A N/A \$ 32.38 \$ 12.43 \$ 30.96 \$ 31.37 \$ 19.72 \$ 18.91 N/A \$ 36.57 \$ 9.70	\$433.40 N/A N/A N/A N/A \$25,904.00 \$9,944.00 \$1,548.00 \$3,137.00 \$5,673.00 N/A \$36,570.00 \$7,760.00 N/A	\$ 0.63 \$ 26.53 \$ 51.54 \$ 33.68 \$ 28.57 -\$ 5.99 \$ 21.12 \$ 1.97 -\$ 0.70 \$ 1.16 \$ 1.38 \$ 33.12 \$ 2.25 \$ 1.83 \$ 16.49 \$ 17.79	\$1,326.50 \$1,030.80 \$673.60 \$1,142.80 -\$4,792.00 \$16,896.00 \$98.50 -\$70.00 \$348.00 \$99.36 \$2,250.00
48 Crispito, Chick/Vcheese, WG, Tyson 49 Sausage Roll, WG, Double B Foods 50 AppleSauce 51 Fruit Mix 52 Peaches, Diced 53 Pears, Diced 54 Pineapple, Tidbits (USA Only) 55 Whole Fruit Froze Juice Bars, J & J 56 Potatoes, Yam, Fancy Cut 57 Apricots 58 Yogurt, Trix (Yoplait) 59 Fruit Bowl, Dole 60 Yogurt, GoGurt, Yoplait 61 Fruit Bowl, Orchard Naturals	144/Cs 72/cs 60/3 ox 6/#10 6/#10 6/#10 6/#10 6/#10 100/2.0 oz 6/#10 36/6.75 36/4 Oz 64/2.25 oz 48/4 oz	800 50 100 300 300 3 1,000 800 3,000 200	A/S A/S A/S Orchard*** Mission**** Mission*** Five Star A/S Mission**** A/S	\$31.02 \$56.84 \$35.15 N/B \$22.32 \$34.58 \$34.04 \$20.98 \$20.29 N/B \$37.28 \$9.63 \$16.49 \$19.55	\$ 446.00 \$1,551.00 \$1,136.80 \$703.00 \$17,856.00 \$27,664.00 \$1,702.00 \$3,404.00 \$6,294.00 \$6,085.50 \$37,280.00 \$7,704.00 \$3,910.00	J & J \$ 22.48 N/B N/B N/B N/B A/S \$ 28.57 N/B N/B N/B N/B Dole \$ 34.03 A/S \$ 20.45 N/B N/B N/B N/B N/B N/B N/B N/	\$ 1,142.80 \$ 1,142.80 \$ 10,209.00 \$ 6,135.00	A/S A/S A/S A/S Sys Cls Sys Cls Sys Cls Sys Cls Sys Cls A/S Sys Cls A/S A/S A/S A/S A/S A/S A/S A/	\$ 24.89 \$ 26.53 \$ 51.54 \$ 33.68 N/B \$ 26.39 \$ 33.55 \$ 32.93 \$ 30.67 \$ 20.88 \$ 23.20 \$ 33.12 \$ 38.82 \$ 11.53 \$ 17.32 \$ 17.79	\$ 0.00 \$ 1,326.50 \$ 1,030.80 \$ 673.60 \$ 21,112.00 \$ 26,840.00 \$ 1,646.50 \$ 3,067.00 \$ 6,264.00 \$ 99.36 \$ 38,820.00 \$ 9,224.00 \$ 51,960.00 \$ 3,558.00	\$ 23.93	500 J & J 500 Dannon 500 Dole (Avg Price)	\$ 22.50 \$ 31.37 \$ 57.48 \$ 34.78 N/B N/B N/B N/B N/B N/B \$ 34.43 \$ 21.30 N/B N/B \$ 10.29 \$ 17.44 \$ 19.51	\$ 450.00 \$ 1,568.50 \$ 1,149.60 \$ 695.60 \$ 10,329.00 \$ 6,390.00 \$ 8,232.00 \$ 52,320.00	N	N/B		\$ 21.67 N/A N/A N/A N/A \$ 32.38 \$ 12.43 \$ 30.96 \$ 31.37 \$ 19.72 \$ 18.91 N/A \$ 36.57 \$ 9.70 N/A	\$ 433.40 N/A N/A N/A N/A \$ 25,904.00 \$ 9,944.00 \$ 1,548.00 \$ 3,137.00 \$ 5,673.00 N/A \$ 36,570.00 \$ 7,760.00 N/A N/A N/A	\$ 0.63 \$ 26.53 \$ 51.54 \$ 33.68 \$ 28.57 -\$ 5.99 \$ 21.12 \$ 1.97 -\$ 0.70 \$ 1.16 \$ 1.38 \$ 33.12 \$ 2.25 \$ 1.83 \$ 16.49 \$ 17.79	\$1,326.50 \$1,030.80 \$673.60 \$1,142.80 \$16,896.00 \$16,896.00 \$98.50 \$70.00 \$348.00 \$99.36 \$2,250.00 \$1,464.00 \$49,470.00 \$3,558.00
48 Crispito, Chick/Vcheese, WG, Tyson 49 Sausage Roll, WG, Double B Foods 50 AppleSauce 51 Fruit Mix 52 Peaches, Diced 53 Pears, Diced 54 Pineapple, Tidbits (USA Only) 55 Whole Fruit Froze Juice Bars, J & J 56 Potatoes, Yam, Fancy Cut 57 Apricots 58 Yogurt, Trix (Yoplait) 59 Fruit Bowl, Dole 60 Yogurt, GoGurt, Yoplait 61 Fruit Bowl, Orchard Naturals 62 Fruit Cup w/Gel, Dole	144/Cs 72/cs 60/3 ox 6/#10 6/#10 6/#10 6/#10 6/#10 100/2.0 oz 6/#10 36/6.75 36/4 Oz 64/2.25 oz 48/4 oz 4.3 oz	800 50 100 300 300 3 1,000 800 3,000 200 200	A/S A/S A/S Orchard*** Mission**** Mission**** Five Star A/S Mission**** A/S A/S**&****	\$31.02 \$56.84 \$35.15 N/B \$22.32 \$34.58 \$34.04 \$20.98 \$20.29 N/B \$37.28 \$9.63 \$16.49 \$19.55	\$ 446.00 \$1,551.00 \$1,136.80 \$703.00 \$17,856.00 \$27,664.00 \$1,702.00 \$3,404.00 \$6,294.00 \$7,704.00 \$3,910.00 \$3,910.00	J & J \$ 22.48 N/B N/B N/B N/B A/S \$ 28.57 N/B N/B N/B N/B Dole \$ 34.03 A/S \$ 20.45 N/B N/B N/B N/B N/B N/B N/B N/	\$ 1,142.80 \$ 1,142.80 \$ 10,209.00 \$ 6,135.00	A/S A/S A/S A/S Sys Cls Sys Cls Sys Cls Sys Cls Sys Cls A/S Sys Cls A/S A/S A/S A/S A/S A/S A/S A/	\$ 24.89 \$ 26.53 \$ 51.54 \$ 33.68 N/B \$ 26.39 \$ 33.55 \$ 32.93 \$ 30.67 \$ 20.88 \$ 23.20 \$ 33.12 \$ 38.82 \$ 11.53 \$ 17.32 \$ 17.79 Not Awarded	\$ 0.00 \$ 1,326.50 \$ 1,030.80 \$ 673.60 \$ 21,112.00 \$ 26,840.00 \$ 1,646.50 \$ 3,067.00 \$ 6,264.00 \$ 99.36 \$ 38,820.00 \$ 9,224.00 \$ 51,960.00 \$ 3,558.00	\$ 23.93 \$ 478.1 \$ 31.56 \$ 26,321.1 \$ 59.13 \$ 49,314.1 N/B \$ 30.27 \$ 25,245.1 N/B	500 J & J	\$ 22.50 \$ 31.37 \$ 57.48 \$ 34.78 N/B N/B N/B N/B N/B \$ 34.43 \$ 21.30 N/B N/B \$ 10.29 \$ 17.44 \$ 19.51 Not Awarded N/B	\$ 450.00 \$ 1,568.50 \$ 1,149.60 \$ 695.60 \$ 10,329.00 \$ 6,390.00 \$ 8,232.00 \$ 52,320.00	N	N/B		\$ 21.67 N/A N/A N/A N/A \$ 32.38 \$ 12.43 \$ 30.96 \$ 31.37 \$ 19.72 \$ 18.91 N/A \$ 36.57 \$ 9.70 N/A	\$ 433.40 N/A N/A N/A N/A \$ 25,904.00 \$ 9,944.00 \$ 1,548.00 \$ 3,137.00 \$ 5,673.00 N/A \$ 36,570.00 N/A N/A N/A N/A Not Awa N/A	\$ 0.63 \$ 26.53 \$ 51.54 \$ 33.68 \$ 28.57 -\$ 5.99 \$ 21.12 \$ 1.97 -\$ 0.70 \$ 1.16 \$ 1.38 \$ 33.12 \$ 2.25 \$ 1.83 \$ 16.49 \$ 17.79 rded \$ 19.49	\$1,326.50 \$1,030.80 \$673.60 \$1,142.80 \$16,896.00 \$16,896.00 \$98.50 -\$70.00 \$348.00 \$412.50 \$99.36 \$2,250.00 \$1,464.00 \$3,558.00
48 Crispito, Chick/Vcheese, WG, Tyson 49 Sausage Roll, WG, Double B Foods 50 AppleSauce 51 Fruit Mix 52 Peaches, Diced 53 Pears, Diced 54 Pineapple, Tidbits (USA Only) 55 Whole Fruit Froze Juice Bars, J & J 56 Potatoes, Yam, Fancy Cut 57 Apricots 58 Yogurt, Trix (Yoplait) 59 Fruit Bowl, Dole 60 Yogurt, GoGurt, Yoplait 61 Fruit Bowl, Orchard Naturals 62 Fruit Cup w/Gel, Dole 63 Craisins, Ocean Spray	144/Cs 72/cs 60/3 ox 6/#10 6/#10 6/#10 6/#10 100/2.0 oz 6/#10 6/#10 36/6.75 36/4 Oz 64/2.25 oz 48/4 oz 4.3 oz 200/1.16 oz	800 50 100 300 300 3 1,000 800 3,000 200 200 100 600	A/S A/S A/S Orchard*** Mission**** Orchard*** Five Star A/S Mission**** A/S A/S*** A/S***	\$31.02 \$56.84 \$35.15 N/B \$22.32 \$34.58 \$34.04 \$20.98 \$20.29 N/B \$37.28 \$9.63 \$16.49 \$19.55 Not Awarded \$19.49	\$ 446.00 \$ 1,551.00 \$ 1,136.80 \$ 703.00 \$ 17,856.00 \$ 27,664.00 \$ 1,702.00 \$ 3,404.00 \$ 6,294.00 \$ 6,085.50 \$ 37,280.00 \$ 7,704.00 \$ 3,910.00 \$ 1,949.00 \$ 28,218.00	J & J \$ 22.48 N/B N/B N/B N/B N/B A/S \$ 28.57 N/B N/B N/B N/B Dole \$ 34.03 A/S \$ 20.45 N/B N/B N/B N/B N/B N/B N/B N/	\$ 1,142.80 \$ 1,142.80 \$ 10,209.00 \$ 6,135.00	A/S A/S A/S A/S Sys Cls Sys Cls Sys Cls Sys Cls A/S Sys Cls A/S A/S A/S A/S A/S A/S A/S	\$ 24.89 \$ 26.53 \$ 51.54 \$ 33.68 N/B \$ 26.39 \$ 33.55 \$ 32.93 \$ 30.67 \$ 20.88 \$ 23.20 \$ 33.12 \$ 38.82 \$ 11.53 \$ 17.32 \$ 17.79 Not Awarded \$ 21.67 \$ 44.89	\$ 0.00 \$ 1,326.50 \$ 1,030.80 \$ 673.60 \$ 21,112.00 \$ 26,840.00 \$ 1,646.50 \$ 3,067.00 \$ 6,960.00 \$ 99.36 \$ 38,820.00 \$ 9,224.00 \$ 51,960.00 \$ 3,558.00 \$ 2,167.00	\$ 23.93	50 J & J 50 J & J 50 J & J 50 A/S A/S A/S 18 Dole 50 J & J 52 Dannon Dole (Avg Price) A/S	\$ 22.50 \$ 31.37 \$ 57.48 \$ 34.78 N/B N/B N/B N/B N/B \$ 34.43 \$ 21.30 N/B N/B \$ 10.29 \$ 17.44 \$ 19.51 Not Awarded N/B N/B N/B	\$ 450.00 \$ 1,568.50 \$ 1,149.60 \$ 695.60 \$ 10,329.00 \$ 6,390.00 \$ 8,232.00 \$ 52,320.00	N	N/B		\$ 21.67 N/A N/A N/A N/A \$ 32.38 \$ 12.43 \$ 30.96 \$ 31.37 \$ 19.72 \$ 18.91 N/A \$ 36.57 \$ 9.70 N/A N/A	\$ 433.40 N/A N/A N/A N/A N/A \$ 25,904.00 \$ 9,944.00 \$ 1,548.00 \$ 3,137.00 \$ 5,673.00 N/A \$ 36,570.00 N/A N/A N/A Not Awa N/A N/A	\$ 0.63 \$ 26.53 \$ 51.54 \$ 33.68 \$ 28.57 -\$ 5.99 \$ 21.12 \$ 1.97 -\$ 0.70 \$ 1.16 \$ 1.38 \$ 33.12 \$ 2.25 \$ 1.83 \$ 16.49 \$ 17.79 rded \$ 19.49 \$ 44.89	\$1,326.50 \$1,030.80 \$673.60 \$1,142.80 \$1,6,896.00 \$16,896.00 \$1,406.00 \$3,48.00 \$412.50 \$99.36 \$2,250.00 \$1,464.00 \$49,470.00 \$3,558.00
48 Crispito, Chick/Vcheese, WG, Tyson 49 Sausage Roll, WG, Double B Foods 50 AppleSauce 51 Fruit Mix 52 Peaches, Diced 53 Pears, Diced 54 Pineapple, Tidbits (USA Only) 55 Whole Fruit Froze Juice Bars, J & J 56 Potatoes, Yam, Fancy Cut 57 Apricots 58 Yogurt, Trix (Yoplait) 59 Fruit Bowl, Dole 60 Yogurt, GoGurt, Yoplait 61 Fruit Bowl, Orchard Naturals 62 Fruit Cup w/Gel, Dole 63 Craisins, Ocean Spray 64 Juice, Apple & Eve	144/Cs 72/cs 60/3 ox 6/#10 6/#10 6/#10 6/#10 100/2.0 oz 6/#10 6/#10 36/6.75 36/4 Oz 64/2.25 oz 48/4 oz 4.3 oz 200/1.16 oz 36/6.75 oz	800 50 100 300 300 3 1,000 800 3,000 200 200	A/S A/S A/S Orchard*** Mission**** Orchard*** Five Star A/S Mission**** A/S A/S A/S A/S A/S A/S A/S	\$31.02 \$56.84 \$35.15 N/B \$22.32 \$34.58 \$34.04 \$34.04 \$20.98 \$20.29 N/B \$37.28 \$9.63 \$16.49 \$19.55 Not Awarded \$19.49 \$47.03	\$446.00 \$1,551.00 \$1,136.80 \$703.00 \$17,856.00 \$27,664.00 \$1,702.00 \$3,404.00 \$6,294.00 \$7,704.00 \$49,470.00 \$3,910.00 \$1,949.00 \$58,218.00 \$58,260.00	J & J \$ 22.48 N/B N/B N/B N/B N/B A/S \$ 28.57 N/B N/B N/B N/B Dole \$ 34.03 A/S \$ 20.45 N/B N/B N/B N/B N/B N/B N/B N/	\$ 1,142.80 \$ 1,142.80 \$ 10,209.00 \$ 6,135.00	A/S A/S A/S A/S Sys Cls Sys Cls Sys Cls Sys Cls A/S Sys Cls A/S A/S A/S A/S A/S A/S A/S	\$ 24.89 \$ 26.53 \$ 51.54 \$ 33.68 N/B \$ 26.39 \$ 33.55 \$ 32.93 \$ 30.67 \$ 20.88 \$ 23.20 \$ 33.12 \$ 38.82 \$ 11.53 \$ 17.32 \$ 17.79 Not Awarded \$ 21.67 \$ 44.89 \$ 9.44	\$ 0.00 \$ 1,326.50 \$ 1,030.80 \$ 673.60 \$ 21,112.00 \$ 26,840.00 \$ 1,646.50 \$ 3,067.00 \$ 6,264.00 \$ 99.36 \$ 38,820.00 \$ 9,224.00 \$ 51,960.00 \$ 3,558.00 \$ 2,167.00 \$ 26,934.00 \$ 56,640.00	\$ 23.93 \$ 478.1 \$ 31.56 \$ 26,321.1 \$ 59.13 \$ 49,314.1 N/B \$ 30.27 \$ 25,245.1 N/B	500 J & J 504 A/S 42 A/S 42 A/S 18 Dole 500 J & J 52 Dannon Dole (Avg Price) A/S 58 500	\$ 22.50 \$ 31.37 \$ 57.48 \$ 34.78 N/B N/B N/B N/B N/B \$ 34.43 \$ 21.30 N/B \$ 10.29 \$ 17.44 \$ 19.51 Not Awarded N/B N/B N/B N/B	\$ 450.00 \$ 1,568.50 \$ 1,149.60 \$ 695.60 \$ 10,329.00 \$ 6,390.00 \$ 52,320.00 \$ 3,902.00	N	N/B		\$ 21.67 N/A N/A N/A N/A N/A \$ 32.38 \$ 12.43 \$ 30.96 \$ 31.37 \$ 19.72 \$ 18.91 N/A \$ 36.57 \$ 9.70 N/A N/A	\$433.40 N/A N/A N/A N/A N/A \$25,904.00 \$9,944.00 \$1,548.00 \$3,137.00 \$5,916.00 \$7,760.00 N/A N/A N/A Not Awa N/A N/A \$56,520.00	\$ 0.63 \$ 26.53 \$ 51.54 \$ 33.68 \$ 28.57 -\$ 5.99 \$ 21.12 \$ 1.97 -\$ 0.70 \$ 1.16 \$ 1.38 \$ 33.12 \$ 2.25 \$ 1.83 \$ 16.49 \$ 17.79 rded \$ 19.49 \$ 44.89 \$ 0.02	\$1,326.50 \$1,030.80 \$673.60 \$1,142.80 \$1,6,896.00 \$16,896.00 \$348.00 \$412.50 \$99.36 \$2,250.00 \$1,464.00 \$49,470.00 \$3,558.00 \$1,949.00 \$1,949.00 \$10,000 \$120.00
48 Crispito, Chick/Vcheese, WG, Tyson 49 Sausage Roll, WG, Double B Foods 50 AppleSauce 51 Fruit Mix 52 Peaches, Diced 53 Pears, Diced 54 Pineapple, Tidbits (USA Only) 55 Whole Fruit Froze Juice Bars, J & J 56 Potatoes, Yam, Fancy Cut 57 Apricots 58 Yogurt, Trix (Yoplait) 59 Fruit Bowl, Dole 60 Yogurt, GoGurt, Yoplait 61 Fruit Bowl, Orchard Naturals 62 Fruit Cup w/Gel, Dole 63 Craisins, Ocean Spray 64 Juice, Apple & Eve 65 Potatoes, Fries, Sweet Potatos, Simplot	144/Cs 72/cs 60/3 ox 6/#10 6/#10 6/#10 6/#10 100/2.0 oz 6/#10 6/#10 36/6.75 36/4 Oz 64/2.25 oz 48/4 oz 4.3 oz 200/1.16 oz 36/6.75 oz 6/2.5 oz	800 50 100 300 300 3 1,000 800 3,000 200 200 100 600	A/S A/S A/S Orchard*** Mission**** Five Star A/S Mission**** A/S A/S A/S A/S A/S A/S	\$31.02 \$56.84 \$35.15 N/B \$22.32 \$34.58 \$34.04 \$32.09 \$20.29 N/B \$37.28 \$9.63 \$16.49 \$19.55 Not Awarded \$19.49 \$47.03 \$9.71 \$18.75	\$ 446.00 \$ 1,551.00 \$ 1,136.80 \$ 703.00 \$ 17,856.00 \$ 27,664.00 \$ 1,702.00 \$ 3,404.00 \$ 6,294.00 \$ 6,085.50 \$ 37,280.00 \$ 7,704.00 \$ 3,910.00 \$ 1,949.00 \$ 1,500.00 \$ 1,500.00	J & J \$ 22.48 N/B N/B N/B N/B N/B N/B N/B N/	\$ 1,142.80 \$ 1,142.80 \$ 10,209.00 \$ 6,135.00	A/S A/S A/S A/S Sys Cls Sys Cls Sys Cls Sys Cls A/S A/S A/S A/S A/S A/S A/S A/	\$ 24.89 \$ 26.53 \$ 51.54 \$ 33.68 N/B \$ 26.39 \$ 33.55 \$ 32.93 \$ 30.67 \$ 20.88 \$ 23.20 \$ 33.12 \$ 38.82 \$ 11.53 \$ 17.32 \$ 17.79 Not Awarded \$ 21.67 \$ 44.89 \$ 9.44 \$ 18.18	\$ 0.00 \$ 1,326.50 \$ 1,030.80 \$ 673.60 \$ 21,112.00 \$ 26,840.00 \$ 1,646.50 \$ 3,067.00 \$ 6,264.00 \$ 99.36 \$ 38,820.00 \$ 9,224.00 \$ 51,960.00 \$ 2,167.00 \$ 26,934.00 \$ 1,454.40	\$ 23.93 \$ 478.1 \$ 31.56 \$ 26,321.1 \$ 59.13 \$ 49,314.1 N/B \$ 30.27 \$ 25,245.1 N/B	500 J & J 504 A/S 504 A/S 505 A/S 506 A/S 507 A/S 508 A/S 509 A/S 509 A/S 500 A/S 500 A/S 500 A/S 500 A/S	\$ 22.50 \$ 31.37 \$ 57.48 \$ 34.78 N/B N/B N/B N/B N/B \$ 10.29 \$ 17.44 \$ 19.51 Not Awarded N/B	\$ 450.00 \$1,568.50 \$1,149.60 \$ 695.60 \$10,329.00 \$6,390.00 \$52,320.00 \$3,902.00	N	N/B		\$ 21.67 N/A N/A N/A N/A N/A \$ 32.38 \$ 12.43 \$ 30.96 \$ 31.37 \$ 19.72 \$ 18.91 N/A \$ 36.57 \$ 9.70 N/A N/A	\$ 433.40 N/A N/A N/A N/A N/A \$ 25,904.00 \$ 9,944.00 \$ 1,548.00 \$ 3,137.00 \$ 5,916.00 \$ 7,760.00 N/A N/A Not Awa N/A N/A N/A N/A N/A N/A N/A N/	\$ 0.63 \$ 26.53 \$ 51.54 \$ 33.68 \$ 28.57 -\$ 5.99 \$ 21.12 \$ 1.97 -\$ 0.70 \$ 11.16 \$ 13.8 \$ 33.12 \$ 2.25 \$ 1.83 \$ 16.49 \$ 17.79 rded \$ 19.49 \$ 44.89 \$ 0.02 \$ 18.18	\$1,326.50 \$1,030.80 \$673.60 \$1,142.80 \$1,6,896.00 \$16,896.00 \$348.00 \$412.50 \$99.36 \$2,250.00 \$1,464.00 \$3,558.00 \$1,949.00 \$1,949.00 \$1,454.40
48 Crispito, Chick/Vcheese, WG, Tyson 49 Sausage Roll, WG, Double B Foods 50 AppleSauce 51 Fruit Mix 52 Peaches, Diced 53 Pears, Diced 54 Pineapple, Tidbits (USA Only) 55 Whole Fruit Froze Juice Bars, J & J 56 Potatoes, Yam, Fancy Cut 57 Apricots 58 Yogurt, Trix (Yoplait) 59 Fruit Bowl, Dole 60 Yogurt, GoGurt, Yoplait 61 Fruit Bowl, Orchard Naturals 62 Fruit Cup w/Gel, Dole 63 Craisins, Ocean Spray 64 Juice, Apple & Eve 65 Potatoes, Fries, Sweet Potatos, Simplot 66 Potatoes, Fries, Crinkle Cut, Simplot	144/Cs 72/cs 60/3 ox 6/#10 6/#10 6/#10 6/#10 100/2.0 oz 6/#10 6/#10 36/6.75 36/4 Oz 64/2.25 oz 48/4 oz 4.3 oz 200/1.16 oz 36/6.75 oz 6/2.5 oz 6/2.5 oz	800 50 100 300 300 300 800 200 200 100 6,000 80 600	A/S A/S A/S Orchard*** Mission**** Five Star A/S Mission**** A/S A/S A/S A/S A/S A/S A/S	\$31.02 \$56.84 \$35.15 N/B \$22.32 \$34.58 \$34.04 \$20.98 \$20.29 N/B \$37.28 \$9.63 \$16.49 \$19.55 Not Awarded \$19.49 \$47.03 \$9.71 \$18.75 \$13.38	\$ 446.00 \$ 1,551.00 \$ 1,136.80 \$ 703.00 \$ 17,856.00 \$ 27,664.00 \$ 1,702.00 \$ 3,404.00 \$ 6,294.00 \$ 6,085.50 \$ 37,280.00 \$ 7,704.00 \$ 3,910.00 \$ 1,949.00 \$ 1,500.00 \$ 1,500.00 \$ 802.80	J & J \$ 22.48 N/B N/B N/B N/B N/B N/B N/B N/	\$ 449.60 \$ 1,142.80 \$ 10,209.00 \$ 6,135.00 \$ 51,270.00	A/S A/S A/S A/S Sys Cls Sys Cls Sys Cls Sys Cls A/S Sys Cls A/S A/S A/S A/S A/S A/S A/S A/	\$ 24.89 \$ 26.53 \$ 51.54 \$ 33.68 N/B \$ 26.39 \$ 33.55 \$ 32.93 \$ 30.67 \$ 20.88 \$ 23.20 \$ 33.12 \$ 38.82 \$ 11.53 \$ 17.32 \$ 17.79 Not Awarded \$ 21.67 \$ 44.89 \$ 9.44 \$ 18.18 \$ 18.72	\$ 0.00 \$ 1,326.50 \$ 1,030.80 \$ 673.60 \$ 21,112.00 \$ 26,840.00 \$ 1,646.50 \$ 3,067.00 \$ 6,264.00 \$ 99.36 \$ 38,820.00 \$ 9,224.00 \$ 51,960.00 \$ 2,167.00 \$ 26,934.00 \$ 1,454.40 \$ 1,123.20	\$ 23.93 \$ 478.4 \$ 31.56 \$ 26,321.4 \$ 59.13 \$ 49,314.4 \$ N/B \$ 30.27 \$ 25,245.5 \$ N/B \$ 10.40 \$ 62,400.1 \$ 18.73 \$ 15,620.1 \$ 18.91 \$ 15,770.1	Dole Dannon Dole (Avg Price) A/S Dannon Dole (Avg Price) A/S A/S A/S A/S A/S A/S A/S A/S	\$ 22.50 \$ 31.37 \$ 57.48 \$ 34.78 N/B N/B N/B N/B N/B N/B \$ 34.43 \$ 21.30 N/B N/B \$ 10.29 \$ 17.44 \$ 19.51 Not Awarded N/B	\$ 450.00 \$ 1,568.50 \$ 1,149.60 \$ 695.60 \$ 10,329.00 \$ 6,390.00 \$ 52,320.00 \$ 3,902.00	N	N/B		\$ 21.67 N/A N/A N/A N/A N/A \$ 32.38 \$ 12.43 \$ 30.96 \$ 31.37 \$ 19.72 \$ 18.91 N/A \$ 36.57 \$ 9.70 N/A N/A N/A	\$ 433.40 N/A N/A N/A N/A N/A \$ 25,904.00 \$ 9,944.00 \$ 1,548.00 \$ 3,137.00 \$ 5,916.00 \$ 7,760.00 N/A N/A Not Awa N/A N/A N/A N/A N/A N/A N/A N/	\$ 0.63 \$ 26.53 \$ 51.54 \$ 33.68 \$ 28.57 -\$ 5.99 \$ 21.12 \$ 1.97 -\$ 0.70 \$ 11.16 \$ 13.8 \$ 33.12 \$ 2.25 \$ 1.83 \$ 16.49 \$ 17.79 rded \$ 19.49 \$ 44.89 \$ 0.02 \$ 18.18 \$ 13.38	\$1,326.50 \$1,030.80 \$673.60 \$1,142.80 \$16,896.00 \$16,896.00 \$348.00 \$412.50 \$99.36 \$2,250.00 \$1,464.00 \$3,558.00 \$1,949.00 \$1,949.00 \$1,454.40 \$802.80
48 Crispito, Chick/Vcheese, WG, Tyson 49 Sausage Roll, WG, Double B Foods 50 AppleSauce 51 Fruit Mix 52 Peaches, Diced 53 Pears, Diced 54 Pineapple, Tidbits (USA Only) 55 Whole Fruit Froze Juice Bars, J & J 56 Potatoes, Yam, Fancy Cut 57 Apricots 58 Yogurt, Trix (Yoplait) 59 Fruit Bowl, Dole 60 Yogurt, GoGurt, Yoplait 61 Fruit Cup w/Gel, Dole 63 Craisins, Ocean Spray 64 Juice, Apple & Eve 65 Potatoes, Fries, Sweet Potatos, Simplot	144/Cs 72/cs 60/3 ox 6/#10 6/#10 6/#10 6/#10 100/2.0 oz 6/#10 6/#10 36/6.75 36/4 Oz 64/2.25 oz 48/4 oz 4.3 oz 200/1.16 oz 36/6.75 oz 6/2.5 oz	800 50 100 300 300 3 1,000 800 3,000 200 200 100 600	A/S A/S A/S Orchard*** Mission**** Five Star A/S Mission**** A/S A/S A/S A/S A/S A/S A/S	\$31.02 \$56.84 \$35.15 N/B \$22.32 \$34.58 \$34.04 \$20.98 \$20.29 N/B \$37.28 \$9.63 \$16.49 \$19.55 Not Awarded \$19.49 \$47.03 \$9.71 \$18.75 \$13.38	\$ 446.00 \$ 1,551.00 \$ 1,136.80 \$ 703.00 \$ 17,856.00 \$ 27,664.00 \$ 1,702.00 \$ 3,404.00 \$ 6,294.00 \$ 6,085.50 \$ 37,280.00 \$ 7,704.00 \$ 3,910.00 \$ 1,949.00 \$ 1,500.00 \$ 1,500.00	J & J \$ 22.48 N/B N/B N/B N/B N/B N/B N/B N/	\$ 1,142.80 \$ 1,142.80 \$ 10,209.00 \$ 6,135.00	A/S A/S A/S A/S Sys Cls Sys Cls Sys Cls Sys Cls A/S A/S A/S A/S A/S A/S A/S A/	\$ 24.89 \$ 26.53 \$ 51.54 \$ 33.68 N/B \$ 26.39 \$ 33.55 \$ 32.93 \$ 30.67 \$ 20.88 \$ 23.20 \$ 33.12 \$ 38.82 \$ 11.53 \$ 17.32 \$ 17.79 Not Awarded \$ 21.67 \$ 44.89 \$ 9.44 \$ 18.18 \$ 18.72	\$ 0.00 \$ 1,326.50 \$ 1,030.80 \$ 673.60 \$ 21,112.00 \$ 26,840.00 \$ 1,646.50 \$ 3,067.00 \$ 6,264.00 \$ 99.36 \$ 38,820.00 \$ 9,224.00 \$ 51,960.00 \$ 2,167.00 \$ 26,934.00 \$ 1,454.40	\$ 23.93 \$ 478.1 \$ 31.56 \$ 26,321.1 \$ 59.13 \$ 49,314.1 N/B \$ 30.27 \$ 25,245.1 N/B	Dole Dannon Dole (Avg Price) A/S Dannon Dole (Avg Price) A/S A/S A/S A/S A/S A/S A/S A/S	\$ 22.50 \$ 31.37 \$ 57.48 \$ 34.78 N/B N/B N/B N/B N/B \$ 10.29 \$ 17.44 \$ 19.51 Not Awarded N/B	\$ 450.00 \$1,568.50 \$1,149.60 \$ 695.60 \$10,329.00 \$6,390.00 \$52,320.00 \$3,902.00	N	N/B		\$ 21.67 N/A N/A N/A N/A N/A \$ 32.38 \$ 12.43 \$ 30.96 \$ 31.37 \$ 19.72 \$ 18.91 N/A \$ 36.57 \$ 9.70 N/A N/A N/A	\$ 433.40 N/A N/A N/A N/A N/A \$ 25,904.00 \$ 9,944.00 \$ 1,548.00 \$ 3,137.00 \$ 5,916.00 \$ 7,760.00 N/A N/A Not Awa N/A N/A N/A N/A N/A N/A N/A N/	\$ 0.63 \$ 26.53 \$ 51.54 \$ 33.68 \$ 28.57 -\$ 5.99 \$ 21.12 \$ 1.97 -\$ 0.70 \$ 11.16 \$ 13.8 \$ 33.12 \$ 2.25 \$ 1.83 \$ 16.49 \$ 17.79 rded \$ 19.49 \$ 44.89 \$ 0.02 \$ 18.18	\$1,326.50 \$1,030.80 \$673.60 \$1,142.80 \$1,6896.00 \$16,896.00 \$348.00 \$412.50 \$99.36 \$2,250.00 \$1,464.00 \$3,558.00 \$1,949.00 \$1,949.00 \$1,454.40 \$120.00 \$1,454.40 \$802.80

	Su	ıb Totals All Items		\$ 693,746.80	\$ 557,739.60	\$ 685,160.76	\$ 782,468.28	\$ 254,247.20	\$ 3,466.50	\$ 544,669.60	\$ 148,618.06
				\$ 131,580.50	\$ 9,694.80	\$ 528,655.86	\$ 7,468.40	\$ 14,159.60	\$ 1,728.50		
Т	otals All Items Awa	rded	*Minimum Order								
			**Market								
			***Alternate Bid								
			****Special Order								
			****Avg Price								
R	ecommendations:										
	anielsen Co:	16 Items for a total of	\$ 131,580.50		Some Items Awarded Even Though P	rices Are Higher Due To Inferior Products (Or Service In The Past.				
S	chool Lunch:	3 Items for a total of	\$ 9,694.80								
S	ysco Foods	24 Items for a total of	\$ 528,655.86								
G	old Star Foods	2 Items for a total of	\$ 7,468.40								

Grand Totals From All Vendors

Valley Food Svc 6 Items for a total of La Tapatia Tortilleria: 2 Items for a total of

A/S = Bid As Specified

Notation: Shaded designates the vendor that received the bid on that item

\$ 14,159.60

\$ 1,728.50 \$ 693,287.66

		Bid #060)414/1 20	014-2015	ı			T			11											
	cc	OMPANY NAM	1E		Danielson			School Lunch			Sysco			Gold Star	,	Valle	ey Food Sei	rvice		Prior Bid Pricing	j (8/01/13-7/31/	14)
No.	DESCRIPTION	Pack	Usage	Pack	Price	Bid	Pack	Price	Bid	Pack	Price	Bid	Pack	Price	Bid	Pack	Price	Bid	Price	Price	Case Price	Total
1	Corndogs (Foster Farm)	96/4 oz	2,000		\$ 41.67	\$ 83,340.00		N/B		A/S	\$ 40.62	\$ 81,240.00		\$ 45.78	\$ 91,560.00	A/S	\$41.68	\$ 83,360.00	\$ 43.02	\$ 86,040.00	-\$ 2.40	-\$ 4,800.00
2	Corndogs (Foster Farm)	Bulk	1,900	FF 72/4 Oz	\$ 25.00	\$ 47,500.00		N/B		Sys Cls	\$ 35.07	\$ 66,633.00		\$ 27.47	\$ 52,193.00	FF 95150	\$ 25.01	\$ 47,519.00	N/A	N/A	\$ 25.00	\$ 47,500.00
3	Franks, All Beef Angus (8x1, 6") (Miller)	2/5#	80	A/S Per #	\$ 3.59	\$ 2,872.00		N/B		A/S	\$ 37.68	\$ 3,014.40		\$ 31.79	\$ 2,543.20		N/B		N/A	N/A	\$ 31.79	\$ 2,543.20
4	Burrito, Bkft, Egg & Tky Sausage (Los Cabos)	72/2.5 oz	300	A/S	\$ 32.50	\$ 9,750.00	A/S	\$ 32.54	\$ 9,762.00	A/S	\$ 33.22	\$ 9,966.00	Less PTV	\$ 36.49	\$ 10,947.00	A/S	\$ 34.05	\$ 10,215.00	\$ 31.98	\$ 9,594.00	\$ 0.52	\$ 156.00
5	Burrito, Bkft, Egg & Tky Sausage (Los Cabos)	Bulk	60	Cabos 72/2.5 oz	\$ 32.05	\$ 1,923.00	Cabos 72/2.5	\$ 32.54	\$ 1,952.40	Jose Ole	\$ 36.53	\$ 2,191.80		N/B			N/B		N/A	N/A	\$ 32.05	\$ 1,923.00
6	Burrito, Xtreme (Cabo Primo)	96/5.2 oz	3,000		\$ 51.64	\$ 154,920.00	A/S	\$ 51.89	\$ 155,670.00	Cabo Prm	\$ 53.68	\$ 161,040.00	Less PTV	\$ 60.82	\$ 182,460.00	Los Cabos	\$53.26	\$ 159,780.00	\$ 50.13	\$ 150,390.00	\$ 1.51	\$ 4,530.00
7	Burrito, Macho Chili Cheese (Cabo Primo)	96/5.5 oz	300	A/S	\$ 71.63	\$ 21,489.00	A/S	\$ 71.26	\$ 21,378.00	Cabo Prm	\$ 72.17	\$ 21,651.00	Less PTV	\$ 81.77	\$ 24,531.00	Cabo Primo	\$74.40	\$ 22,320.00	\$ 71.60	\$ 21,480.00	-\$ 0.34	-\$ 102.00
8	Franks, Turkey (8x1, 6 in) (Valchris)	10#	900	N	Not Awarded			Not Awarded			Not Awarde	ed		Not Awarde	ed		Not Awarded	t		Not A	warded	
9	Burrito, Chicken & Cheese (Cabo Primo)	80/9.25 oz	900	A/S	\$ 73.66	\$ 66,294.00	A/S	\$ 73.53	\$ 66,177.00	Los Cabo	\$ 74.35	\$ 66,915.00	Less PTV	\$ 84.23	\$ 75,807.00	Cabo Primo	\$74.68	\$ 67,212.00	\$ 72.76	\$ 65,484.00	\$ 0.77	\$ 693.00
10	Fish, Rainbow Trout Melts (Clear Spring)	45/3.6 oz	1000	A/S Pe #	\$ 2.40	\$ 24,000.00		N/B		A/S	\$ 23.79	\$ 23,790.00		\$ 26.13	\$ 26,130.00	A/S	\$24.04	\$ 24,040.00	\$ 22.04	\$ 22,040.00	\$ 1.75	\$ 1,750.00
11	Fish, Crunchy Breaded Hidden Trasures	160/1 oz	500	Trident Per #	\$ 1.87	\$ 9,350.00		N/B		A/S	\$ 18.76	\$ 9,380.00		\$ 20.23	\$ 10,115.00	A/S	\$18.62	\$ 9,310.00	\$ 18.70	\$ 9,350.00	-\$ 0.08	-\$ 40.00
12	Poultry, Whole Filet, Hot 'N Spicy (Tyson)	210/2.35 oz	60	N	Not Awarded			Not Awarded			Not Awarde	ed		Not Awarde	ed		Not Awarded	d		Not A	warded	
13	Poultry, Bone-In Drumstick (Tyson)	103/3 oz	80	N	Not Awarded			Not Awarded			Not Awarde	ed		Not Awarde	ed		Not Awarded	d		Not A	warded	
14	Poultry, Chick Breast Fillet w/Grill Mark (Gold Kist)	106/3 oz	80	Gold Kist **	\$ 2.19	\$ 175.20	A/S	\$ 65.48	\$ 5,238.40	A/S	\$ 82.57	\$ 6,605.60	Plus FFS 3.50	\$ 60.00	\$ 4,800.00		N/B		N/A	N/A	\$ 60.00	\$ 4,800.00
15	Poultry, Chick Breast Fillet, Hot 'N Spicy (Tyson)	120/4 oz	80	Gold Kist **	\$ 2.79	\$ 223.20	A/S	\$ 69.49	\$ 5,559.20	A/S	\$ 90.80	\$ 7,264.00	Plus FFS 3.50	\$ 63.60	\$ 5,088.00		N/B		N/A	N/A	\$ 63.60	\$ 5,088.00
16	Poultry, Sweet Asian Chick Sausage (Nana Flo)	80/2 oz	50	N	Not Awarded			Not Awarded			Not Awarde	ed		Not Awarde	ed		Not Awarded	d		Not A	warded	
17	Poultry, Orange Chick, Stir Fry (Minh)	240/2.8 oz	50	A/S *	\$ 166.69	\$ 8,334.50	A/S	\$ 166.33	\$ 8,316.50	Lings	\$ 142.95	\$ 7,147.50	Less PTV	\$ 177.91	\$ 8,895.50	A/S	\$ 166.32	\$ 8,316.00	N/A	N/A	\$ 166.33	\$ 8,316.50
18	Pizza, Stuffed Crust Cheese (Gilardi)	72/5.46 oz	60	١	Not Awarded			Not Awarded			Not Award	ed		Not Awarde	ed		Not Awarded	d		Not A	warded	
19	Burrito, Beef & Bean (Ruiz)	50/5.78 oz	100	A/S *	\$ 26.45	\$ 2,645.00		N/B		A/S	\$ 25.64	\$ 2,564.00		\$ 29.98	\$ 2,998.00	A/S	\$ 26.19	\$ 2,619.00	N/A	N/A	\$ 25.64	\$ 2,564.00
20	Taco, Bkft, Egg & Cheese (Ruiz)	50/2.5 oz	80	A/S *	\$ 21.27	\$ 1,701.60		N/B		El Mntry	\$ 20.62	\$ 1,649.60		N/B		A/S	\$ 21.06	\$ 1,684.80	N/A	N/A	\$ 20.62	\$ 1,649.60
21	Tamale, Beef (Ruiz)	l oz	50	Ruis 36/4.5 ***	\$ 24.72	\$ 1,236.00		N/B		A/S	\$ 26.15	\$ 1,307.50		N/B		A/S	\$ 24.45	\$ 1,222.50	N/A	N/A	\$ 24.45	\$ 1,222.50
22	Tamale, Chicken (Ruiz)	1 oz	50	Ruiz 36/4.5 ***	\$ 24.72	\$ 1,236.00		N/B		A/S	\$ 26.15	\$ 1,307.50		\$ 26.84	\$ 1,342.00	A/S	\$ 24.45	\$ 1,222.50	N/A	N/A	\$ 24.45	\$ 1,222.50
23	Ravioli, Cheese (Windsor)	2/5.2#	50	A/S *	\$ 26.74	\$ 1,337.00		N/B		Bernrdi	\$ 30.18	\$ 1,509.00		\$ 27.53	\$ 1,376.50	A/S	\$ 27.47	\$ 1,373.50	N/A	N/A	\$ 26.74	\$ 1,337.00
24	Egg Roll, Chick (Windsor)	84/3 oz	40	N	Not Awarded			Not Awarded			Not Awarde	ed		Not Awarde	ed		Not Awarded	t		Not A	warded	
25	Egg Roll, Chick, W/W (Chef's Corner)	84/3 oz	40	A/S *	\$ 44.04	\$ 1,761.60	A/S	\$ 43.33	\$ 1,733.20		N/B			\$ 46.65	\$ 1,866.00	Minh 69461	\$ 35.37	\$ 1,414.80	N/A	N/A	\$ 43.33	\$ 1,733.20
26	Vegetable Fried Rice (Minh)	5#	40	١	Not Awarded			Not Awarded			Not Awarde	ed		Not Awarde	ed		Not Awarded	t		Not A	warded	
27	Vegetable Brown Fried Rice (Chef's Corner)	6/5#	40	A/S ,*	\$ 48.24	\$ 1,929.60	A/S	\$ 47.46	\$ 1,898.40		N/B			\$ 54.97	\$ 2,198.80		N/B		N/A	N/A	\$ 47.4600	\$ 1,898.40
25a	Veggie Chow Mein (Chef's Corner)	30#/4 oz	40	N	Not Awarded			Not Awarded			Not Awarde	ed		Not Awarde	ed		Not Awarded	d		Not A	warded	
26a	Vegetable Lo Mein Noodles (Minh)	13#/6 oz	40	A/S *	\$ 30.32	\$ 1,212.80	A/S	\$ 30.82	\$ 1,232.80	A/S	\$ 30.53	\$ 1,221.20		\$ 33.87	\$ 1,354.80	A/S	\$ 31.87	\$ 1,274.80	N/A	N/A	\$ 30.8200	\$ 1,232.80
27a	Chili w/Beans (Advance Pierre)	Bulk	40	A/S *	\$ 40.87	\$ 1,634.80		N/B		Shrtys	\$ 39.63	\$ 1,585.20		N/B		A/S	\$ 41.37	\$ 1,654.80	N/A	N/A	\$ 39.6300	\$ 1,585.20
	Sub Totals All Items					\$ 444,865.30			\$ 278,917.90			\$ 477,982.30			\$ 506,205.80			\$ 444,538.70		\$ 364,378.00		\$ 86,802.90

\$ 215,430.00 \$ 110,828.80 \$ 12,431.20 \$ 11,755.00 **Totals All Items Awarded** \$ 100,735.90

Items bid w/o manufact guarantee

Notation: Shaded designates the vendor that received the bid on that item.

Recommendations:

\$ 215,430.00 \$ 100,735.90 \$ 12,431.20 Danielsen Co: 5 Items for a total of School Lunch Products: 6 Items for a total of Gold Star Foods: 3 Items for a total of Sysco Central Calif: \$ 110,828.80 \$ 11,755.00 6 Item for a total of Valley Food Service 3 Items for a total of **Grand Totals From All Vendors** \$ 451,180.90

Some Items Awarded Even Though Prices Are Higher Due To Inferior Products Or Service In The Past.

^{*} Special Order ** Commodity

^{***} Mkt Value Special Order

GENERAL SUPPORT GROCERY BID #060414/3 2014-2015

		COMPANI	/ NIABAT		Daniela an		0-1		- SUPPORT G		0					U F d Od-			IOD DID DDIG	E0 (0/4/40 7/	(0.4.(4.4))
		COMPANY	r NAME		Danielsen			ol Lunch Pro			Sysco Cer		Gold Star Foo			lley Food Servic			IOR BID PRIC	,	
No.	DESCRIPTION	Pack	Usage	Brand Pack	Case Price	Total Bid	Brand Pack	Case Price	Total Bid	Brand Pack	Case Price	Total Bid	Brand Case Pack Price	Total Bid	Brand Pack	Case Price	Total Bid	Unit Price	Total Price	Difference Case Price	Difference Total
100.	Barbecue Sauce, Packets, American	200/9 grms	200	Americana	\$ 4.49	\$ 898.00	FACK	N/B	Ыü	A/S	\$4.58	\$ 916.00	\$4.84	\$ 968.00	A/S	\$4.60	\$ 920.00	\$ 4.40	880.00	\$ 0.09	\$ 18.00
1	Mayonnaise, Indiv Packets, PPI	200/9 grms 200/9 grms	400	PPI	\$ 10.47	\$ 4,188.00		N/B		A/S	\$11.13	\$ 4,452.00	\$10.49	\$ 4.196.00	A/S	\$10.71	\$ 4.284.00	\$ 6.10	2.440.00	\$ 4.37	\$ 1,748.00
2		500/4.5 grms	100		\$ 10.47	\$ 446.00		N/B		Fly Frsh	\$3.41	. ,	\$10.49	\$ 4,196.00		\$4.49	\$ 449.00	\$ 4.37	437.00	\$ 4.37 -\$ 0.96	
3	Mustard, Indiv Packets			Americana	1	·					·	\$ 341.00		\$ 632.00	Americana	\$6.49		·	5.410.00		-\$ 96.00
4	Ranch Buttermilk Drsg Pkts, Americana	200/12 grms	1,000	Americana	\$ 6.34	\$ 6,340.00		N/B		A/S	\$5.41	\$ 5,410.00	N/B	£ 00 400 00	Americana		\$ 6,490.00	\$ 5.41	-,	\$ 1.08	\$ 1,080.00
5	Tomato Catsup, Indiv Packets, Heinz	1000/9 grms	1000 100	Heinz	\$ 14.42 \$ 29.28	\$ 14,420.00		N/B N/B		Sys Cls	\$14.06	\$ 14,060.00	\$32.10 \$35.31		A/S		\$ 14,840.00	\$ 14.43	14,430.00	-\$ 0.37	-\$ 370.0
- 6	Sauce, Enchilada, Red, Las Palmas Sauce, Korean BBQ, Chef's Corger	6/#10 1 oz	50	Las Palmas Chef's 15/2#*	\$ 29.28 \$45.85	\$ 2,928.00 \$ 2,292.50		N/B \$45.84	\$ 2,292.00	A/S	\$26.34 N/B	\$ 2,634.00	\$35.31 \$52.14	\$ 3,531.00 \$ 2,607.00	A/S	\$27.20 N/B	\$ 2,720.00	\$ 28.41 N/A	2,841.00 N/A	-\$ 2.07 \$ 45.84	-\$ 207.00 \$ 2,292.00
- /	Sauce, Norean BBQ, Cher's Corger Sauce, Sweet Chile, JTM	1 0Z	40	Cher's 15/2#*	N/B	\$ 2,292.50	A/S	\$45.84 \$45.84	\$ 2,292.00 \$ 1,833.60		N/B		\$35.63	\$ 2,607.00 \$ 1,425.20		N/B		N/A N/A	N/A	\$ 35.63	\$ 1,425.20
	Sauce, Taco, Packets, Mild, Americana	500/9 grms	500	Americana	\$ 9.56	\$ 4,780.00	A/S	\$45.64 N/B	\$ 1,033.00	PPI	\$10.91	\$ 5,455.00	\$10.22	\$ 1,425.20	A/S	\$9.71	\$ 4,855.00	\$ 9.19	4,595.00	\$ 0.37	\$ 1,425.2 \$ 185.0
	Sauce, Sweet & Sour, Minh	6#	40	Minh"s*	\$ 43.98	\$ 1,759.20	A/S	\$ 44.04	\$ 1,761.60	PPI	\$10.91 N/B	\$ 5,455.00	\$45.88	\$ 1,835.20	A/S	\$45.04	\$ 1.801.60	\$ 9.19 N/A	4,595.00 N/A	\$ 44.04	\$ 1,761.6
	Drsg, Lite	100/1 oz	40	Minn S	9 43.96 N/B	\$ 1,759.20	A/S	N/B	\$ 1,701.00	Hsblend	\$9.06	\$ 362.40	\$17.95	\$ 718.00	A/S	N/B	\$ 1,001.00	N/A	N/A	\$ 9.06	\$ 362.4
	Oatmeal, WG Rolled Oats	60/8.1 oz	40		N/B		A/S	N/B		A/S	\$30.10	\$ 1,204.00	N/B	\$ 7 10.00		N/B		N/A	N/A	\$ 30.10	\$ 1,204.0
	Sauce, Enchilada, Green, Las Palmas	12/28 oz	50	Las Palmas*	\$ 19.93	\$ 996.50		N/B		A/S	\$19.20	\$ 960.00	\$44.46	\$ 2,223.00	A/S	\$19.83	\$ 991.50	N/A	N/A	\$ 19.20	\$ 960.0
	Rice, 50/50 Brown, Cooked	4/9#	30	Las raimas	\$ 19.93 N/B	φ 990.50		N/B		WO	\$19.20 N/B	φ 900.00	\$44.46	\$ 2,223.00 \$ 494.80	A/S	\$19.83 N/B	ψ 33 1.30	N/A N/A	N/A	\$ 19.20	\$ 494.8
	Crackers, Pizza Bites, MJM	4/9# 155/1 oz	70	MJM*	\$ 28.14	\$ 1,969.80		N/B		A/S	\$27.89	\$ 1,952.30	\$24.74	\$ 2,144.80	A/S	\$27.99	\$ 1.959.30	N/A N/A	N/A	\$ 27.89	\$ 1,952.3
	Granola Bar. Nature Valley	108/1.48 oz	100	NV Ave*	\$ 41.66	\$ 4,166.00		N/B		A/S	\$38.79	\$ 1,952.30	\$44.99	\$ 4,499.00	A/S (Avg Price)	\$42.54	\$ 4,254.00	N/A	N/A	\$ 38.79	\$ 3,879.0
	Cereal Bars, General Mills	96.1.42 oz	100	GM	\$ 27.15	\$ 4,166.00		N/B		A/S	\$26.89	\$ 2,689.00	\$30.64	\$ 3,064.00	A/S (AVg Price)	\$29.00	\$ 2,900.00	\$ 26.39	2,639.00	\$ 0.50	\$ 50.00
	Pumpkin Seeds Sunrich150/1 oz	150/1 oz	50	Sunrich*	\$ 54.70	\$ 2,715.00		N/B		743	N/B	Ψ 2,003.00	\$30.04 N/B	Ψ 0,004.00	743	N/B	Ψ 2,500.00	\$ 20.39 N/A	2,039.00 N/A	\$ 54.70	\$ 2,735.00
	Sunflowe Kennel, Sunrich	150/1 oz	50	Sunrich*	\$ 26.52	\$ 1,326,00		\$ 24.94	\$ 1.247.00	Dakgaur	\$24.84	\$ 1,242.00	\$27.05	\$ 1.352.50		N/B		N/A	N/A	\$ 24.94	\$ 1,247.00
	Mini Pancakes, De Wafelbakkers	72/3 oz	200	Carmon	N/B	ψ 1,020.00	Dakota	N/B	V 1,211100	Eggo	\$28.46	\$ 5,692.00	\$30.64	\$ 6,128.00	A/S	\$29.44	\$ 5.888.00	N/A	N/A	\$ 29.44	\$ 5,888.00
	Apple Chips, Bare	40/0.53 oz	50		N/B		Banota	\$ 26.64	\$ 1.332.00	A/S	\$24.25	\$ 1,212,50	N/B	ψ 0,120.00	7,00	N/B	4 0,000.00	N/A	N/A	\$ 24.25	\$ 1,212.50
	Apple Crisps w/Cinn, Snapz	132/0.46 oz	50		lot Awarded			Not Awarded	, , , , , , , , , , , , , , , , , , , ,	710	Not Award	, ,	Not Awarded	ı		Not Awarded		14//		Awarded	Ψ 1,212.0
	Pineapple Slices, Snapz	132/0.46 oz	60		N/B			N/B			N/B	icu	\$74.77	\$ 4,486.20		N/B		N/A	N/A	\$ 74.77	\$ 4,486.20
	Soup, Hidden Healthies	128/4 oz	50		N/B		Avg Price	\$ 68.09	\$ 3,404.50		N/B		(Avg Price) \$72.07	\$ 3,603.50		N/B		N/A	N/A	\$ 68.09	\$ 3,404.50
	Cereal, Indiv, Bowl Pack, GM	96/Cs	2.000	GM	\$ 19.92	\$ 39,840.00	Avgince	N/B	Ψ 0,404.00	A/S	\$20.13	\$ 40,260.00	\$21.97	\$ 43,940.00		N/B		\$ 20.79	41.580.00	-\$ 0.87	-\$ 1,740.00
	Cereal, Cream of Wheat	12/12 Ct	20	Cream Wheat*	\$ 25.72	\$ 514.40		N/B		A/S	\$25.87	\$ 517.40	N/B	ψ 40,040.00	B&G	\$25.58	\$ 511.60	\$ 23.38	467.60	\$ 2.49	\$ 49.80
	Syrup, Packets, Americana	100/1.5 oz	200	Americana	\$ 6.57			N/B		A/S	\$7.19	\$ 1,438.00	\$7.86	\$ 1,572.00	A/S	\$6.70	\$ 1.340.00	\$ 6.57	1,314.00	\$ 0.00	\$ 0.00
	Pickle, Dill Chips, Kruger	4/1 Gal	80	Kruger	\$ 14.78	\$ 1,182.40		\$ 15.64	\$ 1,251.20	Cty Fair	\$23.83	\$ 1,906.40	\$19.91	\$ 1,592.80	A/S	\$13.33	\$ 1,066.40	\$ 14.78	1,182.40	-\$ 1.45	-\$ 116.00
	Gelatin, Various Flavors	12/24 oz	20	Royal**	\$ 30.62	\$ 612.40		N/B		Sys Cls	\$29.12	\$ 582.40	\$36.27	\$ 725.40		\$26.65	\$ 533.00	\$ 26.60	532.00	\$ 0.05	\$ 1.00
	Chips, Fun Size (Frito Lay)	120/.5 oz	40	Frito	\$ 15.70	\$ 628.00		N/B		A/S	\$15.48	\$ 619.20	\$18.80	\$ 752.00		N/B		\$ 15.31	612.40	\$ 0.17	\$ 6.80
	Cheez-It, RF, Sunshine	60/1.5 oz	200	N	lot Awarded			Not Awarded	i		Not Award	led	Not Awarded			Not Awarded			Not A	Awarded	·
32	Gold Fish (Pepperidge Farm)	300/.75 oz	1200	Peprdge Ave**	\$ 44.67	\$ 53,604.00		N/B		A/S	\$44.80	\$ 53,760.00	\$51.98	\$ 62,376.00	A/S (Avg Price)	\$45.74	\$ 54,888.00	\$ 43.51	52,212.00	\$ 1.16	\$ 1,392.0
33	Cracker, Belly Bears	200/1 oz	500	J&J	\$ 31.43	\$ 15,715.00		\$ 24.34	\$ 12,170.00	Mrs Good	\$34.59	\$ 17,295.00	\$34.22	\$ 17,110.00	A/S	\$31.34	\$ 15,670.00	\$ 30.17	15,085.00	\$ 1.17	\$ 585.0
34	Animal Snackers (Basil's)	100/1 oz	500	Bisco	\$ 10.31	\$ 5,155.00	A/S	\$ 10.44	\$ 5,220.00		N/B		\$11.10	\$ 5,550.00		N/B		\$ 10.31	5,155.00	\$ 0.00	\$ 0.00
35	Crackers, Honey Grahams (MJM)	150/09 oz	1000	MJM*	\$ 16.55	\$ 16,550.00	A/S	\$ 16.54	\$ 16,540.00	A/S	\$ 16.42	\$ 16,420.00	\$ 18.03	\$ 18,030.00	A/S	\$16.60	\$ 16,600.00	\$ 16.57	16,570.00	-\$ 0.15	-\$ 150.0
36	Grahams, Giant Vanilla Pepperidge	300/.9 oz	30	Peprdge***	\$ 43.93	\$ 1,317.90	A/S	N/B		A/S	\$42.38	\$ 1,271.40	\$47.79	\$ 1,433.70	A/S	\$44.93	\$ 1,347.90	\$ 40.13	1,203.90	\$ 2.25	\$ 67.50
37	All Sport Bites MJM	150/1 oz	80	MJM Ave	\$ 23.04	\$ 1,843.20		\$ 23.50	\$ 1,880.00	A/S	\$24.17	\$ 1,933.60	\$23.70	\$ 1,896.00	A/S	\$22.28	\$ 1,782.40	\$ 21.19	1,695.20	\$ 1.09	\$ 87.20
38	Pudding, Snack Pack, Fat Free	48/3.5 oz	3,000	Hunt's	\$ 13.91	\$ 41,730.00		N/B		A/S	\$13.99	\$ 41,970.00	\$15.21	\$ 45,630.00	A/S	\$14.00	\$ 42,000.00	\$ 13.28	39,840.00	\$ 0.63	\$ 1,890.00
39	Brownie, Fudge, LF (Buena Vista)	96/2.2 oz	20	N	lot Awarded			Not Awarded	1		Not Award	led	Not Awarded			Not Awarded				Awarded	
40	Cupcakes, Happy Birthday SuperBakery	72/1.5 oz	1800	Super Bake	\$ 24.10	\$ 43,380.00	A/S	\$ 24.54	\$ 44,172.00	A/S	\$26.23	\$ 47,214.00	\$25.24	\$ 45,432.00	A/S	\$24.59	\$ 44,262.00	\$ 23.65	42,570.00	-\$ 2.13	\$ 810.00
	Chex Snack Mix (General Mills)	60/1.75 oz	2800	GM	\$ 19.88	\$ 55,664.00	A/S	N/B		A/S	\$18.61	\$ 52,108.00	\$22.99	\$ 64,372.00	A/S	\$21.17	\$ 59,276.00	\$ 19.51	54,628.00	-\$ 0.90	-\$ 2,520.00
42	Poptart, Whole (Kellogs)	120/1.76 oz	80	Kell 120/1 oz	\$ 38.70	\$ 3,096.00		N/B		A/S	\$35.83	\$ 2,866.40	\$39.77	\$ 3,181.60	A/S	\$39.42	\$ 3,153.60	\$ 35.82	2,865.60	\$ 0.01	\$ 0.80
43	Milk, Shelf Stable, 1%	27/8 oz	20		N/B		Gosner Ave	\$8.20	\$ 164.00	Horizon*	\$23.69	\$ 473.80	(Avg Price) \$8.79	\$ 175.80		N/B		\$ 13.68	273.60	-\$ 5.48	-\$ 109.6
44	Milk, Ultra Soy, Shelf Stable Box	24/8.25 oz	100	Pearl 24/8.25 oz***	\$ 14.96	\$ 1,496.00		N/B		A/S	\$14.34	\$ 1,434.00	\$18.22	\$ 1,822.00		N/B		\$ 15.23	1,523.00	-\$ 0.89	-\$ 89.0
45	Drinks, Tropicana Juice	24/10 oz	50	Tropicana*	\$ 16.22	\$ 811.00		N/B		A/S	\$16.22	\$ 811.00	\$19.14	\$ 957.00		N/B		N/A	N/A	\$ 16.22	\$ 811.0
46	Sunflower Seed/Dried Cranberry Mix	250/2.16 oz	50		N/B		A/S	\$97.44	\$ 4,872.00	Ocnspry	\$47.59	\$ 2,379.50	N/B			N/B		N/A	N/A	\$ 97.44	\$ 4,872.0
47	Hummus, Kronos	2/4#	10		N/B			N/B		Grk spc	\$21.16	\$ 211.60	\$22.75	\$ 227.50	A/S	\$18.68	\$ 186.80	N/A	N/A	\$ 18.68	\$ 186.8
<u> </u>																					
	Sub Totals All Items																		\$ 312,981.70		\$ 41,747.80
	Totals All Itoms Awarded					\$ 107 624 00			\$ 13 7/1 10			\$105 341 60		\$ 6 406 20			\$ 31 616 60				

Totals All Items Awarded \$ 197,624.00 \$ 13,741.10 \$105,341.60 \$ 6,406.20 \$ 31,616.60

\$ 197,624.00 \$ 13,741.10 \$ 105,341.60 \$ 6,406.20 \$ 31,616.60

\$ 354,729.50

*Special Order **Market Value

***Market Value & Special Order

Recommendations:

Danielsen Co: School Lunch: 10 Items for a total of 6 Items for a total of 18 Items for a total of Sysco: Gold Star: 3 Items for a total of Valley Food Service: 7 Items for a toal of

Grand Totals From All Vendors

A/S = Bid As Specified

Notation: Shaded designates the vendor that received the bid on that item

*Market Value

Some Items Awarded Even Though Prices Are Higher Due To Inferior Products Or Service In The Past.

									ON FOOD ITE	:MS BID#	060414/4 20	14-2015											
Cı	OMPANY NA	ME		Sysco Centra			alley Food Se			cus Packag			Wallace Pkg			Form Plastics			Plastic Package	1		inum Packaç	
				Case	Total	Brand	Case	Total	Brand	Case	Total	Brand	Case	Total	Brand	Case	Total	Brand	Case	Total	Brand	Case	Total
DESCRIPTION	Pack	Usage	Pack	Price	Bid	Pack	Price	Bid	Pack	Price	Bid	Pack	Price	Bid	Pack	Price	Bid	Pack	Price	Bid	Pack	Price	Bid
1 Film Wrap, 18" X 2000'	2000'	10	Sys Cls	\$ 11.55		Reynolds	\$ 15.21	\$ 152.10	WPL	\$14.15			N/B			N/B			N/B			N/B	
2 Foil, 18" x 1,000'	1000'	5	Sysco	\$ 37.53	\$ 187.65	Reynolds	\$50.76	\$ 253.80	GTS	\$ 40.00	\$ 200.00	Wallace	\$ 27.00	\$ 135.00		N/B			N/B			N/B	
3 Foil, Pop-Up Sheets	12/200 Cs	50	Sysco	\$ 42.27		Reynolds	\$53.42	\$ 2,671.00	WPL	\$ 50.00	\$ 2,500.00		N/B			N/B			N/B			N/B	
4 Liner, Pan, 12" x 12"	1M/Cs	20	Sysco	\$ 43.99	\$ 879.80		N/B		Cougar	\$ 29.00	\$ 580.00		N/B			N/B			N/B			N/B	
5 Napkins	12/500 Cs	10	Sys Cls	\$ 49.97	\$ 499.70		N/B		Morex	\$ 31.00	\$ 310.00		N/B			N/B			N/B			N/B	
6 Bags, Saddle Bag, 8.5"	2M Cs	50	Sysco	\$ 9.15	\$ 457.50		N/B		Interplast	\$ 8.90	\$ 445.00		N/B			N/B			N/B			N/B	
7 Bag, Brown, #8	Bale	20	Sysco	\$ 8.98	\$ 3,592.00	Duro Bag	\$14.25	\$ 285.00	Cougar	\$ 38.40	\$ 768.00		N/B			N/B			N/B			N/B	
8 Gloves, Latex	Box	900	Sys Cls	\$ 33.82	\$ 8,455.00	GoldMax	\$ 2.25	\$ 2,025.00	Safety Zone	\$ 4.75	\$ 4,275.00		N/B			N/B			N/B			N/B	
9 Cup, Souffle, Plas	2500/40oz	5	Sys Rel	\$ 39.54		Dart	\$ 35.99	\$ 179.95	Dart	\$ 41.00	\$ 205.00		N/B			N/B			N/B			N/B	
10 Lid, Cup, Souffle		5	Sys Imp	\$ 29.49	\$ 7,372.50	Dart	\$ 29.12	\$ 145.60	Dart	\$ 33.00	\$ 165.00		N/B			N/B			N/B			N/B	
11 Lunch Kits (Sporks w/Spiked Straw)	1M/Cs	1,800	•	Not Awarded	t l		Not Awarded			Not Awarded			Not Awarded			Not Awarded			Not Awarded			Not Awarded	i .
12 Cup, 4 Oz, Cold	12/200	5		N/B		Dart 1M	\$ 16.42	\$ 82.10	Dart	\$ 15.00	\$ 75.00		N/B			N/A			N/B			N/A	
13 Tray, Food, 1#, Dopaco #5804	1M/Cs	50	MPK FDS	\$ 14.72			\$15.20	\$ 760.00	SQP	\$ 16.00	\$ 800.00		N/B			N/B			N/B			N/B	
14 Tray, Food 3#	1M/Cs	800	MPK FDS	\$ 14.53	\$ 11,624.00	Specialty	\$15.30	\$ 12,240.00	SQP	\$ 12.95	\$ 10,360.00	SQP	\$ 15.35	\$ 12,280.00		N/B			N/B			N/B	
15 Tray, Lunch, 5 Compt	500/Cs	2800		Not Awarded	t		Not Awarded	t		Not Awarded	i		Not Awarded			Not Awarded			Not Awarded			Not Awarded	i
16 Tray, Sandwich Wedge	1M/Cs	50	Pactiv	\$ 30.09	\$ 1,504.50		N/B		Pref Pack	\$51.50	\$ 2,575.00		N/B		Form Plas*	\$ 64.18	\$ 3,209.00		N/B			N/B	
17 Tray. Hinged Container	500/Cs	20	Sys Cls	\$ 37.74	\$ 754.80	Dart	\$38.34	\$ 766.80	Dart	\$ 39.50	\$ 790.00		N/B			N/B			N/B			N/B	
18 Tray, Hamburger, Cold Shallow, #3228	1300/Cs	200		Not Awarded			Not Awarded	d		Not Awarded	i		Not Awarded			Not Awarded			Not Awarded			Not Awarded	ī
19 Tray, Hot Dog, Hot Shallow, #3354	1M/Cs	80	Pactiv	\$ 65.66	\$ 5,252.80		N/B			N/B			N/B		Form Plas**	\$ 126.75	\$ 10,140.00	Plas Pkg*	\$ 99.43	\$ 7,954.40		N/B	
20 Tray, 1 Cell, Cold Shallow, #3610	1M/Cs	100		N/B			N/B		Par-Pak	\$ 53.50	\$ 5,350.00		N/B		Form Plas **	\$ 68.29	\$6,829.00	Plas Pkg*	\$ 38.94	\$ 3,894.00		N/B	
21 Tray, 1 Cell, Cold Shallow, #3442	1300/Cs	500		Not Awarded	t		Not Awarded	t		Not Awarded	i		Not Awarded			Not Awarded			Not Awarded			Not Awarded	i
22 Tray, Food, 5#, Coated	2/250	2500	Ample	\$ 16.10	\$ 40,250.00	Specialty	\$ 18.62	\$ 46,550.00	SQP	\$ 19.00	\$ 47,500.00	SQP	\$ 18.92	\$ 47,300.00		N/B			N/B			N/B	
23 Tray, 1 Cell, Ovenable Paperboard, PT108	900/Cs	500		N/B			N/B			N/B			N/B		Form Plas*	\$ 99.96	\$ 49,980.00		N/B		A/S*	\$ 72.00	\$ 36,000.0
24 Tray, 1 Cell Ovenable Paperboard, PT102	2500/Cs	50		Not Awarded	d d		Not Awarded	d		Not Awarded	i		Not Awarded			Not Awarded			Not Awarded			Not Awarded	ī
25 Tray, 2 Cell Ovenable Paperboard, PT400		100		N/B			N/B			N/B			N/B			N/B			N/B		A/S*	\$ 99.00	\$ 9,900.0
26 Film, 14 1/2", HS PET, 80G, HS/PET-80	40#-100 RI	100		N/B			N/B			N/B			N/B		Form Plas*	\$ 150.22	\$ 15,022.00		N/B		A/S**	\$ 31.00	
27 Film, 14 1/2", CX OPP, 100G, CX100	23#-RI	1000		N/B			N/B			N/B			N/B		Form Plas*	\$ 80.53	\$ 80,530.00		N/B		A/S**	\$ 51.75	\$ 51,750.0
28 Bleach, Institutional	6/Cs	20	Sys Cls	\$ 11.45	\$ 229.00	Hash	\$ 11.22	\$ 224.40	Hasa	\$8.25	\$ 165.00		N/B			N/B			N/B			N/B	
29 Detergent, Laundry		10	Keyston	\$ 27.28	\$ 272.80		N/B		Value Prod	\$24.00	\$ 240.00		N/B			N/B			N/B			N/B	
30 Plate, Black Foam, 3 Compt	4/125	100		N/B			N/B		Genpak	\$39.75	\$ 3,975.00		N/B			N/B			N/B			N/B	
31 Film, Cling, 14 x 14	1200/RI	80	Reynold	\$ 11.22		Reynolds	\$ 12.53	\$ 1,002.40	Genpak	\$38.25	\$ 3,060.00	•	N/B			N/B			N/B	_		N/B	
32 Bowl, Round, Black, 16 oz	300/Cs	20	Sys Imp	\$ 147.88	\$ 2,957.60								N/B			N/B			N/B			N/B	
32a Bowl, Round, Black, 12 oz	300/Cs	20	Anchpkg	\$ 28.66	\$ 573.20																		
33 Sandwich Wrap, Pap, 14 x 14, B & W		50		N/B			N/B		Volplex	\$35.20	\$ 1,760.00					N/B			N/B			N/B	
34 Lunch Kits, Black	500/Cs	100	McNairn	\$ 41.94	\$ 4,194.00		N/B			N/B		Wallace	\$17.25	\$ 1,725.00		N/B			N/B			N/B	
35 Cups, Plastic, 4 oz		20		N/B			N/B		Dart	\$ 74.00	\$ 1,480.00		N/B			N/B			N/B			N/B	
			•					•															
Sub Totals All Items					\$ 102,804.45			\$ 67,338.15			\$ 87,719.50			\$ 61,440.00			\$ 165,710.00			\$ 11,848.40			\$ 100,750.0

Totals All Items Awarded \$ 3,618.00 \$ 6,515.00 \$ 100,750.00 \$ 1,860.00 \$ 11,848.40 *Min 3 Pallets Combined
**Min 1000# Mixed *Min 60 Cs Combined *Delivery Pallet Only **Delivery Pallet Only -- Actual Pack Size Varies --Pricing 1M **Min 60 Cs Com -- Actual Pack

		DAME A NIV NI A	ME		D 0 D D			Farm Distribut	1		N 1 - 1 1 -		DDIC	OR BID PRICE	0 (0)4 (40 7/04	(40)
	CC	OMPANY NA	IVIE	Brand	P & R Paper Case	Total	Brand	Case	Total	Brand	Danielsen's Case	Total	Unit	Total	Difference	Difference
No.	DESCRIPTION	Pack	Usage	Pack	Price	Bid	Pack	Price	Bid	Pack	Price	Bid	Price	Price	Case Price	Total
_	Film Wrap, 18" X 2000'	2000'	10	Anchor	\$ 11.10	\$ 111.00	Western	\$ 13.25	\$ 132.50	El Dorado	\$ 12.54		\$ 15.25	152.50		-\$ 41.50
	Foil, 18" x 1,000'	1000'	5	HFA	\$ 35.90	\$ 179.50	Western	\$ 36.95	\$ 184.75	El Dorado	\$ 37.55	\$ 187.75	\$ 48.00	240.00	-\$ 21.00	-\$ 105.00
	Foil, Pop-Up Sheets	12/200 Cs	50	HFA	\$ 46.95	\$ 2,347.50	Western	\$ 50.00	\$ 2,500.00	Western	\$ 46.68	\$ 2,334.00	\$ 51.00	2,550.00	-\$ 8.73	-\$ 436.50
	Liner, Pan, 12" x 12"	1M/Cs	20	Paterson	\$ 25.65	\$ 513.00	Indiv	\$ 25.75	\$ 515.00	Patterson*	\$ 50.13	\$ 1,002.60	\$ 30.00	600.00	-\$ 4.35	-\$ 87.00
5	Napkins	12/500 Cs	10	National	\$ 21.90	\$ 219.00	Indiv	\$ 26.50	\$ 265.00	Tork**	\$ 29.54	\$ 295.40	\$ 40.00	400.00	-\$ 18.10	-\$ 181.00
6	Bags, Saddle Bag, 8.5"	2M Cs	50	EkJat	\$ 7.65	\$ 382.50	Team	\$ 9.00	\$ 450.00	IBS**	\$ 13.27	\$ 663.50	\$ 9.50	475.00	-\$ 1.85	-\$ 92.50
7	Bag, Brown, #8	Bale	20	Duro	\$ 8.35	\$ 167.00	Nitro-Bon	\$ 32.00	\$ 640.00	Bagcraft**	\$ 9.57	\$ 191.40	\$ 9.50	190.00	-\$ 1.15	-\$ 23.00
8	Gloves, Latex	Box	900	New Choice	\$ 3.45	\$ 3,105.00	Solo	\$ 4.00	\$ 3,600.00	Goldmax	\$ 44.13	\$ 39,717.00	\$ 5.30	4,770.00	-\$ 0.55	-\$ 495.00
9	Cup, Souffle, Plas	2500/40oz	5	Dart	\$ 34.15	\$ 170.75	Solo	\$ 35.00	\$ 175.00	Dart	\$ 35.41	\$ 177.05	N/A	N/A	\$ 34.15	\$ 170.75
	Lid, Cup, Souffle		5	Dart	\$ 28.15	\$ 140.75	Team	\$ 30.50	\$ 152.50	Dart	\$ 28.65	\$ 143.25	N/A	N/A	\$ 28.15	\$ 140.75
	Lunch Kits (Sporks w/Spiked Straw)	1M/Cs	1,800		Not Awarded			Not Awarded	tt	1	Not Awarded	t	<u> </u>	Not Av		
	Cup, 4 Oz, Cold	12/200	5	Dart	\$ 34.15	\$ 170.75		N/B			N/B		N/A	N/A	\$ 15.00	\$ 75.00
	Tray, Food, 1#, Dopaco #5804	1M/Cs	50	Golden West	\$ 13.05	\$ 652.50	Ample	\$ 16.50	\$ 825.00	Golden West	\$ 13.04	\$ 652.00	\$ 12.62	631.00	\$ 0.42	\$ 21.00
	Tray, Food 3#	1M/Cs	800	Golden West	\$ 12.05	\$ 9,640.00	Ample		\$ 11,280.00	Golden West	\$ 11.96		\$ 11.55	9,240.00	\$ 0.41	\$ 328.00
	Tray, Lunch, 5 Compt	500/Cs	2800		Not Awarded			Not Awarded	ť	1	Not Awarded	t		Not Av		
	Tray, Sandwich Wedge	1M/Cs	50	Form	\$ 51.95	\$ 2,597.50		N/B			N/B		\$ 46.00	2,300.00		-\$ 795.50
	Tray. Hinged Container	500/Cs	20	Pactiv	\$ 31.95	\$ 639.00		N/B		Dart	\$ 37.72	\$ 754.40		Not Av		
	Tray, Hamburger, Cold Shallow, #3228	1300/Cs	200	1	Not Awarded			Not Awarded	d	1	Not Awarded	d		Not Av		
	Tray, Hot Dog, Hot Shallow, #3354	1M/Cs	80		N/B			N/B			N/B		\$ 99.85	7,988.00		-\$ 33.60
	Tray, 1 Cell, Cold Shallow, #3610	1M/Cs	100		N/B			N/B			N/B		\$ 39.18	3,918.00		-\$ 24.00
	Tray, 1 Cell, Cold Shallow, #3442	1300/Cs	500		Not Awarded			Not Awarded			Not Awarded			Not Av		
	Tray, Food, 5#, Coated	2/250	2500	Co Champ	\$ 16.10	\$ 40,250.00	Ample	\$ 17.75	\$ 44,375.00	Southern	\$ 17.76	\$ 44,400.00	N/A	N/A	\$ 16.10	\$ 40,250.00
	Tray, 1 Cell, Ovenable Paperboard, PT108	900/Cs	500		N/B			N/B			N/B		\$ 65.99	32,995.00		\$ 3,005.00
	Tray, 1 Cell Ovenable Paperboard, PT102	2500/Cs	50		Not Awarded			Not Awarded	1	1	Not Awarded	1		Not Av		
	Tray, 2 Cell Ovenable Paperboard, PT400		100		N/B			N/B			N/B		N/A	N/A	\$ 99.00	\$ 9,900.00
	Film, 14 ½", HS PET, 80G, HS/PET-80	40#-100 RI	100		N/B			N/B			N/B		\$ 90.00		-\$ 59.00	-\$ 5,900.00
	Film, 14 ½", CX OPP, 100G, CX100	23#-RI	1000		N/B			N/B			N/B			\$ 149,500.00	-\$ 97.75	-\$ 97,750.00
	Bleach, Institutional	6/Cs	20	All Pure	\$8.15	\$ 163.00		N/B		Rest Pride**	6.05	\$ 121.00	\$ 8.25	\$ 165.00	\$ 0.00	\$ 0.00
	Detergent, Laundry	4/405	10	Luseux	\$22.00	\$ 220.00		N/B			N/B	# 0 0 40 00	N/A	N/A	\$ 24.00	\$ 240.00
	Plate, Black Foam, 3 Compt	4/125	100	Gen Pak	\$28.35	\$ 2,835.00		N/B	ft 4 0 40 00	Gen Pak	33.43	\$ 3,343.00	N/A	N/A	\$ 28.35	\$ 2,835.00
	Film, Cling, 14 x 14	1200/RI	80	Anchor	\$11.10	\$ 888.00		13.10	\$ 1,048.00	Western	11.14	\$ 891.20	N/A	N/A	\$ 11.10	\$ 888.00
	Bowl, Round, Black, 16 oz	300/Cs	20	Gen Pak	\$26.95	\$ 539.00	-			Gen Pak*	34.13	\$ 682.60	N/A	N/A	\$ 26.95	\$ 539.00
	Bowl, Round, Black, 12 oz	300/Cs	20	Gen Pak	\$26.15	\$ 523.00		70.75	A 0 507 50	Gen Pak*	28.80	\$ 576.00	N/A	N/A	\$ 26.15	\$ 523.00
	Sandwich Wrap, Pap, 14 x 14, B & W	500/0	50	•	N/D		USA	70.75	\$ 3,537.50		N/B	<u> </u>	N/A	N/A	\$ 35.20	\$ 1,760.00
	Lunch Kits, Black	500/Cs	100		N/B	¢ 502.00		N/B		5	N/B	¢ 700 00	N/A	N/A	\$ 17.25	\$ 1,725.00
35	Cups, Plastic, 4 oz		20	Dart	\$28.15	\$ 563.00				Dart***	35.41	\$ 708.20	N/A	N/A	\$ 28.15	\$ 563.00
	Sub Totals All Items				 	\$ 67.016.75			\$ 69.680.25			¢ 106 E22 75		\$ 225.114.50		¢ 42 004 40
	SUD TOTAIS All ITEMS	l				\$ 67,01b.75	l		a 69,680.25			\$ 106,533.75		⊅ ∠25,114.50		-\$ 43,001.10

\$47,302.00

\$ 10,220.00

*Special Order **Market Value ***Lid \$28.65

Recommendations:

1600/Cs

\$ 10,220.00 \$ 6,515.00 \$ 11,848.40 \$ 100,750.00 \$ 3,618.00 \$ 1,860.00 \$ 47,302.00 Danielsen Co: 2 Items for a total of Focus Pkg: 5 Items for a total of Plastic Pkg Platinum Pkg 2 Items for a total of 4 Items for a total of Sysco Wallace Pkg P & R Paper 2 Items for a total of 2 Items for a total of 13 Items for a total of

> **Grand Total From All Vendors** \$ 182,113.40

A/S = Bid As Specified

Notation: Shaded designated the vendor that recevied the bid on that item.

FRESH PRODUCE Bid #060414/6 2014-15

				Madera Produce						PF	PRIOR BID PRICES (8/1/09-7/3		31/10)			
				Brand	Case	Total	Brand	Case	Total	Brand	Case	Total	Unit	Total	Difference	Difference
No.	DESCRIPTION	Pack	Usage	Pack	Price	Bid	Pack	Price	Bid	Pack	Price	Bid	Price	Price	Case Price	Total
1	Apples, Assorted, #125 or 138 Count	Lb	100	Various	\$ 21.75	\$ 2,175.00	Sys Cls	\$ 24.32	\$ 2,432.00				\$ 21.7500	\$ 2,175.00	\$0.00	\$ 0.00
2	Apples, Sliced, Fresh, Pkg	100/4 oz	100	Farmington	\$ 46.75	\$ 4,675.00		N/B					\$ 23.5000	\$ 2,350.00	\$23.25	\$ 2,325.00
3	Bananas, Petite	150/cs	100	Dole	\$ 19.75	\$ 1,975.00		\$ 20.43	\$ 2,043.00				N/A	N/A	\$19.75	\$ 1,975.00
4	Bananas, Medium	100/cs	150	Turbana,Dole	\$ 0.50	\$ 75.00	Packer	\$ 19.78	\$ 2,967.00				\$ 20.0000	\$ 3,000.00	-\$19.50	-\$ 2,925.00
	Broccoli Florets, Fresh Cut	3# bag	200	Fresno Fresh	\$ 1.60	\$ 320.00	Sys Nat	\$ 18.04	\$ 3,608.00				\$ 8.7500	\$ 1,750.00	-\$7.15	
	Cantaloup, Chunks, Fresh Cut	3# bag	80	Fresno Fresh	\$ 1.87	\$ 149.60		\$ 1,016.00	\$ 81,280.00				\$ 1.6000	\$ 128.00		
	Carrots, Baby Fresh	5# bag	400	Kernridge	\$ 3.00	\$ 675.00		\$ 16.98	\$ 6,792.00				\$ 3.2500	\$ 1,300.00		
	Carrots, Baby, Fresh	100/ 2.6 oz	1000	Kernridge	\$ 18.25	\$ 4,106.25		\$ 18.58	\$ 18,580.00				\$ 23.5000	\$ 23,500.00		. ,
	Cauliflower, Florets, Fresh Cut	5# gag	50	Fresno Fresh	\$ 10.75	\$ 537.50	Sys Nat	\$ 16.83	\$ 841.50				\$ 12.7500	\$ 637.50		
	Celery, Sticks, Pkg	100/1.2 cup	800	Fresno Fresh	\$ 31.75			N/B					\$ 31.7500	\$ 25,400.00		
	Celery, Sticks, Fresh Cut	5# bag	200	FF,Boscovich	\$ 6.75	\$ 1,350.00	Packer	\$ 23.44	\$ 4,688.00				\$ 1.1500	\$ 230.00		
	Cucumbers, Coins, Fresh Cut	Lb	100	Fresno Fresh	\$ 1.15	\$ 115.00	Packer	\$ 16.92	\$ 1,692.00				\$ 1.1500	\$ 115.00		
	Lettuce, Shredded, Fresh Cut	5# bag	8	Dole,Greengate	\$ 55.00	\$ 440.00	Sys Nat	\$ 13.65	\$ 109.20				\$ 3.0000	\$ 24.00		
	Oranges, Fresh, #113 or #138	#113 or #138	15	Various	\$ 14.75	\$ 221.25	Sys Cls	\$ 27.40	\$ 411.00				\$ 17.7500	\$ 266.25		
	Orange Wedges, Fresh Cut, 113 or 138	3# bag	15	Fresno Fresh	\$ 1.50	\$ 22.50	Sys Imp	\$ 19.72	\$ 295.80				\$ 3.0000	\$ 45.00		· ·
	Orange Wedges, Fresh Cut, Pkg	100/2 oz	500	Fresno Fresh	\$ 31.75			N/B					N/A	N/A	\$31.75	
	Peaches, Fresh Size #80	60 ct	800	Various	\$ 15.75	\$ 12,600.00		\$ 17.14	\$ 13,712.00				\$ 10.7500	\$ 8,600.00	\$5.00	
	Pears, Fresh	150 ct	180	Various	\$ 23.75	\$ 4,275.00		\$ 40.10	\$ 7,218.00				N/A	N/A	\$23.75	
	Tomatoes, Red, Fresh # 1 Grade	25# cs	200	Various	\$ 14.75	\$ 2,950.00	Sys Imp	\$ 17.66	\$ 3,532.00				\$ 21.0000	\$ 4,200.00		
	Tomatoes, Cherry, Fresh	12 bksts	800	Various	\$ 14.75		Sys Imp	\$ 15.61					\$ 35.2500	\$ 28,200.00		
	Salad Mix w/Romaine, Fresh Cut	5# Bag	5	Dole,Greengate	\$ 0.68	\$ 3.40	Sys Nat	\$ 17.78	\$ 88.90				\$ 0.6500	\$ 3.25		·
	Spinach, Fresh	2 1/2# bag	200	Greengate,Popeye	\$ 13.75	\$ 2,750.00	Sys Nat	\$ 14.78	\$ 2,956.00				\$ 3.5000	\$ 700.00		
	Jicama Sticks	1# bag	200	Fresno Fresh	\$ 1.90	\$ 380.00		N/B					N/A	N/A	\$1.90	
	Jicama Sticks, Pkg	100/4 oz	400	Fresno Fresh	\$ 34.75	\$ 13,900.00		N/B					N/A	N/A	\$34.75	
	Minneola, #1	150/cs	100	Various	\$ 18.75	\$ 1,875.00	Packer	\$ 18.00	\$ 1,800.00				N/A	N/A	\$18.75	
	Romaine Lettuce	Ea	800	Various	\$ 0.65	\$ 520.00		N/B					N/A	N/A	\$0.65	
	Romaine Lettuce, Chopped	2# bag	400	Dole, Greengate	\$ 2.65	\$ 1,060.00	Sys Nat	\$ 16.03	\$ 6,412.00				N/A	N/A	\$2.65	
	Cucumbers, Coins, Pkg	100/4 oz	800	Fresno Fresh	\$ 30.75	\$ 24,600.00		N/B					N/A	N/A	\$30.75	
	Strawberries	Flt	200	Various	\$ 14.70	\$ 2,940.00		\$ 14.47	\$ 2,894.00				N/A	N/A	\$14.70	
30	Blueberries	Flt	100	Giant,Dole	\$ 18.75	\$ 1,875.00	Packer	\$ 22.71	\$ 2,271.00				N/A	N/A	\$18.75	\$ 1,875.00
	Sub Totals All Items					\$ 139,640.50			\$ 179,111.40					\$ 102,624.00		\$ 37,016.50

Totals All Items Awarded

\$ 139,640.50
All Pricing Guaranteed Current Month Only

Recommendations:

Madera Produce: 30 Items for a total of \$ 139,640.50



AGENDA ITEM MADERA UNIFIED SCHOOL DISTRICT

Date: July 22, 2014

Subject: Request approval to submit the 2014-15 Consolidated Application to the

California Department of Education (CDE).

Responsible Staff: Victor Villar, Associate Superintendent of Educational Services

Kathleen Lopes, Interim Director of Categoricals and English Learner

Program

Agenda Placement: Consent

Background/ rationale:

• The California Department of Education (CDE) requires all districts that apply for and receive restricted funding to submit a 2014-15 Application for Funding.

Financial impact:

• 2014-15 Title I, Title II, and Title III restricted funding

Superintendent's recommendation:

• The Superintendent recommends the Board approve the submission of the 2014-15 Consolidated Application to the California Department of Education (CDE).

Supporting documents attached:

Consolidated Application

California Department of Education

Consolidated Application

Madera Unified (20 65243 0000000)

Status: Certified Saved by: Alma De Luna Date: 6/20/2014 10:32 AM

2014-15 Application for Funding

CDE Program Contact:

Anne Daniels, Education Data Office, adaniels@cde.ca.gov, 916-319-0640

Local Governing Board Approval

The LEA is required to review and receive approval of their Application for Funding selections with their local governing board.

Date of approval by local governing board	07/22/2014

District English Learner Advisory Committee (DELAC) Review

Per Title 5 of the California Code of Regulations Section 11308, if your district has more than 50 English learners the district must establish a District English Learner Advisory Committee (DELAC) and involve them in the application for funding for programs that serve English learners.

DELAC representative's full name	Natividad Rivera
DELAC review date	06/18/2014
Meeting minutes web address	
Please enter the Web address of DELAC review meeting minutes. If a Web address is not available, the LEA must keep the minutes on file which indicates that the application is approved by the committee.	
DELAC comment	
If an advisory committee refused to review the application, or if DELAC review is not applicable, enter a comment.	

Application for Categorical Programs

To receive specific categorical funds for a school year the LEA must apply for the fund by selecting Yes. Only the categorical funds the LEA is eligible to receive are displayed.

Economic Impact Aid	No
EC 54000 SACS 7090, 7091 With continued participation in the Economic Impact Aid program the LEA is agreeing to comply with the assurance posted at http://www.cde.ca.gov/fg/aa/co/ca13asstoc.asp .	
Title I Part A (Basic Grant)	Yes
ESEA Sec. 1111 et seq. SACS 3010	
Title I Part D (Delinquent)	No
ESEA Sec. 1401 SACS 3025	
Title II Part A (Teacher Quality)	Yes

Report Date:6/20/2014

ROS

Page 1 of 2

California Department of Education

Consolidated Application

Madera Unified (20 65243 0000000)

Status: Certified Saved by: Alma De Luna Date: 6/20/2014 10:32 AM

2014-15 Application for Funding

CDE Program Contact:

Anne Daniels, Education Data Office, adaniels@cde.ca.gov, 916-319-0640

ESEA Sec. 2101 SACS 4035	
Title III Part A Immigrant	Yes
ESEA Sec. 3102 SACS 4201	
Title III Part A LEP	Yes
ESEA Sec. 3102 SACS 4203	



AGENDA ITEM

MADERA UNIFIED SCHOOL DISTRICT

Date: July 22, 2014

Subject: Request Ratification of Agreement between Madera Unified

School District (MUSD) and Ezequiel Tafoya Alvarado Academy

Charter School (ETAA) for the use of a School Bus for the

2014/15 School Year

Responsible Staff: Sandon Schwartz

Assistant Superintendent of Administrative & Support Services

Agenda Placement: Consent

Background/ rationale: This Agreement grants ETAA the use of one school bus for the

2014/15 school year.

Financial impact: ETAA will pay MUSD \$2000 per month for the term of this

agreement.

Superintendent's recommendation:

The Superintendent recommends ratification of this agreement.

Supporting documents attached:

ETAA Bus Use Agreement ETAA Certificate of Insurance

AGREEMENT REGARDING USE

BETWEEN

Madera Unified School District

AND

Ezequiel Tafoya Alvarado Academy

This agreement is made and entered into effective this 1st day of July, 2014 ("Agreement"), by and between the MADERA UNIFIED SCHOOL DISTRICT, herein known as the "District" and the EZEQUIEL TAFOYA ALVARADO ACADEMY, herein known as "Borrower".

The District is willing to loan and Borrower is interested in borrowing the following motor vehicle:

Bus #63 VIN# 1T7N4W975M1668375, 1991 Thomas School Bus ("Bus") for the 2014-2015 school year

PURSUANT TO THE FOLLOWING TERMS AND CONDITIONS:

- 1. Borrower agrees to indemnify, hold harmless and defend District, and each of its respective trustees, officers, agents and employees from and against all claims, damages losses and expenses, including all reasonable costs and attorney's fees, arising out of or resulting from the borrowing and/or usage of the said motor vehicles by Borrower. Borrower shall reimburse District and its directors, officials, officers, employees, agents and volunteers, for any and all legal expenses and costs incurred by each of them in connection therewith or in enforcing the indemnity herein provided. Borrower's obligation to indemnify shall not be restricted to insurance proceeds, if any, received by the District, its directors, officials, officers, employees and agents. The Borrower's duties to defend, indemnify, and hold the District harmless shall not apply to the extent a claim is due to the negligence or willful misconduct of the District.
- 2. The Borrower will reimburse the District for the reasonable costs of usage of the Bus or other motor vehicles at the agreed rate of \$2000.00 per month by the first of each month. A 2% late fee will be applied to any payment not received within 30 days of received invoice.
- The Borrower warrants that it has and will maintain worker's compensation insurance during the entire time it borrows and said motor vehicle and that its workers compensation carrier will be an insurance company acceptable to District. Borrower will also obtain a waiver of subrogation against the District.
- 4. Borrower also warrants that it has or will obtain prior to the borrowing of said vehicles first party insurance providing collision and comprehensive property damage coverage and public liability insurance coverage applicable to said motor vehicles and Borrower's usage of same in amounts satisfactory to District which and liability insurance policy limits shall be no less than Fifteen Million Dollars (\$15,000,000.00). Borrower will add the District as a payee for all collision and comprehensive coverages for District vehicles.

- 5. Such insurance policy or policies shall name the District, its officers, agents, employees, individually and collectively, as additional insured with respect to all matters relating to or arising out of this Agreement. Such coverage for additional insurance shall apply as primary insurance and any other officers, agents and employees, individually and collectively, shall be excess only and non-contributing with insurance provided under the user's policies.
- 6. Borrower's insurance shall not be cancelled or changed without a minimum of thirty (30) days advanced written notice given to the District.
- 7. Borrower will furnish the District with a certificate of insurance verifying said insurance with an insurance company acceptable to District prior to borrowing of the said vehicle. Borrower also warrants that it will obtain and furnish to the District prior to the usage of said motor vehicles and endorsement to their said policy of liability insurance naming the District, its Board of Trustees, officers, agents, and employees as additional insured under the said liability insurance policy.
- 8. The District agrees, as part of the monthly rate fee, to perform all required 45 day or 3000 mile inspections. Borrower agrees to reimburse the District for all other maintenance expenses including, but not limited to, tire repair and fluid changes, etc. District shall provide Borrower with invoices indicating the maintenance performed and required reimbursement amounts following performance of such maintenance.
- The District agrees to provide a spare like bus, at no charge to the Borrower, in the event of a breakdown of the borrowed bus so long as the breakdown is not caused by the negligence or willful misconduct of Borrower.
- 10. "As Is" Condition. The Borrower accepts the Bus referenced herein subject to the "As Is" "Where Is" condition of the Bus and subject to any condition that may exist, without any representation or warranty by the District, except as specifically set forth in the Agreement. The Borrower acknowledges and agrees that the District makes no representations or warranties, express or implied, as to the Bus. The Borrower has conducted all inspections of the Bus to its full and complete satisfaction and acknowledges that it will be using the Bus with full knowledge of any and all conditions of the Bus. The Borrower hereby assumes the risk that certain conditions may exist on the Bus and hereby releases the District of and from any and all claims, actions, demands, rights, damages, costs or expenses that might arise out of or in connection with any such condition of the Bus.
- 11. TITLE to BUS. The Parties agree that title to the Bus shall at all times remain fully vested in the District. Borrower shall not file, record, nor permit the recording or filing of, any lien, including any lien(s), claim(s) or encumbrance(s) of any nature with respect to the Bus, nor shall the Borrower use or permit to be used any portion of the Bus to be used as security for any transaction of any kind. The Borrower shall immediately remove any lien(s), clam(s) or encumbrance(s) of any kind including any security obligation of any nature, which the Borrower may cause or permit to be filed or recorded against any portion of the Bus. The Borrower's failure to keep the Bus free of any and all liens, claims and encumbrances of any nature, including any security obligation, shall constitute a breach of this Agreement entitling the District to immediately terminate this Agreement and institute proceedings in law or in equity against the Borrower. The Borrower's obligation to indemnify the District pursuant to Section 1 of this Agreement is expressly incorporated by reference into this Section 11 and Borrower.

12. **Notice.** Any and all notices, statements, demands, requests, consents, approvals, authorizations, appointments or designations hereunder by either party to the other shall be in writing and shall be sufficiently given and served upon the other party, when personally delivered or sent by United States registered mail, return receipt requested, postage prepaid and addressed as follows:

Borrower:

Ezequiel Tafoya Alvarado Academy

26247 Ellis Street Madera, CA 93638 Attn: Dr. Nicholas Retana

DISTRICT:

Madera Unified School District

1902 Howard Road Madera CA 93637

Attn: Edward C. González

Either party may change its address for purposes of this paragraph by giving written notice of the change to the other party in the manner provided in this section. For purposes of this Agreement, the individuals listed above shall be the parties' respective authorized representative.

- 13. **TERMINATION**. Each party may terminate this Agreement, with or without cause, upon thirty (30) days prior written notice to the other party at the addresses set forth above.
- 14. This Agreement cannot be changed or supplemented orally and may be modified or superseded only by an instrument executed by all parties.
- 15. If any provision of this Agreement is held to be invalid or unenforceable by the Court of competent jurisdiction, that determination shall not invalidate or render unenforceable any other provision of this Agreement.
- 16. This Agreement shall be for the benefit of and shall be binding upon all parties and their respective successors and assigns and shall not be assigned by the Borrower without the prior written consent of the District. All parties to this Agreement shall cooperate fully in the execution of any and all other documents and in the completion of any additional actions that may be necessary to give full force and effect to the terms of this Agreement.

EZEQUIEL TAFOXA ALVARAO ACADEMY	MADERA UNIFIED SCHOOL DISTRIC
By: Clinf Kelson, Ph. 2	Ву:
Name: Dr. Nicholas Retana	Name: Edward C. González
Title: Executive Director	Title: Superintendent
Date: 6/27/2014	Date:



CERTIFICATE OF LIABILITY INSURANCE

DATE (MM/DD/YYYY) 7/2/2014

THIS CERTIFICATE IS ISSUED AS A MATTER OF INFORMATION ONLY AND CONFERS NO RIGHTS UPON THE CERTIFICATE HOLDER. THIS CERTIFICATE DOES NOT AFFIRMATIVELY OR NEGATIVELY AMEND, EXTEND OR ALTER THE COVERAGE AFFORDED BY THE POLICIES BELOW. THIS CERTIFICATE OF INSURANCE DOES NOT CONSTITUTE A CONTRACT BETWEEN THE ISSUING INSURER(S), AUTHORIZED REPRESENTATIVE OR PRODUCER, AND THE CERTIFICATE HOLDER.

IMPORTANT: If the certificate holder is an ADDITIONAL INSURED, the policy(ies) must be endorsed. If SUBROGATION IS WAIVED, subject to the terms and conditions of the policy, certain policies may require an endorsement. A statement on this certificate does not confer rights to the certificate holder in lieu of such endorsement(s).

continuate netaen in nea en e	aon ondoroomoni(o)		
PRODUCER		CONTACT NAME:	
Arthur J. Gallagher & Co. Ins 18201 Von Karman Ave Suit		PHONE (A/C, No, Ext): 949-349-9800 FAX (A/C, No): 949-3	49-9900
Irvine CA 92612	3 200	È-MAIL ADDRESS:	
		INSURER(S) AFFORDING COVERAGE	NAIC #
		INSURER A: California Charter Schools JPA	
INSURED	CALICHA-03	INSURER B: Safety National Casualty Corporatio	15105
California Charter Schools Jo		INSURER c: Lexington Insurance Company	19437
Ezequiel Tafoya Alvarado Ac 26247 Ellis Street	ademy	INSURER D: Scottsdale Insurance Company	41297
Madera CA 93638		INSURER E:	
		INSURER F:	
		05.407770	

COVERAGES CERTIFICATE NUMBER: 885467776 REVISION NUMBER:

THIS IS TO CERTIFY THAT THE POLICIES OF INSURANCE LISTED BELOW HAVE BEEN ISSUED TO THE INSURED NAMED ABOVE FOR THE POLICY PERIOD INDICATED. NOTWITHSTANDING ANY REQUIREMENT, TERM OR CONDITION OF ANY CONTRACT OR OTHER DOCUMENT WITH RESPECT TO WHICH THIS CERTIFICATE MAY BE ISSUED OR MAY PERTAIN, THE INSURANCE AFFORDED BY THE POLICIES DESCRIBED HEREIN IS SUBJECT TO ALL THE TERMS, EXCLUSIONS AND CONDITIONS OF SUCH POLICIES. LIMITS SHOWN MAY HAVE BEEN REDUCED BY PAID CLAIMS.

	ISR ADDLISUBR POLICY EFF POLICY EXP								
INSR LTR		TYPE OF INSURANCE	INSD	WVD	POLICY NUMBER	POLICY EFF (MM/DD/YYYY)	POLICY EXP (MM/DD/YYYY)	LIMIT	s
Α	Х	COMMERCIAL GENERAL LIABILITY	Υ	Ν	CCSJPA MOC 2014-2015	7/1/2014	7/1/2015	EACH OCCURRENCE	\$5,000,000
		CLAIMS-MADE X OCCUR						DAMAGE TO RENTED PREMISES (Ea occurrence)	\$1,000,000
	Х	Abuse & Molest*						MED EXP (Any one person)	\$10,000
		*Claims Made						PERSONAL & ADV INJURY	\$Included
	GEN	N'L AGGREGATE LIMIT APPLIES PER:						GENERAL AGGREGATE	\$5,000,000
	Х	POLICY PRO- JECT LOC						PRODUCTS - COMP/OP AGG	\$
		OTHER:						Emp Benefits Liab	\$5,000,000
Α	AUT	OMOBILE LIABILITY	Υ		CCSJPA MOC 2014-2015	7/1/2014	7/1/2015	COMBINED SINGLE LIMIT (Ea accident)	\$1,000,000
		ANY AUTO						BODILY INJURY (Per person)	\$10,000
		ALL OWNED X SCHEDULED AUTOS						BODILY INJURY (Per accident)	\$50,000
	Х	HIRED AUTOS X NON-OWNED AUTOS						PROPERTY DAMAGE (Per accident)	\$1,000,000
									\$
С		UMBRELLA LIAB OCCUR			48883291-60	7/1/2014	7/1/2015	EACH OCCURRENCE	\$25,000,000
	Χ	EXCESS LIAB CLAIMS-MADE						AGGREGATE	\$25,000,000
		DED RETENTION \$							\$
В		RKERS COMPENSATION EMPLOYERS' LIABILITY		N	SP405368	7/1/2014	7/1/2015	X PER OTH- STATUTE ER	
	ANY	PROPRIETOR/PARTNER/EXECUTIVE ICER/MEMBER EXCLUDED?	N/A					E.L. EACH ACCIDENT	\$1,000,000
	(Man	ndatory in NH)						E.L. DISEASE - EA EMPLOYEE	\$1,000,000
	If yes	s, describe under CRIPTION OF OPERATIONS below						E.L. DISEASE - POLICY LIMIT	\$1,000,000
D	Dire	oloyment Practices octors & Officers uciary			EKS3133240	7/1/2014	7/1/2015	Each Wrongful Act/Agg Each Wrongful Act/Agg Each Wrongful Act/Agg	\$ 1,000,000 \$ 1,000,000 \$ 1,000,000

DESCRIPTION OF OPERATIONS / LOCATIONS / VEHICLES (ACORD 101, Additional Remarks Schedule, may be attached if more space is required)

Madera Unified School District, its officers, agents, employees and Board of Trustees are included as additional insured with respects to General Liability and Automobile Liability per the attached endorsement in accordance with the terms, conditions, and exclusions of the policy, as respects: Lease of (1) 1991 Thomas School Bus, VIN #1T7N4W975M1668375, Value: \$150,800

CERTIFICATE HOLDER	CANCELLATION
Madera Unified School District 1902 Howard Rd	SHOULD ANY OF THE ABOVE DESCRIBED POLICIES BE CANCELLED BEFORE THE EXPIRATION DATE THEREOF, NOTICE WILL BE DELIVERED IN ACCORDANCE WITH THE POLICY PROVISIONS.
Madera CA 93637 USA	AUTHORIZED REPRESENTATIVE
	Jos Ci

ADDITIONAL INSURED ENDORSEMENT

It is hereby understood and agreed that holders of Certificate of Coverage issued against this Policy that are shown as Additional Insureds are added to the Policy pursuant to the terms of this Policy.

Where Certificates of Coverage are requested for Additional Insureds who do not fall within GENERAL POLICY DEFINITION 1, prior agreement of Underwriters and subsequent endorsement of this Policy is required.

GENERAL POLICY DEFINITIONS

1. **INSURED** means not only the **NAMED INSURED** as stated on the Declaration Page, but also includes any past, present or future officials; members of boards or commissions; and trustees, directors, officers, partners, volunteers, student teachers or employees of the **NAMED INSURED** while acting within the scope of their duties as such. **INSURED** shall also mean any person, organization, trustee or estate to whom the **NAMED INSURED** is obligated by virtue of a written contract or written mutual aid agreement or other written agreement to provide insurance such as is offered by this policy; but only in respect to acts or operations by or on behalf of the **NAMED INSURED**, and subject to the limitations on coverage contained in any such written contract or written mutual aid agreement or other written agreement.



AGENDA ITEM MADERA UNIFIED SCHOOL DISTRICT

Date: July 22, 2014

Subject: Request Approval of Consultant Services Agreement between Madera

Unified School District and Ed Gwartney for the Period of August 1,

2014 through June 30, 2015.

Responsible Staff: Victor Villar, Associate Superintendent of Educational Services

Elizabeth Runyon, Chief Academic Officer

Agenda Placement: Consent

Background/ rationale:

Mr. Gwartney runs and operates the Children's Museum at Monroe School

Financial impact:

• \$24,000- MUSD

Superintendent's recommendation:

• The Superintendent recommends the Board approve the Consultant Services Agreement between Madera Unified School District and Ed Gwartney.

Supporting documents attached:

• Consultant Services Agreement



MADERA UNIFIED SCHOOL DISTRICT

CONSULTANT SERVICES AGREEMENT

This agreement is made and entered into this 23rd day of July 2014, by and between Madera Unified School District ("District") and ______ ("Consultant").

- Consultant agrees to provide the following specified services:
 <u>Consultant agrees to run and operate the James Monroe Children's Museum Project during the 2014-2015</u> school year.
- 2. <u>Term.</u> The Consultant's services described in Paragraph 1 shall commence on August 1, 2014 and shall end on <u>June 30, 2015</u> unless earlier terminated pursuant to Paragraph 8.
- 3. <u>Payment.</u> District agrees to pay Consultant as follows: \$24,000- MUSD
- 4. <u>Payroll Forms.</u> Consultant agrees to complete the District's consultant payroll form. Consultant agrees that failure to properly complete this form in a timely manner may result in nonpayment to consultant.
- 5. <u>Independent Contractor Status.</u> Consultant and any and all agents and employees of Consultant are agreed to be independent contractors in their performance under this Agreement and are not officers, employees, or agents of the District. Consultant shall retain the right to perform services for others during the term of this Agreement.
- 6. <u>Indemnity.</u> Consultant shall indemnify, defend, and save and hold harmless the District, its Board of Trustees, officers, agents, and employees from any and all claims, damages, losses, causes of actions, and demands, including reasonable attorney's fees and costs, incurred in connection with the processing or defense of any matter, claim, lawsuit or contest arising out of Consultant's performance of or failure to perform the work required by this Agreement.
- 7. <u>Insurance.</u> Consultant agrees to purchase and maintain throughout the term of this Agreement a comprehensive general liability insurance policy to protect Consultant from damages because of bodily injury, including death, and from claims for damages to property which may arise out of or result from Consultant's responsibilities under this Agreement, whether such acts or omissions be by Consultant or anyone directly or indirectly employed by Consultant. This insurance shall name the District as additional insured and shall be written for not less than One Million Dollars (\$1,000,000) per occurrence and One Million Dollars (\$1,000,000) for property damage. A certificate of insurance shall be filed with the District and shall provide that no changes shall be made to such insurance without thirty (30) days prior written notice to the District.
- 8. <u>Termination of Agreement.</u> District may terminate this Agreement for any reason upon written notice to Consultant. In the event of early termination, Consultant shall be paid for satisfactory work performed to the date of termination. The District may then proceed with the work in any manner the district deems proper.
- 9. <u>No Entitlement.</u> Consultant agrees that it has no entitlement to any future contracts or work from District or to any employment or fringe benefits from the District.
- 10. <u>Taxes.</u> Payment to Consultant pursuant to this Agreement will be reported to federal and state taxing authorities as required on the IRS Form 1099. District will not withhold any money from compensation payable to Consultant. In particular, District will not withhold FICA (social security); state or federal unemployment insurance contributions; and/or state or federal income tax or disability insurance. Consultant is independently responsible for the payment of all applicable taxes.
- 11. Governing Law and Venue. This Agreement shall be governed by and construed only in accordance with the laws of the State of California. If any action is initiated involving the application or interpretation of this Agreement, venue shall only lie in the appropriate state court in Madera County or federal court in Fresno County, California.

- 12. <u>Binding Effect.</u> This Agreement shall inure to the benefit of and shall be binding upon the Consultant, the District and their respective successors and assignees.
- 13. <u>Severability.</u> If any provision of this Agreement shall be held invalid or unenforceable by a Court of competent jurisdiction, such holdings shall not invalidate or render unenforceable any other provision of this Agreement.
- 14. <u>Amendment.</u> The terms of this Agreement shall not be amended in any manner whatsoever except by written agreements signed by the parties.
- 15. <u>Entire Agreement.</u> This Agreement constitutes the entire agreement between the parties. There are no oral understandings, side agreements, representation or warranties, expressed or implied, not specified in this Agreement.
- 16. <u>Licenses.</u> Consultant represents that Consultant and all agents and employees of Consultant are licensed by the state of California to perform all the services required by this Agreement. Consultant will maintain all licenses in full force and effect during the term of this Agreement.
- 17. <u>Compliance with Law.</u> Consultant agrees to perform the services contemplated by this Agreement in a professional and a competent manner and in compliance with all local, state and federal laws, and regulations governing the service to be rendered pursuant to this Agreement.
- 18. <u>Board Approval.</u> The parties agree that the effectiveness of the Agreement is contingent upon approval by the District's Board of Trustees.
- 19. <u>Equipment and Materials</u>. Consultant shall provide all equipment, materials, and supplies necessary for the performance of this Agreement. This provision may be negotiable as to the needs of specific children.
- 20. <u>Non-discrimination</u>. Consultant shall not engage in unlawful discrimination in the employment of persons because of race, color national origin, age, ancestry, religion, sex, marital status, medical condition, physical handicap, or other bias prohibited by state or federal law.
- 21. <u>Copyright.</u> Any product, whether in writing or maintained in any other form produced under this Agreement shall be the property of District. District shall have the right to secure a patent, trademark or copyright and the product or information may not be used in any manner without District's written permission.
- 22. In accordance with Education Code Section 39656, this contract is not valid or an enforceable obligation against the District until approved or ratified by motion of the Governing Board duly passed and adopted.

Madera Unified School District	Consultant:
by: Victor Villar Associate Superintendent of Educational Services	Ed Gwartney
(Signature)	(Signature)
Date:	Date:
	Federal ID #
	or
	SSN



AGENDA ITEM MADERA UNIFIED SCHOOL DISTRICT

Date: July 22, 2014

Subject: Request Ratification of Agreement between Madera Unified School District

and County of Madera to provide educational services to Madera County

Jail inmates beginning July 1, 2014 through June 30, 2015.

Responsible Staff: Victor Villar, Associate Superintendent of Educational Services

Elizabeth Runyon, Chief Academic Officer

Agenda Placement: Consent

Background/ rationale:

- Madera Unified School District, through Madera Adult School, shall operate an
 educational program to inmates at the Madera County Jail, with such program to consist
 of one school year of 233 teaching days at the Jail. The program shall operate for 40
 hours per week.
- The program will include teaching ESL (English as a Second Language) and GED courses.
- The Madera Unified School District's Adult School provides quality education to the inmates of the Madera County Jail. Through this program, inmates can work toward their GED while incarcerated and better prepares them for return to our community. MUSD has done an outstanding job in providing education to those participating inmates.
- The ESL literacy program will provide opportunity for inmates who are not quite ready to take the GED to improve English language skills.

Financial impact:

- The fiscal impact of this contract is positive in that it generates the following:
 - o Indirect and administrative costs of \$6,886.71
 - o Reimburse MUSD \$92,150.89 in personnel costs
 - Since the majority of this contract is reimbursement, the total positive impact is the indirect and administrative costs of \$6,886.71

Superintendent's recommendation:

• The Superintendent recommends the Board approve the Agreement with the County of Madera to provide an education program to inmates at the Madera County Jail.

Supporting documents attached:

- Contract
- Exhibit A
- Exhibit B

(MADERA COUNTY CONTRACT NO Department of Corrections and Madera Unified School	District: Education Pr	ogram at Jail)
	THIS AGREEMENT is made and entered into this _	day of	, 2014,
by and	between the COUNTY OF MADERA, a politica	I subdivision of the	State of California
("COUI	ITY"), and MADERA UNIFIED SCHOOL DISTRICT	("DISTRICT").	

AGREEMENT

- 1. **TERM**. To begin July 1, 2014, and continue until June 30, 2015, unless sooner terminated.
- 2. <u>SCOPE OF SERVICES</u>. DISTRICT, through the Madera Adult School, shall operate an educational program to inmates at the Madera County Jail (aka the Department of Corrections), with such program to consist of one (1) year-round school year of Two Hundred Thirty-Three (233) days at the Jail. The program shall operate for forty (40) hours per week. DISTRICT will provide GED testing to those inmates who have completed all necessary requirements of the program. DISTRICT will also provide a special education instructor to assist those inmates between the ages of eighteen (18) and twenty-two (22) who are participating in the inmate education program and who have been identified with special needs.
- 3. <u>INCORPORATION OF MASTER AGREEMENT</u>. Madera County Master Contract No. 016 is incorporated herein by reference as if fully stated. DISTRICT shall adhere to all terms and conditions of Master Contract No. 016.
- 4. <u>COMPENSATION AND COSTS</u>. COUNTY shall pay DISTRICT Eighty-Five Thousand Two Hundred Sixty- Seven Dollars and Sixty- Seven Cents (\$85,267.67) for Inmate Education (Instructional) services to be provided as described in the document entitled "Jail Budget 2014-2015", attached hereto as Exhibit "A", and incorporated by reference. COUNTY shall pay DISTRICT Thirteen Thousand Seven Hundred Sixty- Nine Dollars and Ninety-Three Cents (\$13,769.93) for GED Testing Services as described in the document entitled "Jail Budget 2014-15", attached hereto as Exhibit "B", and incorporated by reference. Total compensation under this Agreement shall be Ninety-Nine Thousand Thirt- Seven Dollars and Sixty Cents (\$99,037.60) for both Inmate Education and GED Testing Services. Department of Corrections agrees to pay a Special Education service provider for services using the District's daily rate for that position on an as-needed basis for identified inmates between the ages of (18) and twenty-two (22). Any Special Education service provider costs will be paid by the Inmate Welfare Fund.

- 5. **INSURANCE**. DISTRICT shall submit proof of insurance (including self-insurance, if any) to COUNTY Risk Manager.
- 6. **PRIOR AGREEMENT**. Upon execution of this Agreement, Madera County Contract No. 10147-C-2014 is rescinded.
- 7. **NOTICES**. All notices required by this Agreement shall be in writing and shall be effective upon personal service or deposit in the mail, postage prepaid and addressed as follows:

COUNTY

Department of Corrections 14191 Road 28 Madera, CA 93638

CONTRACTOR

Madera Unified School District 1902 Howard Road Madera, CA 93637

With Copy to

Tanna G. Boyd, Chief Clerk Madera County Board of Supervisors 200 West 4th Street Madera, CA 93637

IN WITNESS WHEREOF the foregoing Agreement is executed on the date and year first above-written.

ATTEST:		COUNTY OF MADERA
Clerk, Board of Supervisors		Chairman, Board of Supervisors
Approved as to Legal Form: COUNTY COUNSEL		MADERA UNIFIED SCHOOL DISTRICT
By: Suche	Ву:	
ACCOUNT NUMBER(S)	Title:	
S:\County Counsel\Corrections\Contracts\Adjunct Contracts\MUSD Ad	dult School.jail	educ program.2014-2015.doc

JAIL BUGET 2014-2015 Exhibit A

BUDGET CATEGORY	Madera Adult FU 11 RS 6015	Madera Adult FU 11 RS 3940	Madera County Jail
INCOME	\$5,515.00	\$10,000.00	
INCOME	ψ0,010.00	Ψ10,000.00	
Personnel			
CERTIFICATED			
1 TEACHER	2,690.40	7,071.21	58,181.19
Total Salary/Wages	2,690.40	7,071.21	58,181.19
Certificated Benefits	977.98	2,569.91	21,144.95
Subtotal: Personnel	3,668.38	9,641.12	79,326.14
Operating Expenses 4000 Instructional Supplies	609.62	358.88	
4000 matractional cupplies	003.02	330.00	
5000 Contracted Services			
Knowledge Core Software	1,000.00		
Subtotal: Operating Expenses	1,609.62	358.88	0.00
TOTAL PERSONNEL & OPERATING	5,278.00	10,000.00	79,326.14
Indirect/Administrative (4.49%)	237.00		5,941.53
Equipment Purchase			
TOTAL BUDGET	5,515.00	10,000.00	85,267.67

^{*233} Day School Calendar, 40 hrs/week of instruction. Jail pays for hours, Resource 3940 pays for 5 hours * Year Round less 3 weeks in July

^{*}Indirect Rate 4.49% + Administrative Rate 3% = 7.49%

JAIL BUGET 2014-2015 Community Ed. GED Testing Center Expenses Exhibit B

BUDGET CATEGORY			Community Ed.
Personnel			
GED Chief Examiner			4 000 00
1 Examiner			4,626.08
Total Salary/Wages			4,626.08
Certificated Benefits			1,073.67
Subtotal: Personnel			5,699.75
Operating Expenses			0.750.00
5800 GED Exam Fee (Est. 50 Candidates @\$135.) 5800 Error Fees (Est. 25 errors x \$15 ea.)		6,750.00 375.00	
5600 End Fees	ESI. 25 end	18 X \$ 15 ea.)	375.00
Subtotal: Operating Expenses	0.00	0.00	7,125.00
TOTAL PERSONNEL & OPERATI	0.00	0.00	12,824.75
*Indirect/Administrative (7.37%)	0.00	0.00	945.18
(13.70)	0.00		3 70.10
Equipment Purchase			
TOTAL BUDGET	0.00	0.00	13,769.93

23 Days to proctor the GED test X 6 hours each day. FY 2014-2015

^{*}Indirect Rate 4.37% + Administrative Rate 3% = 7.37%



Date: July 22, 2014

Subject: Request Approval of Consultant Services Agreement between Madera

Unified School District and California Teaching Fellows Foundation for

ASES funded school sites.

Responsible Staff: Victor Villar, Associate Superintendent of Educational Services

Elizabeth Runyon, Chief Academic Officer

Agenda Placement: Consent

Background/ rationale:

• Services will be provided from August 1, 2014 through June 30, 2015.

- Consultant Services Agreement between Madera Unified School District and California Teaching Fellows Foundation for the ASES funded school sites-year 3 of 3.
- In partnership with Madera Unified School District, California Teaching Fellows Foundation will:
 - Provide After School Programs at all ASES funded Madera Unified School District school sites.(Alpha, Berenda, Chavez, Dixieland, LaVina, Madison, Millview, Monroe, Nishimoto, Parkwood, Pershing, Sierra Vista, Washington, Desmond Middle School and Martin Luther King Jr. Middle School)
 - o Recruit, screen, interview, and place student teams to staff after school programs.
 - o Ensure compliance with all requirements for work in after school programs.
 - o Provide site leadership for Teaching Fellows teams.
 - o Supervise and monitor the work of Teaching Fellows.
 - o Plan professional development in collaboration with CSU, Fresno.
 - o Provide staff for enrollment, organization and implementation of an ongoing professional development plan.
 - Work collaboratively with program staff to develop and maintain quality programs.

Financial impact:

• \$1.338.851.07 – ASES

Superintendent's recommendation:

• The Superintendent recommends the Board approve the Consultant Services Agreement with California Teaching Fellows Foundation.

Supporting documents attached:

- Consultant Services Agreement
- Exhibit A



MADERA UNIFIED SCHOOL DISTRICT

CONSULTANT SERVICES AGREEMENT

This agreement is made and entered into this 23rd day of July 2014 by and between Madera Unified School District ("District") and California Teaching Fellows Foundation ("Consultant").

- Consultant agrees to provide the following specified services:
 After School Program at all ASES funded MUSD school sites. See attached labeled Exhibit "A" for specific services description.
- 2. <u>Term.</u> The Consultant's services described in Paragraph 1 shall commence on August 1, 2014 and shall end on June 30, 2015 unless earlier terminated pursuant to Paragraph 8.
- 3. <u>Payment.</u> District agrees to pay Consultant as follows: \$1,338,851.07 ASES Grant
- 4. <u>Payroll Forms.</u> Consultant agrees to complete the District's consultant payroll form. Consultant agrees that failure to properly complete this form in a timely manner may result in nonpayment to consultant.
- 5. <u>Independent Contractor Status.</u> Consultant and any and all agents and employees of Consultant are agreed to be independent contractors in their performance under this Agreement and are not officers, employees, or agents of the District. Consultant shall retain the right to perform services for others during the term of this Agreement.
- 6. <u>Indemnity.</u> Consultant shall indemnify, defend, and save and hold harmless the District, its Board of Trustees, officers, agents, and employees from any and all claims, damages, losses, causes of actions, and demands, including reasonable attorney's fees and costs, incurred in connection with the processing or defense of any matter, claim, lawsuit or contest arising out of Consultant's performance of or failure to perform the work required by this Agreement.
- 7. <u>Insurance.</u> Consultant agrees to purchase and maintain throughout the term of this Agreement a comprehensive general liability insurance policy to protect Consultant from damages because of bodily injury, including death, and from claims for damages to property which may arise out of or result from Consultant's responsibilities under this Agreement, whether such acts or omissions be by Consultant or anyone directly or indirectly employed by Consultant. This insurance shall name the District as additional insured and shall be written for not less than One Million Dollars (\$1,000,000) per occurrence and One Million Dollars (\$1,000,000) for property damage. A certificate of insurance shall be filed with the District and shall provide that no changes shall be made to such insurance without thirty (30) days prior written notice to the District.
- 8. <u>Termination of Agreement.</u> District may terminate this Agreement for any reason upon written notice to Consultant. In the event of early termination, Consultant shall be paid for satisfactory work performed to the date of termination. The District may then proceed with the work in any manner the district deems proper.
- 9. <u>No Entitlement.</u> Consultant agrees that it has no entitlement to any future contracts or work from District or to any employment or fringe benefits from the District.
- 10. <u>Taxes.</u> Payment to Consultant pursuant to this Agreement will be reported to federal and state taxing authorities as required on the IRS Form 1099. District will not withhold any money from compensation payable to Consultant. In particular, District will not withhold FICA (social security); state or federal unemployment insurance contributions; and/or state or federal income tax or disability insurance. Consultant is independently responsible for the payment of all applicable taxes.
- 11. Governing Law and Venue. This Agreement shall be governed by and construed only in accordance with the laws of the State of California. If any action is initiated involving the application or interpretation of this Agreement, venue shall only lie in the appropriate state court in Madera County or federal court in Fresno County, California.

- 12. <u>Binding Effect.</u> This Agreement shall inure to the benefit of and shall be binding upon the Consultant, the District and their respective successors and assignees.
- 13. <u>Severability.</u> If any provision of this Agreement shall be held invalid or unenforceable by a Court of competent jurisdiction, such holdings shall not invalidate or render unenforceable any other provision of this Agreement.
- 14. <u>Amendment.</u> The terms of this Agreement shall not be amended in any manner whatsoever except by written agreements signed by the parties.
- 15. <u>Entire Agreement.</u> This Agreement constitutes the entire agreement between the parties. There are no oral understandings, side agreements, representation or warranties, expressed or implied, not specified in this Agreement.
- 16. <u>Licenses.</u> Consultant represents that Consultant and all agents and employees of Consultant are licensed by the state of California to perform all the services required by this Agreement. Consultant will maintain all licenses in full force and effect during the term of this Agreement.
- 17. <u>Compliance with Law.</u> Consultant agrees to perform the services contemplated by this Agreement in a professional and a competent manner and in compliance with all local, state and federal laws, and regulations governing the service to be rendered pursuant to this Agreement.
- 18. <u>Board Approval.</u> The parties agree that the effectiveness of the Agreement is contingent upon approval by the District's Board of Trustees.
- 19. <u>Equipment and Materials</u>. Consultant shall provide all equipment, materials, and supplies necessary for the performance of this Agreement. This provision may be negotiable as to the needs of specific children.
- 20. <u>Non-discrimination</u>. Consultant shall not engage in unlawful discrimination in the employment of persons because of race, color national origin, age, ancestry, religion, sex, marital status, medical condition, physical handicap, or other bias prohibited by state or federal law.
- 21. <u>Copyright.</u> Any product, whether in writing or maintained in any other form produced under this Agreement shall be the property of District. District shall have the right to secure a patent, trademark or copyright and the product or information may not be used in any manner without District's written permission.
- 22. In accordance with Education Code Section 39656, this contract is not valid or an enforceable obligation against the District until approved or ratified by motion of the Governing Board duly passed and adopted.

Madera Unified School District	Consultant:
by: Victor Villar Associate Superintendent of Educational Services	Mike M. Snell
(Signature)	(Signature)
Date:	Date:
	Federal ID # 20-0359353 or SSN



The California

Teaching Fellows

Foundation

OFFICE

1177 E. Shaw Ave. Ste. 108 Fresno, CA 93710

PHONE

559-224-9200

FAX

559-224-9204

EMAIL

info@ctff.us

WEB

www.ctff.us

7/2/14

Exhibit "A"

Description of Services

Consultant agrees to provide the following specified services:

In partnership with Madera Unified School District, California Teaching Fellows Foundation will:

- Develop and manage service agreements with participating schools.
- Recruit, screen, interview and place student teams to staff after school programs.
- Insure compliance with all requirements for work in after school programs.
- Provide site leadership for Teaching Fellow teams.
- Supervise and monitor the work of Teaching Fellows.
- Provide accounting and insure proper payment of Teaching Fellows.
- Plan professional development in collaboration with Fresno State.
- Provide staff for enrollment, organization and implementation of an ongoing professional development plan.
- Work collaboratively with program staff to develop and maintain quality programs.





Date: July 22, 2014

Subject: Request Approval of Consultant Services Agreement between Madera

Unified School District and California Teaching Fellows Foundation for

21st CCLC funded school sites.

Responsible Staff: Victor Villar, Deputy Superintendent

Elizabeth Runyon, Chief Academic Officer

Agenda Placement: Consent

Background/ rationale:

• Services will be provided from August 1, 2014 through June 30, 2015.

- Consultant Services Agreement between Madera Unified School District and California Teaching Fellows Foundation for the 21st CCLC funded school sites-year 2 of 5.
- In partnership with Madera Unified School District, California Teaching Fellows Foundation will:
 - Provide After School Programs at all 21st CCLC funded Madera Unified School
 District school sites. (Adams, Alpha, Berenda, Howard, Lincoln, Millview, Monroe,
 Nishimoto, Parkwood, Sierra Vista, Thomas Jefferson, Madera High School,
 Madera South High School and Mt. Vista High School)
 - o Recruit, screen, interview, and place student teams to staff after school programs.
 - o Ensure compliance with all requirements for work in after school programs.
 - o Provide site leadership for Teaching Fellows teams.
 - o Supervise and monitor the work of Teaching Fellows.
 - o Plan professional development in collaboration with CSU, Fresno.
 - o Provide staff for enrollment, organization and implementation of an ongoing professional development plan.
 - Work collaboratively with program staff to develop and maintain quality programs.

Financial impact:

• \$1,164,976.06 – 21st CCLC

Superintendent's recommendation:

• The Superintendent recommends the Board approve the Consultant Services Agreement with California Teaching Fellows Foundation.

Supporting documents attached:

- Consultant Services Agreement
- Exhibit A



MADERA UNIFIED SCHOOL DISTRICT

CONSULTANT SERVICES AGREEMENT

This agreement is made and entered into this 23rd day of July 2014 by and between Madera Unified School District ("District") and California Teaching Fellows Foundation ("Consultant").

- Consultant agrees to provide the following specified services:
 After School Program at all 21st CCLC funded MUSD school sites. See attached labeled Exhibit "A" for specific services description.
- 2. <u>Term.</u> The Consultant's services described in Paragraph 1 shall commence on August 1, 2014 and shall end on June 30, 2015 unless earlier terminated pursuant to Paragraph 8.
- 3. <u>Payment.</u> District agrees to pay Consultant as follows: \$1,164,976.06 21st CCLC Grant
- 4. <u>Payroll Forms.</u> Consultant agrees to complete the District's consultant payroll form. Consultant agrees that failure to properly complete this form in a timely manner may result in nonpayment to consultant.
- 5. <u>Independent Contractor Status.</u> Consultant and any and all agents and employees of Consultant are agreed to be independent contractors in their performance under this Agreement and are not officers, employees, or agents of the District. Consultant shall retain the right to perform services for others during the term of this Agreement.
- 6. <u>Indemnity.</u> Consultant shall indemnify, defend, and save and hold harmless the District, its Board of Trustees, officers, agents, and employees from any and all claims, damages, losses, causes of actions, and demands, including reasonable attorney's fees and costs, incurred in connection with the processing or defense of any matter, claim, lawsuit or contest arising out of Consultant's performance of or failure to perform the work required by this Agreement.
- 7. <u>Insurance.</u> Consultant agrees to purchase and maintain throughout the term of this Agreement a comprehensive general liability insurance policy to protect Consultant from damages because of bodily injury, including death, and from claims for damages to property which may arise out of or result from Consultant's responsibilities under this Agreement, whether such acts or omissions be by Consultant or anyone directly or indirectly employed by Consultant. This insurance shall name the District as additional insured and shall be written for not less than One Million Dollars (\$1,000,000) per occurrence and One Million Dollars (\$1,000,000) for property damage. A certificate of insurance shall be filed with the District and shall provide that no changes shall be made to such insurance without thirty (30) days prior written notice to the District.
- 8. <u>Termination of Agreement.</u> District may terminate this Agreement for any reason upon written notice to Consultant. In the event of early termination, Consultant shall be paid for satisfactory work performed to the date of termination. The District may then proceed with the work in any manner the district deems proper.
- 9. <u>No Entitlement.</u> Consultant agrees that it has no entitlement to any future contracts or work from District or to any employment or fringe benefits from the District.
- 10. <u>Taxes.</u> Payment to Consultant pursuant to this Agreement will be reported to federal and state taxing authorities as required on the IRS Form 1099. District will not withhold any money from compensation payable to Consultant. In particular, District will not withhold FICA (social security); state or federal unemployment insurance contributions; and/or state or federal income tax or disability insurance. Consultant is independently responsible for the payment of all applicable taxes.
- 11. Governing Law and Venue. This Agreement shall be governed by and construed only in accordance with the laws of the State of California. If any action is initiated involving the application or interpretation of this Agreement, venue shall only lie in the appropriate state court in Madera County or federal court in Fresno County, California.

- 12. <u>Binding Effect.</u> This Agreement shall inure to the benefit of and shall be binding upon the Consultant, the District and their respective successors and assignees.
- 13. <u>Severability.</u> If any provision of this Agreement shall be held invalid or unenforceable by a Court of competent jurisdiction, such holdings shall not invalidate or render unenforceable any other provision of this Agreement.
- 14. <u>Amendment.</u> The terms of this Agreement shall not be amended in any manner whatsoever except by written agreements signed by the parties.
- 15. <u>Entire Agreement.</u> This Agreement constitutes the entire agreement between the parties. There are no oral understandings, side agreements, representation or warranties, expressed or implied, not specified in this Agreement.
- 16. <u>Licenses.</u> Consultant represents that Consultant and all agents and employees of Consultant are licensed by the state of California to perform all the services required by this Agreement. Consultant will maintain all licenses in full force and effect during the term of this Agreement.
- 17. <u>Compliance with Law.</u> Consultant agrees to perform the services contemplated by this Agreement in a professional and a competent manner and in compliance with all local, state and federal laws, and regulations governing the service to be rendered pursuant to this Agreement.
- 18. <u>Board Approval.</u> The parties agree that the effectiveness of the Agreement is contingent upon approval by the District's Board of Trustees.
- 19. <u>Equipment and Materials</u>. Consultant shall provide all equipment, materials, and supplies necessary for the performance of this Agreement. This provision may be negotiable as to the needs of specific children.
- 20. <u>Non-discrimination</u>. Consultant shall not engage in unlawful discrimination in the employment of persons because of race, color national origin, age, ancestry, religion, sex, marital status, medical condition, physical handicap, or other bias prohibited by state or federal law.
- 21. <u>Copyright.</u> Any product, whether in writing or maintained in any other form produced under this Agreement shall be the property of District. District shall have the right to secure a patent, trademark or copyright and the product or information may not be used in any manner without District's written permission.
- 22. In accordance with Education Code Section 39656, this contract is not valid or an enforceable obligation against the District until approved or ratified by motion of the Governing Board duly passed and adopted.

Madera Unified School District	Consultant:
by: Victor Villar Associate Superintendent of Educational Services	Mike M. Snell
(Signature)	(Signature)
Date:	Date:
	Federal ID # 20-0359353
	or
	SSN



The California

Teaching Fellows

Foundation

OFFICE

1177 E. Shaw Ave. Ste. 108 Fresno, CA 93710

PHONE

559-224-9200

FAX

559-224-9204

EMAIL

info@ctff.us

WEB

www.ctff.us

7/2/14

Exhibit "A"

Description of Services

Consultant agrees to provide the following specified services:

In partnership with Madera Unified School District, California Teaching Fellows Foundation will:

- Develop and manage service agreements with participating schools.
- Recruit, screen, interview and place student teams to staff after school programs.
- Insure compliance with all requirements for work in after school programs.
- Provide site leadership for Teaching Fellow teams.
- Supervise and monitor the work of Teaching Fellows.
- Provide accounting and insure proper payment of Teaching Fellows.
- Plan professional development in collaboration with Fresno State.
- Provide staff for enrollment, organization and implementation of an ongoing professional development plan.
- Work collaboratively with program staff to develop and maintain quality programs.





Date: July 22, 2014

Subject: Request Approval of Consultant Services Agreement between Madera

Unified School District and California Teaching Fellows Foundation for

services at Eastin Arcola School.

Responsible Staff: Victor Villar, Associate Superintendent of Educational Services

Elizabeth Runyon, Chief Academic Officer

Agenda Placement: Consent

Background/ rationale:

- California Teaching Fellows Foundation will provide After School Program at Eastin Arcola School.
- These services will be provided from August 1, 2014 through June 30, 2015.
- In partnership with Madera Unified School District, California Teaching Fellows Foundation will:
 - o Provide After School Programs at Eastin Arcola School
 - o Recruit, screen, interview, and place student teams to staff after school programs.
 - o Ensure compliance with all requirements for work in after school programs.
 - o Provide site leadership for Teaching Fellows teams.
 - o Supervise and monitor the work of Teaching Fellows.
 - o Plan professional development in collaboration with CSU, Fresno.
 - o Provide staff for enrollment, organization and implementation of an ongoing professional development plan.
 - Work collaboratively with program staff to develop and maintain quality programs.

Financial impact:

• \$74,938.19 – MUSD

Superintendent's recommendation:

• The Superintendent recommends the Board approve the Consultant Services Agreement with California Teaching Fellows Foundation.

Supporting documents attached:

- Consultant Services Agreement
- Exhibit A



MADERA UNIFIED SCHOOL DISTRICT

CONSULTANT SERVICES AGREEMENT

This agreement is made and entered into this 23rd day of July 2014 by and between Madera Unified School District ("District") and California Teaching Fellows Foundation ("Consultant").

- Consultant agrees to provide the following specified services:
 After School Program at Eastin Arcola School. See attached labeled Exhibit "A" for specific services description.
- 2. <u>Term.</u> The Consultant's services described in Paragraph 1 shall commence on August 1, 2014 and shall end on June 30, 2015 unless earlier terminated pursuant to Paragraph 8.
- 3. <u>Payment.</u> District agrees to pay Consultant as follows: \$74,938.19 MUSD
- 4. <u>Payroll Forms.</u> Consultant agrees to complete the District's consultant payroll form. Consultant agrees that failure to properly complete this form in a timely manner may result in nonpayment to consultant.
- Independent Contractor Status. Consultant and any and all agents and employees of Consultant are agreed to be independent contractors in their performance under this Agreement and are not officers, employees, or agents of the District. Consultant shall retain the right to perform services for others during the term of this Agreement.
- 6. <u>Indemnity.</u> Consultant shall indemnify, defend, and save and hold harmless the District, its Board of Trustees, officers, agents, and employees from any and all claims, damages, losses, causes of actions, and demands, including reasonable attorney's fees and costs, incurred in connection with the processing or defense of any matter, claim, lawsuit or contest arising out of Consultant's performance of or failure to perform the work required by this Agreement.
- 7. <u>Insurance.</u> Consultant agrees to purchase and maintain throughout the term of this Agreement a comprehensive general liability insurance policy to protect Consultant from damages because of bodily injury, including death, and from claims for damages to property which may arise out of or result from Consultant's responsibilities under this Agreement, whether such acts or omissions be by Consultant or anyone directly or indirectly employed by Consultant. This insurance shall name the District as additional insured and shall be written for not less than One Million Dollars (\$1,000,000) per occurrence and One Million Dollars (\$1,000,000) for property damage. A certificate of insurance shall be filed with the District and shall provide that no changes shall be made to such insurance without thirty (30) days prior written notice to the District.
- 8. <u>Termination of Agreement.</u> District may terminate this Agreement for any reason upon written notice to Consultant. In the event of early termination, Consultant shall be paid for satisfactory work performed to the date of termination. The District may then proceed with the work in any manner the district deems proper.
- 9. <u>No Entitlement.</u> Consultant agrees that it has no entitlement to any future contracts or work from District or to any employment or fringe benefits from the District.
- 10. <u>Taxes.</u> Payment to Consultant pursuant to this Agreement will be reported to federal and state taxing authorities as required on the IRS Form 1099. District will not withhold any money from compensation payable to Consultant. In particular, District will not withhold FICA (social security); state or federal unemployment insurance contributions; and/or state or federal income tax or disability insurance. Consultant is independently responsible for the payment of all applicable taxes.
- 11. Governing Law and Venue. This Agreement shall be governed by and construed only in accordance with the laws of the State of California. If any action is initiated involving the application or interpretation of this Agreement, venue shall only lie in the appropriate state court in Madera County or federal court in Fresno County, California.

- 12. <u>Binding Effect.</u> This Agreement shall inure to the benefit of and shall be binding upon the Consultant, the District and their respective successors and assignees.
- 13. <u>Severability.</u> If any provision of this Agreement shall be held invalid or unenforceable by a Court of competent jurisdiction, such holdings shall not invalidate or render unenforceable any other provision of this Agreement.
- 14. <u>Amendment.</u> The terms of this Agreement shall not be amended in any manner whatsoever except by written agreements signed by the parties.
- 15. <u>Entire Agreement.</u> This Agreement constitutes the entire agreement between the parties. There are no oral understandings, side agreements, representation or warranties, expressed or implied, not specified in this Agreement.
- 16. <u>Licenses.</u> Consultant represents that Consultant and all agents and employees of Consultant are licensed by the state of California to perform all the services required by this Agreement. Consultant will maintain all licenses in full force and effect during the term of this Agreement.
- 17. <u>Compliance with Law.</u> Consultant agrees to perform the services contemplated by this Agreement in a professional and a competent manner and in compliance with all local, state and federal laws, and regulations governing the service to be rendered pursuant to this Agreement.
- 18. <u>Board Approval.</u> The parties agree that the effectiveness of the Agreement is contingent upon approval by the District's Board of Trustees.
- 19. <u>Equipment and Materials.</u> Consultant shall provide all equipment, materials, and supplies necessary for the performance of this Agreement. This provision may be negotiable as to the needs of specific children.
- 20. <u>Non-discrimination</u>. Consultant shall not engage in unlawful discrimination in the employment of persons because of race, color national origin, age, ancestry, religion, sex, marital status, medical condition, physical handicap, or other bias prohibited by state or federal law.
- 21. <u>Copyright.</u> Any product, whether in writing or maintained in any other form produced under this Agreement shall be the property of District. District shall have the right to secure a patent, trademark or copyright and the product or information may not be used in any manner without District's written permission.
- 22. In accordance with Education Code Section 39656, this contract is not valid or an enforceable obligation against the District until approved or ratified by motion of the Governing Board duly passed and adopted.

Madera Unified School District	Consultant:
by: Victor Villar Associate Superintendent of Educational Services	Mike M. Snell
(Signature)	(Signature)
Date:	Date:
	Federal ID # 20-0359353
	or
	SSN



The California

Teaching Fellows

Foundation

OFFICE

1177 E. Shaw Ave. Ste. 108 Fresno, CA 93710

PHONE

559-224-9200

FAX

559-224-9204

EMAIL

info@ctff.us

WEB

www.ctff.us

7/2/14

Exhibit "A"

Description of Services

Consultant agrees to provide the following specified services:

In partnership with Madera Unified School District, California Teaching Fellows Foundation will:

- Develop and manage service agreements with participating schools.
- Recruit, screen, interview and place student teams to staff after school programs.
- Insure compliance with all requirements for work in after school programs.
- Provide site leadership for Teaching Fellow teams.
- Supervise and monitor the work of Teaching Fellows.
- Provide accounting and insure proper payment of Teaching Fellows.
- Plan professional development in collaboration with Fresno State.
- Provide staff for enrollment, organization and implementation of an ongoing professional development plan.
- Work collaboratively with program staff to develop and maintain quality programs.





Date: July 22, 2014

Subject: Request Approval of Memorandum of Understanding between Madera

Unified School District and Educational Resource Consultants (ERC).

Responsible Staff: Victor Villar, Associate Superintendent of Educational Services

Elizabeth Runyon, Chief Academic Officer

Agenda Placement: Consent

Background/ rationale:

- Educational Resource Consultants (ERC) will provide data analysis and reporting for After School Program to all Madera Unified School District Elementary and Middle schools.
- These services will be provided from August 1, 2014 through June 30, 2015.
- Madera Unified School District will provide Educational Resource Consultants (ERC) with:
 - Student Identification Numbers (SSID), Demographic of all student attendees, student data regarding regular school day attendance and after school attendance.
 All data will be transferred securely over FTP only to provider.

Financial impact:

• None - Educational Resource Consultants (ERC) will be paid as a sub-contractor with the California Teaching Fellows Foundation.

Superintendent's recommendation:

• The Superintendent recommends the Board approve the Memorandum of Understanding with Educational Resource Consultants (ERC).

Supporting documents attached:

- Memorandum of Understanding
- Scope of Work

Memorandum of Understanding After School Program 2014-15

Educational Resource Consultants (ERC) will provide local evaluation services for the Madera Unified School District's (MUSD) after school programs for the 2014-15 school year. Data analysis and reporting will be completed as described in the scope of work, unless modified with mutual consent of the MUSD program administrator.

A timeline for data collection will be established with the designated district representative. MUSD will provide data to after school for all school sites, such as; demographic, regular school attendance, and academic achievement, as specified in the attached Scope of Work. All data will be provided by a unique random numeric ID. All data will be transferred securely over FTP only to provider, details will be outlined in the scope of work. ERC will provide technical support and provide staff training in data collection, as needed.

Contract Period: August 1, 2014 through June 30, 2015. All work will be completed within 60 days of receiving required data.

Payment: ERC will be paid as a sub-contractor with the California Teaching Fellows Foundation.

7/22/2014 7/22/2014

Stephen Price Date Elizabeth Runyon, Chief Academic Officer Date

Educational Resource Consultants Madera Unified School District

Educational Resource Consultants SCOPE OF WORK After School Programs for Madera Unified School District

Educational Resource Consultants (ERC) will provide data analysis and reporting for After School Programs for school year 2014-15.

Required Data:

- Student identification numbers (SSID).
- Demographics of all student attendees (gender, ethnicity, NSLP, grade level, English Learner designation
- Student data regarding regular school day attendance (days enrolled, days absent).
- Student data regarding after school program attendance (start date, number of days attended).
- California High School Exit Examination results.

A timeline for data collection will be established with MUSD's after school program representative. MUSD will provide data to after school for all school sites as outlined above.

Data Analysis and Reporting:

Data analysis and reporting will be done on two levels: district, and school. This means that ERC will produce an "After School Program Report Card" for each of individual school sites that operate after school programs. ERC will also produce a district-level report card that combines data from all schools within the school district.

Each "After School Program Report Card" will include easy-to-read charts, graphs and tables that show the following comparisons.

- Overall number of after school participants.
- Gender, ethnic, grade level, and English learner composition of after school participants compared to non-participants within the current school year.
- The percentage of after school participants who fall within each of five after school attendance categories (1-29 days, 30-59 days, 60-89 days, 90-119 days, and 120 days or more).
- The mean number of days the average after school participant attends the after school program (overall and by grade level).
- Mean changes in after school participants regular day attendance over the previous year (by after school attendance category).
- Mean math scale scores of after school participants by attendance category (also compared to nonparticipants).

Reporting

Reports will be completed and submitted to the Madera Unified School District within 60 days following receipt of all required data. In addition to printed reports, Educational Resource Consultants will present evaluation results at meetings of selected program constituents, upon request of Madera Unified School District.



Date: July 22, 2014

Subject: Request approval of Consultant Services Agreement between Madera

Unified School District and Madera County Arts Council (MCAC).

Responsible Staff: Victor Villar, Associate Superintendent of Educational Services

Elizabeth Runyon, Chief Academic Officer

Agenda Placement: Consent

Background/ rationale:

Madera County Arts Council will assign artists to provide art services to students in the Madera Unified After School Program at multiple sites based on the California State Standards for the Arts.

Financial impact:

• \$4,500 per site- ASES / 21st CCLC Grants
Supplies and Administrative Costs will be paid directly to Consultant. District will pay
the Artists directly at \$23/hour for a combined total not to exceed \$4500 per site.

Superintendent's recommendation:

 The Superintendent recommends the Board approve the Consultant Services Agreement between Madera Unified School District and Madera County Arts Council (MCAC).

Supporting documents attached:

Consultant Services Agreement



MADERA UNIFIED SCHOOL DISTRICT

CONSULTANT SERVICES AGREEMENT

This agreement is made and entered into this 23rd day of July 2014, by and between Madera Unified School District ("District") and Madera County Arts Council (MCAC). ("Consultant").

- Consultant agrees to provide the following specified services:
 MCAC will assign artist to provide art services to students in the Madera Unified School District Afterschool Program at multiple sites based on the California Sate Standards for the Arts.
- 2. <u>Term.</u> The Consultant's services described in Paragraph 1 shall commence on August 11, 2014 and shall end on June 5, 2015 unless earlier terminated pursuant to Paragraph 8.
- 3. Payment. District agrees to pay Consultant as follows:
 \$4500 Per site paid by After School Grant Funds
 Supplies and Administrative Costs will be paid directly to Consultant. District will pay the Artists directly at
 \$23/hour for a combined total not to exceed \$4500 per site.
- 4. <u>Payroll Forms.</u> Consultant agrees to complete the District's consultant payroll form. Consultant agrees that failure to properly complete this form in a timely manner may result in nonpayment to consultant.
- 5. <u>Independent Contractor Status.</u> Consultant and any and all agents and employees of Consultant are agreed to be independent contractors in their performance under this Agreement and are not officers, employees, or agents of the District. Consultant shall retain the right to perform services for others during the term of this Agreement.
- 6. <u>Indemnity.</u> Consultant shall indemnify, defend, and save and hold harmless the District, its Board of Trustees, officers, agents, and employees from any and all claims, damages, losses, causes of actions, and demands, including reasonable attorney's fees and costs, incurred in connection with the processing or defense of any matter, claim, lawsuit or contest arising out of Consultant's performance of or failure to perform the work required by this Agreement.
- 7. <u>Insurance.</u> Consultant agrees to purchase and maintain throughout the term of this Agreement a comprehensive general liability insurance policy to protect Consultant from damages because of bodily injury, including death, and from claims for damages to property which may arise out of or result from Consultant's responsibilities under this Agreement, whether such acts or omissions be by Consultant or anyone directly or indirectly employed by Consultant. This insurance shall name the District as additional insured and shall be written for not less than One Million Dollars (\$1,000,000) per occurrence and One Million Dollars (\$1,000,000) for property damage. A certificate of insurance shall be filed with the District and shall provide that no changes shall be made to such insurance without thirty (30) days prior written notice to the District.
- 8. <u>Termination of Agreement.</u> District may terminate this Agreement for any reason upon written notice to Consultant. In the event of early termination, Consultant shall be paid for satisfactory work performed to the date of termination. The District may then proceed with the work in any manner the district deems proper.
- 9. <u>No Entitlement.</u> Consultant agrees that it has no entitlement to any future contracts or work from District or to any employment or fringe benefits from the District.
- 10. <u>Taxes.</u> Payment to Consultant pursuant to this Agreement will be reported to federal and state taxing authorities as required on the IRS Form 1099. District will not withhold any money from compensation payable to Consultant. In particular, District will not withhold FICA (social security); state or federal unemployment insurance contributions; and/or state or federal income tax or disability insurance. Consultant is independently responsible for the payment of all applicable taxes.
- 11. <u>Governing Law and Venue.</u> This Agreement shall be governed by and construed only in accordance with the laws of the State of California. If any action is initiated involving the application or interpretation of this

Agreement, venue shall only lie in the appropriate state court in Madera County or federal court in Fresno County, California.

- 12. <u>Binding Effect.</u> This Agreement shall inure to the benefit of and shall be binding upon the Consultant, the District and their respective successors and assignees.
- 13. <u>Severability.</u> If any provision of this Agreement shall be held invalid or unenforceable by a Court of competent jurisdiction, such holdings shall not invalidate or render unenforceable any other provision of this Agreement.
- 14. <u>Amendment.</u> The terms of this Agreement shall not be amended in any manner whatsoever except by written agreements signed by the parties.
- 15. <u>Entire Agreement.</u> This Agreement constitutes the entire agreement between the parties. There are no oral understandings, side agreements, representation or warranties, expressed or implied, not specified in this Agreement.
- 16. <u>Licenses.</u> Consultant represents that Consultant and all agents and employees of Consultant are licensed by the state of California to perform all the services required by this Agreement. Consultant will maintain all licenses in full force and effect during the term of this Agreement.
- 17. <u>Compliance with Law.</u> Consultant agrees to perform the services contemplated by this Agreement in a professional and a competent manner and in compliance with all local, state and federal laws, and regulations governing the service to be rendered pursuant to this Agreement.
- 18. <u>Board Approval.</u> The parties agree that the effectiveness of the Agreement is contingent upon approval by the District's Board of Trustees.
- 19. <u>Equipment and Materials.</u> Consultant shall provide all equipment, materials, and supplies necessary for the performance of this Agreement. This provision may be negotiable as to the needs of specific children.
- 20. <u>Non-discrimination</u>. Consultant shall not engage in unlawful discrimination in the employment of persons because of race, color national origin, age, ancestry, religion, sex, marital status, medical condition, physical handicap, or other bias prohibited by state or federal law.
- 21. <u>Copyright.</u> Any product, whether in writing or maintained in any other form produced under this Agreement shall be the property of District. District shall have the right to secure a patent, trademark or copyright and the product or information may not be used in any manner without District's written permission.
- 22. In accordance with Education Code Section 39656, this contract is not valid or an enforceable obligation against the District until approved or ratified by motion of the Governing Board duly passed and adopted.

Madera Unified School District	Consultant: Madera County Arts Council
by: Victor Villar Associate Superintendent of Educational Services	Dianna Marsh, President
(Signature)	(Signature)
Date:	Date:
	Federal ID # <u>942833131</u> or
	SSN



Date: July 22, 2014

Subject: Request Approval of Agreements between Madera Unified School District

(MUSD) and RefPay.com for the 2014-2015 school year for Jack G. Desmond Middle School, Martin Luther King Jr. Middle School and

Thomas Jefferson Middle School.

Responsible Staff: Victor Villar, Associate Superintendent of Educational Services

Marty Bitter, District Athletic Director

Agenda Placement: Consent

Background/ rationale:

- RefPay.com is a web-based system acting as the paymaster as an extension of the MUSD Athletic Departments for the purpose of paying sports officials for their officiating services at Jack G. Desmond Middle School, Martin Luther King Jr. Middle School and Thomas Jefferson Middle School
- Automatic termination on June 5, 2015.

Financial impact:

- Not to exceed \$13,000 Jack G. Desmond Middle School Athletic Fund
- Not to exceed \$13,000 Martin Luther King Jr. Middle School Athletic Fund
- Not to exceed \$13,000 Thomas Jefferson Middle School Athletic Fund

Superintendent's recommendation:

• The Superintendent recommends the Board approve the Agreements between Madera Unified School District (MUSD) and RefPay.com for Jack G. Desmond Middle School, Martin Luther King Jr. Middle School and Thomas Jefferson Middle School.

Supporting documents attached:

- Jack G. Desmond Middle School Agreement
- Martin Luther King Jr. Middle School Agreement
- Thomas Jefferson Middle School Agreement

ATHLETIC OFFICIALS PAYMENT SERVICES AGREEMENT

Recitals

RefPay, and <u>MLK MIDDLE SCHOOL</u> (hereinafter referred to as "School") desire to enter into an agreement for services.

RefPay is a business entity providing payment services to sports officials in the central San Joaquin Valley, California. RefPay's system while acting as the paymaster as an extension of the MUSD Athletic Departments for the purpose of paying sports officials for their officiating services.

School is an educational facility contracting with sports officials to provide officiating services for interscholastic sporting competitions and for which said officials are paid by School.

RefPay and School desire to enter into an agreement whereby RefPay provides a payment service to game officials who officiate athletic events at the request of and on behalf of School. Therefore, it is hereby agreed as follows:

Term

The term of this agreement shall be for the school year 2014-2015, and shall include the following sports <u>FOOTBALL</u>, <u>BOYS & GIRLS VOLLEYBALL</u>, <u>BOYS & GIRLS WATER POLO</u>, <u>BOYS & GIRLS BASKETBALL</u>, <u>WRESTELING</u>, <u>BOYS & GIRLS SCOCCER</u>, <u>SOFTBALL</u>, <u>AND BASEBALL</u>. (any sport not specifically set forth herein is excluded from this agreement.)

This agreement shall terminate automatically on June 5th, 2015. If School desires to retain RefPay for additional services beyond the above recited school year, a new agreement must be executed by the parties.

Fees

MUSD will pay compensation to RefPay for the Services based on \$50.00 per school each month per high school: Not to exceed \$500.00 per school per school year. Middle School rate shall be \$25.00 per school per month not to exceed \$250.00 for school year. District agrees to provide game fee funding along with administrative charges no later than the first schedule contests of Fall, Winter and Spring Sports. District will pay for their play-off games and tournament contest. Paymaster will not be responsible for those contest. Each school can deal directly with each sports specific supervisor for alternative payment methods. Middle Schools are responsible for their Championships.

Additional Services

In the event that additional games are added, after the initial season schedule is provided by School to SJVOA, or in the event that additional officials are added to regular season games, School shall, as soon as is reasonably practicable, provide this additional information to SJVOA. SJVOA and School shall enter into a separate written agreement for the additional services to be provided by SJVOA. Alternatively, SJVOA may, at its sole discretion, determine that no additional fee for services will be required. School will be responsible for any additional game fees which may be due to officials for any such changes in the schedule.

For tournament or post season games, a separate agreement is required between School and SJVOA for the additional services and payment of game officials.

Governing Law

This agreement shall be governed by California Law and the parties hereto agree that any dispute arising from this agreement shall be resolved through binding arbitration in Madera County.

 \square 2 \square

The prevailing party in an action to enforce this agreement or an action for breach of this agreement shall be entitled to reasonable attorneys fees and costs.

Entire Agreement

This agreement represents the entire agreement between the parties. Neither party may rely on any representations made which are not specifically made a part of this written agreement. Any change to this agreement must be in writing and executed by the party to be charged therewith.

Dated:	RefPay
	By:
Dated:	MLK Middle School
	By:
	Victor Villar
	Associate Superintendent of Educational Services

ATHLETIC OFFICIALS PAYMENT SERVICES AGREEMENT

Recitals

RefPay, and <u>JEFFERSON MIDDLE SCHOOL</u> (hereinafter referred to as "School") desire to enter into an agreement for services.

RefPay is a business entity providing payment services to sports officials in the central San Joaquin Valley, California. RefPay's system while acting as the paymaster as an extension of the MUSD Athletic Departments for the purpose of paying sports officials for their officiating services.

School is an educational facility contracting with sports officials to provide officiating services for interscholastic sporting competitions and for which said officials are paid by School.

RefPay and School desire to enter into an agreement whereby RefPay provides a payment service to game officials who officiate athletic events at the request of and on behalf of School. Therefore, it is hereby agreed as follows:

Term

The term of this agreement shall be for the school year 2014-2015, and shall include the following sports <u>FOOTBALL</u>, <u>BOYS & GIRLS VOLLEYBALL</u>, <u>BOYS & GIRLS WATER POLO</u>, <u>BOYS & GIRLS BASKETBALL</u>, <u>WRESTELING</u>, <u>BOYS & GIRLS SCOCCER</u>, <u>SOFTBALL</u>, <u>AND BASEBALL</u>. (any sport not specifically set forth herein is excluded from this agreement.)

This agreement shall terminate automatically on June 5th, 2015. If School desires to retain RefPay for additional services beyond the above recited school year, a new agreement must be executed by the parties.

Fees

MUSD will pay compensation to RefPay for the Services based on \$50.00 per school each month per high school: Not to exceed \$500.00 per school per school year. Middle School rate shall be \$25.00 per school per month not to exceed \$250.00 for school year. District agrees to provide game fee funding along with administrative charges no later than the first schedule contests of Fall, Winter and Spring Sports. District will pay for their play-off games and tournament contest. Paymaster will not be responsible for those contest. Each school can deal directly with each sports specific supervisor for alternative payment methods. Middle Schools are responsible for their Championships.

Additional Services

In the event that additional games are added, after the initial season schedule is provided by School to SJVOA, or in the event that additional officials are added to regular season games, School shall, as soon as is reasonably practicable, provide this additional information to SJVOA. SJVOA and School shall enter into a separate written agreement for the additional services to be provided by SJVOA. Alternatively, SJVOA may, at its sole discretion, determine that no additional fee for services will be required. School will be responsible for any additional game fees which may be due to officials for any such changes in the schedule.

For tournament or post season games, a separate agreement is required between School and SJVOA for the additional services and payment of game officials.

Governing Law

This agreement shall be governed by California Law and the parties hereto agree that any dispute arising from this agreement shall be resolved through binding arbitration in Madera County.

The prevailing party in an action to enforce this agreement or an action for breach of this agreement shall be entitled to reasonable attorneys fees and costs.

Entire Agreement

This agreement represents the entire agreement between the parties. Neither party may rely on any representations made which are not specifically made a part of this written agreement. Any change to this agreement must be in writing and executed by the party to be charged therewith.

Dated:	RefPay
	By:
Dated:	Jefferson Middle School
	By:
	Victor Villar
	Associate Superintendent of Educational Services

ATHLETIC OFFICIALS PAYMENT SERVICES AGREEMENT

Recitals

RefPay, and <u>DESMOND MIDDLE SCHOOL</u> (hereinafter referred to as "School") desire to enter into an agreement for services.

RefPay is a business entity providing payment services to sports officials in the central San Joaquin Valley, California. RefPay's system while acting as the paymaster as an extension of the MUSD Athletic Departments for the purpose of paying sports officials for their officiating services.

School is an educational facility contracting with sports officials to provide officiating services for interscholastic sporting competitions and for which said officials are paid by School.

RefPay and School desire to enter into an agreement whereby RefPay provides a payment service to game officials who officiate athletic events at the request of and on behalf of School. Therefore, it is hereby agreed as follows:

Term

The term of this agreement shall be for the school year 2014-2015, and shall include the following sports <u>FOOTBALL</u>, <u>BOYS & GIRLS VOLLEYBALL</u>, <u>BOYS & GIRLS WATER POLO</u>, <u>BOYS & GIRLS BASKETBALL</u>, <u>WRESTELING</u>, <u>BOYS & GIRLS SCOCCER</u>, <u>SOFTBALL</u>, <u>AND BASEBALL</u>. (any sport not specifically set forth herein is excluded from this agreement.)

This agreement shall terminate automatically on June 5th, 2015. If School desires to retain RefPay for additional services beyond the above recited school year, a new agreement must be executed by the parties.

Fees

MUSD will pay compensation to RefPay for the Services based on \$50.00 per school each month per high school: Not to exceed \$500.00 per school per school year. Middle School rate shall be \$25.00 per school per month not to exceed \$250.00 for school year. District agrees to provide game fee funding along with administrative charges no later than the first schedule contests of Fall, Winter and Spring Sports. District will pay for their play-off games and tournament contest. Paymaster will not be responsible for those contest. Each school can deal directly with each sports specific supervisor for alternative payment methods. Middle Schools are responsible for their Championships.

Additional Services

In the event that additional games are added, after the initial season schedule is provided by School to SJVOA, or in the event that additional officials are added to regular season games, School shall, as soon as is reasonably practicable, provide this additional information to SJVOA. SJVOA and School shall enter into a separate written agreement for the additional services to be provided by SJVOA. Alternatively, SJVOA may, at its sole discretion, determine that no additional fee for services will be required. School will be responsible for any additional game fees which may be due to officials for any such changes in the schedule.

For tournament or post season games, a separate agreement is required between School and SJVOA for the additional services and payment of game officials.

Governing Law

This agreement shall be governed by California Law and the parties hereto agree that any dispute arising from this agreement shall be resolved through binding arbitration in Madera County.

The prevailing party in an action to enforce this agreement or an action for breach of this agreement shall be entitled to reasonable attorneys fees and costs.

Entire Agreement

This agreement represents the entire agreement between the parties. Neither party may rely on any representations made which are not specifically made a part of this written agreement. Any change to this agreement must be in writing and executed by the party to be charged therewith.

Dated:	RefPay
	By:
Dated:	Desmond Middle School
	By:
	Victor Villar
	Associate Superintendent of Educational Services



Date: July 22, 2014

Subject: Request Approval of Agreements between Madera Unified School District

(MUSD) and RefPay.com for the 2014-2015 school year for Madera High

School and Madera South High School.

Responsible Staff: Victor Villar, Associate Superintendent of Educational Services

Marty Bitter, District Athletic Director

Agenda Placement: Consent

Background/ rationale:

RefPay.com is a web-based system acting as the paymaster as an extension of the MUSD
Athletic Departments for the purpose of paying sports officials for their officiating services
at Madera High School and Madera South High School.

• Automatic termination on June 5, 2015.

Financial impact:

- Not to exceed \$27,602 Madera High School Athletic Fund
- Not to exceed \$27,602 Madera South High School Athletic Fund

Superintendent's recommendation:

 The Superintendent recommends the Board approve the Agreements between Madera Unified School District (MUSD) and RefPay.com for Madera High School and Madera South High School.

Supporting documents attached:

- Madera High School Agreement
- Madera South High School Agreement

ATHLETIC OFFICIALS PAYMENT SERVICES AGREEMENT

Recitals

RefPay, and <u>MADERA HIGH SCHOOL</u> (hereinafter referred to as "School") desire to enter into an agreement for services.

RefPay is a business entity providing payment services to sports officials in the central San Joaquin Valley, California. RefPay's system while acting as the paymaster as an extension of the MUSD Athletic Departments for the purpose of paying sports officials for their officiating services.

School is an educational facility contracting with sports officials to provide officiating services for interscholastic sporting competitions and for which said officials are paid by School.

RefPay and School desire to enter into an agreement whereby RefPay provides a payment service to game officials who officiate athletic events at the request of and on behalf of School. Therefore, it is hereby agreed as follows:

Term

The term of this agreement shall be for the school year 2014-2015, and shall include the following sports <u>FOOTBALL</u>, <u>BOYS & GIRLS VOLLEYBALL</u>, <u>BOYS & GIRLS WATER POLO</u>, <u>BOYS & GIRLS BASKETBALL</u>, <u>WRESTELING</u>, <u>BOYS & GIRLS SCOCCER</u>, <u>SOFTBALL</u>, <u>AND BASEBALL</u>. (any sport not specifically set forth herein is excluded from this agreement.)

This agreement shall terminate automatically on June 5th, 2015. If School desires to retain RefPay for additional services beyond the above recited school year, a new agreement must be executed by the parties.

Fees

MUSD will pay compensation to RefPay for the Services based on \$50.00 per school each month per high school: Not to exceed \$500.00 per school per school year. Middle School rate shall be \$25.00 per school per month not to exceed \$250.00 for school year. District agrees to provide game fee funding along with administrative charges no later than the first schedule contests of Fall, Winter and Spring Sports. District will pay for their play-off games and tournament contest. Paymaster will not be responsible for those contest. Each school can deal directly with each sports specific supervisor for alternative payment methods. Middle Schools are responsible for their Championships.

Additional Services

In the event that additional games are added, after the initial season schedule is provided by School to SJVOA, or in the event that additional officials are added to regular season games, School shall, as soon as is reasonably practicable, provide this additional information to SJVOA. SJVOA and School shall enter into a separate written agreement for the additional services to be provided by SJVOA. Alternatively, SJVOA may, at its sole discretion, determine that no additional fee for services will be required. School will be responsible for any additional game fees which may be due to officials for any such changes in the schedule.

For tournament or post season games, a separate agreement is required between School and SJVOA for the additional services and payment of game officials.

Governing Law

This agreement shall be governed by California Law and the parties hereto agree that any dispute arising from this agreement shall be resolved through binding arbitration in Madera County.

The prevailing party in an action to enforce this agreement or an action for breach of this agreement shall be entitled to reasonable attorneys fees and costs.

Entire Agreement

This agreement represents the entire agreement between the parties. Neither party may rely on any representations made which are not specifically made a part of this written agreement. Any change to this agreement must be in writing and executed by the party to be charged therewith.

Dated:	RefPay
	By:
Dated:	Madera High School
	By:
	Victor Villar
	Associate Superintendent of Educational Services

ATHLETIC OFFICIALS PAYMENT SERVICES AGREEMENT

Recitals

RefPay, and <u>MADERA SOUTH HIGH SCHOOL</u> (hereinafter referred to as "School") desire to enter into an agreement for services.

RefPay is a business entity providing payment services to sports officials in the central San Joaquin Valley, California. RefPay's system while acting as the paymaster as an extension of the MUSD Athletic Departments for the purpose of paying sports officials for their officiating services.

School is an educational facility contracting with sports officials to provide officiating services for interscholastic sporting competitions and for which said officials are paid by School.

RefPay and School desire to enter into an agreement whereby RefPay provides a payment service to game officials who officiate athletic events at the request of and on behalf of School. Therefore, it is hereby agreed as follows:

Term

The term of this agreement shall be for the school year 2014-2015, and shall include the following sports _FOOTBALL, BOYS & GIRLS VOLLEYBALL, BOYS & GIRLS WATER POLO, BOYS & GIRLS BASKETBALL, WRESTELING, BOYS & GIRLS SCOCCER, SOFTBALL, AND BASEBALL. (any sport not specifically set forth herein is excluded from this agreement.)

This agreement shall terminate automatically on June 5th, 2015. If School desires to retain RefPay for additional services beyond the above recited school year, a new agreement must be executed by the parties.

Fees

MUSD will pay compensation to RefPay for the Services based on \$50.00 per school each month per high school: Not to exceed \$500.00 per school per school year. Middle School rate shall be \$25.00 per school per month not to exceed \$250.00 for school year. District agrees to provide game fee funding along with administrative charges no later than the first schedule contests of Fall, Winter and Spring Sports. District will pay for their play-off games and tournament contest. Paymaster will not be responsible for those contest. Each school can deal directly with each sports specific supervisor for alternative payment methods. Middle Schools are responsible for their Championships.

Additional Services

In the event that additional games are added, after the initial season schedule is provided by School to SJVOA, or in the event that additional officials are added to regular season games, School shall, as soon as is reasonably practicable, provide this additional information to SJVOA. SJVOA and School shall enter into a separate written agreement for the additional services to be provided by SJVOA. Alternatively, SJVOA may, at its sole discretion, determine that no additional fee for services will be required. School will be responsible for any additional game fees which may be due to officials for any such changes in the schedule.

For tournament or post season games, a separate agreement is required between School and SJVOA for the additional services and payment of game officials.

Governing Law

This agreement shall be governed by California Law and the parties hereto agree that any dispute arising from this agreement shall be resolved through binding arbitration in Madera County. The

prevailing party in an action to enforce this agreement or an action for breach of this agreement shall be entitled to reasonable attorneys fees and costs.

Entire Agreement

This agreement represents the entire agreement between the parties. Neither party may rely on any representations made which are not specifically made a part of this written agreement. Any change to this agreement must be in writing and executed by the party to be charged therewith.

Dated:	RefPay
	By:
Dated:	Madera South High School
	By:
	Victor Villar
	Associate Superintendent of Educational Services

Date: July 22, 2014

Subject: Request Approval of Agreement between Madera Unified School District

Middle Schools (Jefferson, Desmond, King) and BARROWS Training &

Education Physical Therapy Inc. for the 2014-15 school year.

Responsible Staff: Victor Villar, Associate Superintendent of Educational Services

Marty Bitter, District Athletic Director

Agenda Placement: Consent

Background/rationale:

• Agreement between Madera Unified School District and BARROWS Training & Education Physical Therapy Inc. for the 2014-15 school year. Services shall begin on August 4, 2014 and conclude on June 5, 2015.

 BARROWS will provide Athletic Trainers for extra-curricular activities hosted by and traveled to for Madera Unified School District Middle Schools (Jefferson, Desmond, King). They will ensure student safety, rehabilitation if injury occurs, and education regarding physical health.

Financial impact:

• \$1,500.00 (\$50 per game) - General Fund for District Athletics

Superintendent's recommendation:

• The Superintendent recommends the Board approve the Agreement between Madera Unified School District Middle Schools (Jefferson, Desmond, King) and BARROWS Training & Education Physical Therapy Inc. for the 2014-15 school year.

Supporting documents attached:

Agreement

ATHLETIC TRAINER SUPPORT AGREEMENT

AGREEMENT, dated as of the 23rd day of July 2013, between BARROWS Training & Education Physical Therapy (Known there after BARROWS) and Madera Unified School District, *Jefferson*, *King*, & *Desmond Middle Schools*.

WITNESSETH:

WHEREAS, BARROWS maintains and operates an outpatient physical therapy facility with athletic trainers and support employees;

WHEREAS, the District is fully accredited educational institution offering academic and athletic opportunities to its students; and

WHEREAS, BARROWS desires to assist the District's Middle Schools (Jack G. Desmond, Thomas Jefferson, and Martin Luther King Jr.) in providing an athletic training presence and necessary services for both the 7th and 8th grade home football games and the District desires to obtain the assistance of BARROWS to complement its interscholastic football events.

NOW, THEREFORE, in consideration of the mutual covenants and agreements herein set forth, and other good and valuable consideration, the receipt and sufficiency of which is hereby acknowledge, the parties hereby covenant and agree as follows:

- 1. The District shall provide and maintain an appropriate level of athletic training supplies. The District shall be solely responsible for determining the scheduling all football contests.
- 2. BARROWS agrees to provide athletic trainers, who shall be employees of, or under contract with, BARROWS. BARROWS shall be responsible for the payment of all compensation and for providing all employment support and benefits, including workers' compensation coverage, for such athletic trainers.
- 3. BARROWS, using the services of its athletic trainer, shall provide the service listed on Exhibit A hereto. BARROWS' athletic trainer will attend the football games of the middle schools.
- 4. In the event that a school desires BARROWS athletic trainer to cover other School sporting events, BARROWS and the school will attempt to mutually agree on the coverage of the event and the additional fee for such coverage.
- 5. The compensation to be paid by the School and the payment terms are set forth on Exhibit B hereto. Such compensation will cover all the expenses of BARROWS athletic trainer, except when the School requests BARROWS athletic trainer to participate in an out-of-town athletic event requiring travel and/or overnight lodging. In such situations, the School shall provide and pay the direct costs of such additional expenses as they are incurred by or on behalf of BARROWS athletic trainer.
- 6. BARROWS will be responsible for providing general liability and professional liability insurance for its services provided under this Agreement. The School will be responsible

for providing general liability and professional liability insurance for the activities of its employees and agents. Upon written request, both parties shall substantiate to the satisfaction of the other party that such insurance is in full force and effect.

- 7. Nothing in this agreement shall be construed to consider either party or their respective employees as the agents or employees of their own party. Without limiting the generality of the foregoing, BARROWS shall not, and shall not be considered, to exercise any control over the/a team's physician(s) or their professional judgment.
- 8. This agreement shall be effective from the date first written above. The term of the agreement shall begin on August 4, 2015 and terminate on June 5, 2015, subject to the right of either party to terminate this Agreement, for any reason, upon 30 days prior written notice to the other party hereto. This Agreement supersedes and replaces all prior agreements between the parties.

IN WITNESS WHEREOF, the parties have caused this Agreement to be executed by their duly authorized representatives on the day and year first written above.

BARROWS Training & Education Physical Therapy Inc.

By
Daniel R. Barrows P.T.
President/Owner
Madera Unified School District
By
Victor Villar
Associate Superintendent of Educational Services

Exhibit A

Services Provided by BARROWS

- 1. Advise the school as to the supplies and training equipment needed for the athletic training program.
- 2. Monitor athletic injuries and develop injury prevention training programs with the advice and consent of a team physician.
- 3. Coordinate and provide injury follow-up and evaluation for the team physicians.

Exhibit B

Compensation and Payment of Terms for Athletic Trainer of Madera Unified Middle School Football Games.

The school will pay a \$50 per game to BARROWS for the services hereunder, payable monthly or as invoiced.

AGENDA ITEM MADERA UNIFIED SCHOOL DISTRICT

Date: July 22, 2014

Subject: Request Approval of Agreement between Madera Unified School District High

Schools (Madera High School and Madera South High School) and

BARROWS Training & Education Physical Therapy Inc. for the 2014-15

school year.

Responsible Staff: Victor Villar, Associate Superintendent of Educational Services

Marty Bitter, District Athletic Director

Agenda Placement: Consent

Background/rationale:

• Agreement between Madera Unified School District and BARROWS Training & Education Physical Therapy Inc. for the 2014-15 school year. Services shall begin on August 4, 2014 and conclude on June 5, 2015.

• BARROWS will provide Athletic Trainers for extra-curricular activities hosted by and traveled to for Madera Unified School District High Schools (Madera High School and Madera South High School). They will ensure student safety, rehabilitation if injury occurs, and education regarding physical health.

Financial impact:

• \$54,000 - General Fund for District Athletics

Superintendent's recommendation:

• The Superintendent recommends the Board approve the Agreement between Madera Unified School District High Schools (Madera High School and Madera South High School) and BARROWS Training & Education Physical Therapy Inc. for the 2014-15 school year.

Supporting documents attached:

Agreement

ATHLETIC TRAINER SUPPORT AGREEMENT

AGREEMENT, dated as of the 23rd day of July 2014, between BARROWS Training & Education Physical Therapy (Known there after BARROWS) and Madera Unified School District, *Madera High School and Madera South High School*

WITNESSETH:

WHEREAS, BARROWS maintains and operates an outpatient physical therapy facility with athletic trainers and support employees;

WHEREAS, the Schools are fully accredited secondary educational institutions offering academic and athletic opportunities to its students; and

WHEREAS, BARROWS desires to assist the Schools in developing and maintaining an athletic training program and the Schools desire to obtain the assistance of BARROWS to complement its interscholastic athletic events and physical education program.

NOW, THEREFORE, in consideration of the mutual covenants and agreements herein set forth, and other good and valuable consideration, the receipt and sufficiency of which is hereby acknowledge, the parties hereby covenant and agree as follows:

- 1. The Schools shall provide and maintain an appropriate level of athletic training supplies and provide appropriate space for the conduct of any athletic training program, including appropriate equipment for the development of preventative programs. The Schools agree to provide appropriate support for the development of a student athletic training program. The Schools shall be solely responsible for determining the times of practice and for scheduling all athletic programs. The Schools agree to identify one or more duly licensed physicians who will be available and serve as "team physicians."
- 2. BARROWS agrees to provide athletic trainers, who shall be employees of, or under contract with, BARROWS. BARROWS shall be responsible for the payment of all compensation and for providing all employment support and benefits, including workers' compensation coverage, for such athletic trainers. BARROWS, with the consent of the school, shall designate an individual to serve as the primary athletic trainer. The primary athletic trainer shall coordinate coverage with the athletic director of *Madera High School and Madera South High School*.
- 3. BARROWS, using the services of its athletic trainer, shall provide the service listed on Exhibit A hereto. BARROWS' athletic trainer will attend the practices and games of the Schools, except where the schools has scheduled two or more events at the same time. In the event of a conflict in the scheduling of the above practices or games, BARROWS athletic trainer, in conjunction with the School's athletic director, will determine which athletic events are to be covered.
- 4. The hours provided by BARROWS hereunder shall not exceed 35 hours per week at each school site. An additional five hours per week can be used at the discretion of the school's athletic director to cover additional events as needed. In the event that the Schools desire BARROWS athletic trainer to cover other School sporting events,

BARROWS and the Schools will attempt to mutually agree on the coverage of the event and the additional fee for such coverage.

- 5. The compensation to be paid by the Schools and the payment terms are set forth on Exhibit B hereto. Such compensation will cover all the expenses of BARROWS athletic trainers, except when the Schools requests BARROWS athletic trainer to participate in an out-of-town athletic event requiring travel and/or overnight lodging. In such situations, the Schools shall provide and pay the direct costs of such additional expenses as they are incurred by or on behalf of BARROWS athletic trainer.
- 6. BARROWS will be responsible for providing general liability and professional liability insurance for its services provided under this Agreement. The Schools will be responsible for providing general liability and professional liability insurance for the activities of its employees and agents. Upon written request, both parties shall substantiate to the satisfaction of the other party that such insurance is in full force and effect. The Schools' team physicians shall be responsible for providing their own professional liability insurance.
- 7. Nothing in this agreement shall be construed to consider either party or their respective employees as the agents or employees of their own party. Without limiting the generality of the foregoing, BARROWS shall not, and shall not be considered, to exercise any control over the Schools' team physicians or their professional judgment.
- 8. This agreement shall be effective from the date first written above. The term of the agreement shall begin on August 4, 2014 and terminate on June 5, 2015, subject to the right of either party to terminate this Agreement, for any reason, upon 30 days prior written notice to the other party hereto. This Agreement supersedes and replaces all prior agreements between the parties.

IN WITNESS WHEREOF, the parties have caused this Agreement to be executed by their duly authorized representatives on the day and year first written above.

BARROWS Training & Education Physical Therapy Inc.

By	
<i>,</i>	Daniel R. Barrows P.T.
	President/Owner
M	adam Unified Cabaal District
IVI	adera Unified School District
By	
•	Victor Villar
Associate S	uperintendent of Educational Services

Exhibit A

Services Provided by BARROWS

- 1. Coordinate the establishment of an athletic training room at each School.
- 2. Advise the schools as to the supplies and training equipment needed for the athletic training program.
- 3. Assist the Schools faculty and athletic coaching staff in the design and implementation of a student athletic training program.
- 4. Assist the schools faculty and athletic coaching staff in the design and implementation of an education program for the Schools' athletic coaching staff.
- 5. Provide conditioning and flexibility training suggestions to the Schools' coaching staff with the advice and consent of a team physician.
- 6. Assist a team physician in designing and implementing a medical records system for athletic injuries.
- 7. Monitor athletic injuries and develop injury prevention training programs with the advice and consent of a team physician.
- 8. Coordinate and provide injury follow-up and evaluation for the team physicians.

Exhibit B

Compensation and Payment of Terms for Athletic Trainers for Madera High School and Madera South High School

The District will pay a total of \$54,000 per year to BARROWS for the services hereunder, payable in two equal installments of \$27,000 each payable as follows: \$27,000 payable on or before the 15th of September 2014 and \$27,000 on or before the 15th of February 2015.

- A. Will provide 40 hours per week coverage for the fall semester beginning August 4th through December 31st 2014.
- B. Will provide 30 hours per week coverage for the spring semester beginning January 1st through June 5th 2015.
- C. All summer camps/weekend events shall be additional cost and negotiated for times, dates and compensation. (See Exhibit C)

Exhibit C

Note: Priority of covered events shall be decided between site Athletic Trainer Certified (ATC) and school Athletic Director (AD).

- 1. No additional charges shall occur for events that occur on site during normal coverage ATC contract hours.
- 2. Tournaments-A flat rate of \$100.00 per day or \$50.00 half-day rate (up to 3 hours) shall be charged. If over 8 hours, additional charge of \$15.00 per hour.
- 3. MULES- These events occur on average of 5 times a year. Graduate students from ROP or current top ROP student will attend the games, (indirect supervision by acting site ATC). Same fee schedule shall apply as with tournaments.
- 4. All camps- Following the last day of the school year, 1 week prior to start of new school year, all rates will be negotiated by ATC with sport program coach directly.



AGENDA ITEM MADERA UNIFIED SCHOOL DISTRICT

Date: July 22, 2014

Subject: Request Approval of Consultant Services Agreement between Madera

Unified School District and All About Dance/All About Gymnastics

(AADAAG) for the 2014-2015 school year.

Responsible Staff: Victor Villar, Associate Superintendent of Educational Services

Marty Bitter, District Athletic Director

Agenda Placement: Consent

Background/ rationale:

• All About Dance/All About Gymnastics (AADAAG) a business entity located in Madera, California providing an athletic facility for middle school and high school gymnastics for the 2014-2015 school year with an automatic termination on June 5, 2015.

• All About Dance/All About Gymnastics (AADAAG) will provide a facility for gymnastics practices and competition.

Financial impact:

• \$6,000.00 - District Athletic Fund

Superintendent's recommendation:

• The Superintendent recommends the Board approve the Consultant Services Agreement between Madera Unified School District and All About Dance/All About Gymnastics (AADAAG for the 2014-2015 school year.

Supporting documents attached:

• Consultant Services Agreement



MADERA UNIFIED SCHOOL DISTRICT

CONSULTANT SERVICES AGREEMENT

This agreement is made and entered into this <u>23rd day of July, 2014</u>, by and between Madera Unified School District ("District") and <u>All About Dance/All About Gymnastics (AADAAG)</u> ("Consultant").

- 1. Consultant agrees to provide the following specified services:
 - A. AADAAG shall provide oversight, supervision, and assistance in training District students volunteering to participate in the High School and Middle School gymnastics teams. Training programs shall be determined at AADAAG discretion with input from District instructors.
 - B. AADAAG shall provide all labor, equipment and space, and pay all other expenses reasonably necessary to provide these training services.
 - **C.** The parties shall mutually agree upon scheduling of the training facilities and scheduling of the use of training equipment.
 - D. Additional programs may be added to permit additional student volunteers to use training facilities from AADAAG pursuant to terms to be negotiated.
- 2. <u>Term.</u> The Consultant's services described in Paragraph 1 shall commence on August 1, 2014 and shall end at the conclusion of the school's season of sport unless earlier terminated pursuant to Paragraph 8.
- 3. <u>Payment.</u> District agrees to pay Consultant as follows: District will pay AAGAAD \$6000.00 for the 2014-2015 school year. Full payment is due upon execution of this Agreement.
- 4. <u>Payroll Forms.</u> Consultant agrees to complete the District's consultant payroll form. Consultant agrees that failure to properly complete this form in a timely manner may result in nonpayment to consultant.
- 5. <u>Independent Contractor Status.</u> Consultant and any and all agents and employees of Consultant are agreed to be independent contractors in their performance under this Agreement and are not officers, employees, or agents of the District. Consultant shall retain the right to perform services for others during the term of this Agreement.
- 6. <u>Indemnity.</u> Consultant shall indemnify, defend, and save and hold harmless the District, its Board of Trustees, officers, agents, and employees from any and all claims, damages, losses, causes of actions, and demands, including reasonable attorney's fees and costs, incurred in connection with the processing or defense of any matter, claim, lawsuit or contest arising out of Consultant's performance of or failure to perform the work required by this Agreement.
- 7. <u>Insurance.</u> Consultant agrees to purchase and maintain throughout the term of this Agreement a comprehensive general liability insurance policy to protect Consultant from damages because of bodily injury, including death, and from claims for damages to property which may arise out of or result from Consultant's responsibilities under this Agreement, whether such acts or omissions be by Consultant or anyone directly or indirectly employed by Consultant. This insurance shall name the District as additional insured and shall be written for not less than Two Million Dollars (\$2,000,000) per occurrence, Five Million (5,000,000) aggregated liability coverage and One Million Dollars (\$1,000,000) for property damage. A certificate of insurance shall be filed with the District and shall provide that no changes shall be made to such insurance without thirty (30) days prior written notice to the District.

For any claims related to this contract, the Consultant's insurance coverage shall be primary insurance as respects the District, its officers, officials, employees, and volunteers. Any insurance or self-insurance maintained by the District, its officer's, officials, or volunteers shall be excess of the Consultant's insurance and shall not contribute with it.

Waiver of Subrogation

Consultant hereby grants to District a waiver of any rights to subrogation, which any insurer of said Consultant may acquire against the District by virtue of the payment of any loss such insurance. Consultant agrees to obtain any endorsement that may be necessary to effect this waiver of subrogation, but this provision applies regardless of whether or not the District has received a waiver of subrogation endorsement from the insurer.

8. <u>Termination of Agreement.</u> District may terminate this Agreement for any reason upon written notice to Consultant. In the event of early termination, Consultant shall be paid for satisfactory work performed to the date of termination. The District may then proceed with the work in any manner the district deems proper.

- 9. <u>No Entitlement.</u> Consultant agrees that it has no entitlement to any future contracts or work from District or to any employment or fringe benefits from the District.
- 10. <u>Taxes.</u> Payment to Consultant pursuant to this Agreement will be reported to federal and state taxing authorities as required on the IRS Form 1099. District will not withhold any money from compensation payable to Consultant. In particular, District will not withhold FICA (social security); state or federal unemployment insurance contributions; and/or state or federal income tax or disability insurance. Consultant is independently responsible for the payment of all applicable taxes.
- 11. <u>Governing Law and Venue.</u> This Agreement shall be governed by and construed only in accordance with the laws of the State of California. If any action is initiated involving the application or interpretation of this Agreement, venue shall only lie in the appropriate state court in Madera County or federal court in Fresno County, California.
- 12. <u>Binding Effect.</u> This Agreement shall inure to the benefit of and shall be binding upon the Consultant, the District and their respective successors and assignees.
- 13. <u>Severability.</u> If any provision of this Agreement shall be held invalid or unenforceable by a Court of competent jurisdiction, such holdings shall not invalidate or render unenforceable any other provision of this Agreement.
- 14. <u>Amendment.</u> The terms of this Agreement shall not be amended in any manner whatsoever except by written agreements signed by the parties.
- 15. <u>Entire Agreement.</u> This Agreement constitutes the entire agreement between the parties. There are no oral understandings, side agreements, representation or warranties, expressed or implied, not specified in this Agreement.
- 16. <u>Licenses.</u> Consultant represents that Consultant and all agents and employees of Consultant are licensed by the state of California to perform all the services required by this Agreement. Consultant will maintain all licenses in full force and effect during the term of this Agreement.
- 17. <u>Compliance with Law.</u> Consultant agrees to perform the services contemplated by this Agreement in a professional and a competent manner and in compliance with all local, state and federal laws, and regulations governing the service to be rendered pursuant to this Agreement.
- 18. <u>Board Approval.</u> The parties agree that the effectiveness of the Agreement is contingent upon approval by the District's Board of Trustees.
- 19. <u>Equipment and Materials.</u> Consultant shall provide all equipment, materials, and supplies necessary for the performance of this Agreement. This provision may be negotiable as to the needs of specific children.
- 20. <u>Non-discrimination</u>. Consultant shall not engage in unlawful discrimination in the employment of persons because of race, color national origin, age, ancestry, religion, sex, marital status, medical condition, physical handicap, or other bias prohibited by state or federal law.
- 21. <u>Copyright.</u> Any product, whether in writing or maintained in any other form produced under this Agreement shall be the property of District. District shall have the right to secure a patent, trademark or copyright and the product or information may not be used in any manner without District's written permission.
- 22. In accordance with Education Code Section 39656, this contract is not valid or an enforceable obligation against the District until approved or ratified by motion of the Governing Board duly passed and adopted.

Madera Unified School District	Consultant: All About Dance/All About Gymnastics
by: Victor Villar Associate Superintendent of Educational Services	Alexis Hix, Owner
(Signature)	(Signature)
Date:	Date:
	Federal ID #
	or
	SSN



AGENDA ITEM MADERA UNIFIED SCHOOL DISTRICT

Date: July 22, 2014

Subject: Request Approval of Consultant Services Agreement between Madera

Unified School District and The Powell Project C323

Responsible Staff: Edward C. González, Superintendent

Agenda Placement: Consent

Background/ rationale:

Mr. Larry L. Powell, former Superintendent of Schools for Fresno County will be our keynote speaker at our MUSD Institute Day to be held on August 8, 2014.

Financial impact:

\$2,000. General Fund.

Superintendent's recommendation:

The Superintendent recommends the Board approve the Consultant Services Agreement between Madera Unified School District and The Powell Project C323.

Supporting documents attached:

Consultant Agreement.



MADERA UNIFIED SCHOOL DISTRICT

CONSULTANT SERVICES AGREEMENT

This agreement is made and entered into this 23rd day of July 2014, by and between Madera Unified School District ("District") and The Powell Project C323 (Larry L. Powell) ("Consultant").

- 1. Consultant agrees to provide the following specified services:
 - Mr. Larry L Powell will be the keynote speaker at the MUSD Institute Day.
- 2. <u>Term.</u> The Consultant's services described in Paragraph 1 shall commence on August 8, 2014 and shall end on August 8, 2014 unless earlier terminated pursuant to Paragraph 8.
- 3. Payment. District agrees to pay Consultant as follows:
 - Two thousand dollars (\$2,000) payable to The Powell Project C323.
- 4. <u>Payroll Forms.</u> Consultant agrees to complete the District's consultant payroll form. Consultant agrees that failure to properly complete this form in a timely manner may result in nonpayment to consultant.
- 5. <u>Independent Contractor Status.</u> Consultant and any and all agents and employees of Consultant are agreed to be independent contractors in their performance under this Agreement and are not officers, employees, or agents of the District. Consultant shall retain the right to perform services for others during the term of this Agreement.
- 6. <u>Indemnity.</u> Consultant shall indemnify, defend, and save and hold harmless the District, its Board of Trustees, officers, agents, and employees from any and all claims, damages, losses, causes of actions, and demands, including reasonable attorney's fees and costs, incurred in connection with the processing or defense of any matter, claim, lawsuit or contest arising out of Consultant's performance of or failure to perform the work required by this Agreement.
- 7. <u>Insurance.</u> Consultant agrees to purchase and maintain throughout the term of this Agreement a comprehensive general liability insurance policy to protect Consultant from damages because of bodily injury, including death, and from claims for damages to property which may arise out of or result from Consultant's responsibilities under this Agreement, whether such acts or omissions be by Consultant or anyone directly or indirectly employed by Consultant. This insurance shall name the District as additional insured and shall be written for not less than One Million Dollars (\$1,000,000) per occurrence and One Million Dollars (\$1,000,000) for property damage. A certificate of insurance shall be filed with the District and shall provide that no changes shall be made to such insurance without thirty (30) days prior written notice to the District.
- 8. <u>Termination of Agreement.</u> District may terminate this Agreement for any reason upon written notice to Consultant. In the event of early termination, Consultant shall be paid for satisfactory work performed to the date of termination. The District may then proceed with the work in any manner the district deems proper.
- 9. <u>No Entitlement.</u> Consultant agrees that it has no entitlement to any future contracts or work from District or to any employment or fringe benefits from the District.
- 10. <u>Taxes.</u> Payment to Consultant pursuant to this Agreement will be reported to federal and state taxing authorities as required on the IRS Form 1099. District will not withhold any money from compensation payable to Consultant. In particular, District will not withhold FICA (social security); state or federal unemployment insurance contributions; and/or state or federal income tax or disability insurance. Consultant is independently responsible for the payment of all applicable taxes.
- 11. Governing Law and Venue. This Agreement shall be governed by and construed only in accordance with the laws of the State of California. If any action is initiated involving the application or interpretation of this Agreement, venue shall only lie in the appropriate state court in Madera County or federal court in Fresno County, California.

- 12. <u>Binding Effect.</u> This Agreement shall inure to the benefit of and shall be binding upon the Consultant, the District and their respective successors and assignees.
- 13. <u>Severability.</u> If any provision of this Agreement shall be held invalid or unenforceable by a Court of competent jurisdiction, such holdings shall not invalidate or render unenforceable any other provision of this Agreement.
- 14. <u>Amendment.</u> The terms of this Agreement shall not be amended in any manner whatsoever except by written agreements signed by the parties.
- 15. <u>Entire Agreement.</u> This Agreement constitutes the entire agreement between the parties. There are no oral understandings, side agreements, representation or warranties, expressed or implied, not specified in this Agreement.
- 16. <u>Licenses.</u> Consultant represents that Consultant and all agents and employees of Consultant are licensed by the state of California to perform all the services required by this Agreement. Consultant will maintain all licenses in full force and effect during the term of this Agreement.
- 17. <u>Compliance with Law.</u> Consultant agrees to perform the services contemplated by this Agreement in a professional and a competent manner and in compliance with all local, state and federal laws, and regulations governing the service to be rendered pursuant to this Agreement.
- 18. <u>Board Approval.</u> The parties agree that the effectiveness of the Agreement is contingent upon approval by the District's Board of Trustees.
- 19. <u>Equipment and Materials.</u> Consultant shall provide all equipment, materials, and supplies necessary for the performance of this Agreement. This provision may be negotiable as to the needs of specific children.
- 20. <u>Non-discrimination</u>. Consultant shall not engage in unlawful discrimination in the employment of persons because of race, color national origin, age, ancestry, religion, sex, marital status, medical condition, physical handicap, or other bias prohibited by state or federal law.
- 21. <u>Copyright.</u> Any product, whether in writing or maintained in any other form produced under this Agreement shall be the property of District. District shall have the right to secure a patent, trademark or copyright and the product or information may not be used in any manner without District's written permission.
- 22. In accordance with Education Code Section 39656, this contract is not valid or an enforceable obligation against the District until approved or ratified by motion of the Governing Board duly passed and adopted.

Madera Unified School District	Consultant:
by: Edward C. González SUPERINTENDENT	The Powell Project C323 (print name or agency)
(signature)	(signature)
Date:	Date:
	Federal ID #
	or
	SSN



AGENDA ITEM MADERA UNIFIED SCHOOL DISTRICT

Date: July 22, 2014

Subject: Issuance of Expulsion/Readmission Orders

Responsible Staff: Victor Villar, Associate Superintendent of Educational Services

Dr. Michael Mueller, Director of Student Services

Agenda Placement: Consent

Background/rationale:

The Governing Board is requested to adopt the findings, conclusions and recommendations related to the possible expulsion or readmission of pupils as these are presented to the board in one or more of the following forms of documentation:

- Report(s) of Administrative hearing Panel(s)
- Expulsion Status Review Report(s) by the Superintendent's Designee
- Stipulated Expulsion Agreement(s)

The Governing Board is also requested to issue orders consistent with the above referenced findings, conclusions and recommendations related to the possible expulsion or readmission of pupils in the cases of the following students, herein identified by their district-assigned identification numbers: 202658, 17190, 303085, 301104, 404130, 16011, 1002627, 17183, 501175, 10154, 5296, 6966, 7373, 302018, 503569, 402436, 301404, 303607, 17406, 603816, 601613, 1008395, 301548, 3756, 601288, 501171, 8569, 12262, 12413, 7573, 17362, 12616, 403879, 4822, 303467, 602158, 501994, 1002088, 301706, 12335, 304051, 601275, 1008169, 503998, 503051, 17462, 502686, 2187, 602579, 301301, 502267, 502004, 601980, 602943, 403221, 9078, 701501, 200673, 301757 and 15139.

Financial impact: None.

Superintendent's recommendation:

The Superintendent recommends adoption of the findings, conclusions and recommendations made by staff.

Supporting documents attached:

Confidential information regarding each student is provided to the Board under separate cover.



AGENDA ITEM MADERA UNIFIED SCHOOL DISTRICT

Date: July 22, 2014

Subject: Approval of 2014-15 Adopted Budget Reports for District

Authorized Charter Schools

Responsible Staff: Edward C. González, Superintendent

Teri Bradshaw, Director of Fiscal Services

Agenda Placement: Consent

Background/ rationale:

The Board is requested to approve the 2014-15 Adopted Budget Reports for Sherman Thomas Charter, Sherman Thomas Charter High, and Ezequiel Tafoya Alvarado Academy.

The District authorized charter schools projected ending fund balance for the 2014-15 fiscal year is recapped below.

Recap of 2014-15 Adopted Budget Projected Ending Fund Balance

	Sherman Thomas	Sherman Thomas	Ezequiel Tafoya
	Charter	Charter High	Alvarado
Projected Ending Fund Balance	\$389,379.96	\$142,764.09	\$445,838.80
% Reserve	22.57%	38.32%	12.36%

Financial impact:

None

Superintendent's recommendation:

Superintendent recommends approval of the 2014-15 Adopted Budget for Sherman Thomas Charter, Sherman Thomas Charter High, and Ezequiel Tafoya Alvarado Academy.

Supporting documents attached:

2014-15 Adopted Budget for: Sherman Thomas Charter Sherman Thomas Charter High Ezequiel Tafoya Alvarado Academy

SHERMAN THOMAS CHARTER 2014-15 Adopted Budget

Sherman Thomas Charter Madera Unified Madera County

July 1 Budget (Single Adoption) Fiscal Year 2014-15 Charter School Certification

20 65243 0100016 Form CB

Charter Number:

20652430100016

Education Co Signed:	ARTER SCHOOL BUDGET REPORT: This report is ode Section 47604.33(a). Charter School Official (Original signature required)	Date: 6/10/2014
Printed Name:	Roger Leach	Title: <u>Director</u>
American de la constantina del constantina de la constantina de la constantina del constantina de la constantina de la constantina del		
	information on the budget report, please contact:	
Charter S	School Contact:	
Charter S	School Contact:	
Charter S Sharon J Name	School Contact:	
Charter S Sharon J Name	School Contact: ohnston	
Charter S Sharon J Name Financial	School Contact: ohnston Consultant	

132

Printed: 5/27/2014 3:50 PM

e in a second contract of the	G = General Ledger Data; S = Supplemental Data	at kandadayahkan mendarah radarah erati ertamasi kadi Addalah dada dada dada dada ana sengen mejepenjengan meje	
Form	Description	Data Supp 2013-14 Estimated Actuals	lied For: 2014-15 Budget
01	General Fund/County School Service Fund	GS	GS
11	Adult Education Fund		
12	Child Development Fund		
13	Cafeteria Special Revenue Fund		
14	Deferred Maintenance Fund		
15	Pupil Transportation Equipment Fund		
17	Special Reserve Fund for Other Than Capital Outlay Projects		
18	School Bus Emissions Reduction Fund		
19	Foundation Special Revenue Fund		
20	Special Reserve Fund for Postemployment Benefits		
21	Building Fund		
25	Capital Facilities Fund		
30	State School Building Lease-Purchase Fund		
35	County School Facilities Fund		
40	Special Reserve Fund for Capital Outlay Projects		
49	Capital Project Fund for Blended Component Units		
51	Bond Interest and Redemption Fund		
52	Debt Service Fund for Blended Component Units		
53	Tax Override Fund		
56	Debt Service Fund		
57	Foundation Permanent Fund		
61	Cafeteria Enterprise Fund	**************************************	
62	Charter Schools Enterprise Fund		
63	Other Enterprise Fund		
66	Warehouse Revolving Fund		
67	Self-Insurance Fund		
71	Retiree Benefit Fund		
73	Foundation Private-Purpose Trust Fund		
76	Warrant/Pass-Through Fund		
95	Student Body Fund		
76A	Changes in Assets and Liabilities (Warrant/Pass-Through)		
95A	Changes in Assets and Liabilities (Varianti ass-Through) Changes in Assets and Liabilities (Student Body)		
A	Average Daily Attendance	S	S
ASSET	Schedule of Capital Assets	3	3
CASH	Cashflow Worksheet	,	
CB			S
1	Budget Certification		
CHG	Change Order Form	1400000 COMMANDER OF STREET CONTROL OF STREET CO	
DEBT	Schedule of Long-Term Liabilities	~~	
ICR	Indirect Cost Rate Worksheet	GS	
L	Lottery Report	GS	
NCMOE	No Child Left Behind Maintenance of Effort	GS	
SEAS	Special Education Revenue Allocations Setup (SELPA Selection)		
SIAA	Summary of Interfund Activities - Actuals		
SIAB	Summary of Interfund Activities - Budget		

			- 406	2013_14 Estimated Astuals	9	MANAGEMENT OF THE STATE OF THE			
chánaga cup		•		7-14 Estilliated Actua	2	PARTICLES OF CONCENTRATION OF THE PARTICLES OF THE PARTIC	2014-15 Budget		
Description	Resource Codes	Object Codes	Unrestricted (A)	Restricted (B)	Total Fund col. A + B (C)	Unrestricted	Restricted	Total Fund col. D + E	% Diff Column
A. REVENUES							(5)	(L)	<u>ــ</u> د د
1) LCFF Sources		8010-8099	1,331,687.00	0.00	1.331,687,00	1 412 229 00	o c	440 000 00	ò
2) Federal Revenue		8100-8299	25,000,00	1,480.00	26,480.00	25.000.00	1 280 00	1,412,229.00	0.0%
3) Other State Revenue		8300-8599	29,386.00	296,236.00	325,622.00	28.200.00	253 150 00	281 350 00	12 60/
4) Other Local Revenue		8600-8799	3,200.00	00:00	3.200.00	5,200,00	00.00	200.00	-13.070
5) TOTAL, REVENUES			1,389,273.00	297,716.00	1,686,989.00	1.470.629.00	254 430 00	1 725 050 00	700.0
B. EXPENDITURES						March Control of the		1,7 23,033.00	2.370
1) Certificated Salaries		1000-1999	546,874.00	0.00	546,874.00	596,053.00	00.0	596 053 00	%U 0
2) Classified Salaries		2000-2999	181,285.00	0.00	181,285.00	196,925.00	00:00	196.925.00	8.6%
3) Employee Benefits		3000-3999	222,453.00	0.00	222,453.00	175,034.00	0.00	175.034.00	-21.3%
4) Books and Supplies		4000-4999	124,840.00	43,352.00	168,192.00	149,800.00	6,150.00	155.950.00	-7.3%
5) Services and Other Operating Expenditures	Ş	2000-2999	272,192.00	238,781.00	510,973.00	317,817.00	233,280.00	551.097.00	7 9%
6) Capital Outlay		6669-0009	41,629.00	15,583.00	57,212.00	35,000.00	15,000.00	20.000.00	.12.6%
7) Other Outgo (excluding Transfers of Indirect Costs)	ಕ	7100-7299 7400-7499	00:00	0.00	0.00	0.00	00'0	00 0	%00
8) Other Outgo - Transfers of Indirect Costs		7300-7399	0.00	00.0	0.00	0.00	0.00	00 0	%0 O
9) TOTAL, EXPENDITURES	A PROFESSIONAL STREET, CONTRACTOR OF STREET, CONTRACTOR OF STREET, CONTRACTOR OF STREET, CONTRACTOR OF STREET,		1,389,273.00	297,716.00	1,686,989.00	1,470,629.00	254.430.00	1 725 059 00	2 3%
C. EXCESS (DEFICIENCY) OF REVENUES OVER EXPENDITURES BEFORE OTHER FINANCING SOURCES AND USES (A5 - B9)	(6		00.0	O	00 0	c c	C		
D. OTHER FINANCING SOURCES/USES			Obsession of the second of the			0.00	0.00	00:0	0.0%
Interfund Transfers a) Transfers in		8900-8929	000	c c	C		1	grand A.B. Taly (1), N. Y. S. Standard	
b) Transfers Out		7600-7629	00:00	00:0	00.0	00.0	0.00	00.00	%0.0
2) Other Sources/Uses							000	00.0	0.0%
a) oog oo		8/89-0588	0.00	0.00	00.00	0.00	0.00	0.00	%0.0
b) Uses		7630-7699	0.00	0.00	00.00	00:00	0.00	0.00	%0.0
3) Contributions		8980-8999	00:00	00:00	0.00	00.00	0.00	0.00	0.0%
4) TOTAL, OTHER FINANCING SOURCES/USES	JSES	ALCO CONTRACTOR CONTRA	00.0	00.00	0.00	00:00	0.00	0.00	0.0%

134

L			2013	2013-14 Estimated Actuals	als	STORES THE COLOR SHEET AND SHEET SHEET STORES SHEET STORES SHEET SHEET SHEET SHEET SHEET SHEET SHEET SHEET SHEET	2014-15 Budget		
اک	Description Resource Codes	Object Codes	Unrestricted (A)	Restricted (B)	Total Fund col. A + B (C)	Unrestricted (D)	Restricted (E)	Total Fund col. D + E (F)	% Diff Column C & F
Щ	E. NET INCREASE (DECREASE) IN FUND BALANCE (C + D4)		0.00	0.00	0.00	00:00	0.00	0.00	0.0%
<u>u</u>	F. FUND BALANCE, RESERVES							ALTAN THE STOCKTHE BETTHE STREET, STRE	
(1111) (2. 20. 11 90)	1) Beginning Fund Balance a) As of July 1 - Unaudited	9791	389,379.96	5,880.37	395,260.33	389,379.96	5,880.37	395,260.33	0.0%
ACAT POLICE	b) Audit Adjustments	9793	00.00	00:0	00.0	00:0	0.00	00:00	0.0%
elever Audustralie	c) As of July 1 - Audited (F1a + F1b)		389,379.96	5,880.37	395,260.33	389,379.96	5,880.37	395,260.33	0.0%
e e dale mente	d) Other Restatements	9795	00.00	0.00	00.0	00.0	0.00	0.00	0.0%
	e) Adjusted Beginning Balance (F1c + F1d)	,I	389,379.96	5,880.37	395,260.33	389,379.96	5,880.37	395,260.33	0.0%
	2) Ending Balance, June 30 (E + F1e)		389,379.96	5,880.37	395,260.33	389,379.96	5,880.37	395,260.33	0.0%
	Components of Ending Fund Balance a) Nonspendable Revolving Cash	9711	0.00	0.00	0.00	0:00	0.00	0.00	0.0%
	Stores	9712	00:00	0.00	00:0	00.00	0.00	0.00	0.0%
-1	Prepaid Expenditures	9713	00.00	00.0	00.0	00.00	00:0	0.00	0.0%
35	All Others	9719	00:00	0.00	0.00	00:00	0.00	0.00	0.0%
Particular de Caracteria d	b) Restricted	9740	00:00	5,880.37	5,880.37	00.00	5,880.37	5,880.37	0.0%
	c) Committed Stabilization Arrangements	9750	0.00	00.0	0.00	0.00	0.00	0.00	0.0%
x matric services	Other Commitments	0926	00:00	00:00	0.00	00:00	00:0	0.00	0.0%
15-kPolicinalista	d) Assigned		, a street				-		
	Other Assignments	9780	00:00	0.00	0.00	00:00	00:00	0.00	0.0%
PROPERTY.	e) Unassigned/unappropriated				MONOTO POPULAÇÃO				
**************************************	Reserve for Economic Uncertainties	9789	00.00	0.00	0.00	00:00	00:00	0.00	0.0%
	Unassigned/Unappropriated Amount	9790	389,379.96	00:00	389,379.96	389,379,96	00:0	389,379.96	0.0%

	2013-	14 Estimated	Actuals	2	014-15 Budge	et
Description	P-2 ADA	Annual ADA	Funded ADA	Estimated P-2 ADA	Estimated Annual ADA	Estimated Funded ADA
C. CHARTER SCHOOL ADA		CONTRACTOR OF THE PROPERTY OF	American de la constantina della constantina del	Committee of the Commit	The state of the s	L. G. GOOD
Authorizing LEAs reporting charter school SACS finar	icial data in their F	und 01, 09, or 62	report ADA for	those charter sch	ools in this section	nn
Charter schools reporting SACS financial data separa	tely from their auth	norizing LEAs rei	ort their ADA in	this section.		
Total Charter School Regular ADA		THE RESERVE OF THE PERSON OF T			The second section of the second seco	
per EC 42238.05(b)	45.00	45.00	37.00	45.00	45.00	45.00
2. Charter School County Program ADA					10.00	10.00
a. County School Tuition Fund						
b. County Group Home and Institution Pupils						
c. Juvenile Halls, Homes, and Camps						
d. Probation Referred, on Probation or Parole,					,	
or Mandatory Expelled per EC 2574(c)(4)(A)		:				
e. Total, Charter School County Program ADA						
(Sum of Lines C2a through C2d)	0.00	0.00	0.00	0.00	0.00	0.00
3. Charter School Funded County Program ADA			5,50	0.00	0.00	0.00
a. County Community Schools						
per EC 1981(a)(b)&(d)						
b. Special Education-Special Day Class						
c. Special Education-NPS/LCI						
d. Special Education Extended Year-NPS/LCI						
e. Other County Operated Programs:			***************************************			
Opportunity Schools and Full Day						
Opportunity Classes, Specialized Secondary						
Schools, Technical, Agricultural, and Natural						
Resource Conservation Schools						
f. Total, Charter School Funded County						
Program ADA						
(Sum of Lines C3a through C3e)	0.00	0.00	0.00	0.00	0.00	0.00
4. TOTAL CHARTER SCHOOL ADA			2.00		0.00	0.00
(Sum of Lines C1, C2e, and C3f)	45.00	45.00	37.00	45.00	45.00	45.00

therman Thomas Charter High Adera Unified Adera County

July 1 Budget (Single Adoption) 2014-15 Budget Cashflow Worksheet - Budget Year (1)

20 65243 0118950 Form CASH

	Object	(Ref. Only)	July	August	September	October	November	December	.lanuarv
ESTIMATES THROUGH THE MONTH	T		Ann	Sugar	oeptellibel	Corrobel	MOVELLIBER	December	January
A. BEGINNING CASH			165.553.00	151 015 00	171 189 00	187 896 00	160 404 00	477 884 00	10K 171
RECEIPTS			100,000.00	101,010.00	17 1, 103.00	107,080,00	162,494.00	1//,884.00	195,4/4,00
LCFF/Revenue Limit Sources	,		;	; ; ;					
Property Taxes	8020-8079	T	13,717.00	13,717.00	40,000.00	24,691.00	29,433.00	29,433.00	29,433.00
Miscellaneous Funds	8080-8099			3,300.00	5,750.00	5,750.00	5.750.00	5.750.00	5.750.00
Federal Revenue	8100-8299					C1. 22.22	5,7 00.00	0,700.00	V1.1 V
Other State Revenue	8300-8599				5,600.00		8,000.00	15,000.00	3,500.00
Other Local Revenue	8600-8799	T			200.00			200.00	
Interfund Transfers In	8910-8929								
All Other Financing Sources	8930-8979		13 747 00	47 047 00	n				
DISBURSEMENTS			13,717.00	00.710,71	51,550.00	30,441.00	43,183.00	50,383.00	38,683.00
Certificated Salaries	1000-1999		***************************************	19,209.00	19,209.00	19.209.00	19.209.00	19 209 00	19 209 00
Classified Salaries	2000-2999		500.00	1,955.00	1,955.00	1,955.00	1.955.00	1.955.00	1.955.00
Employee Benefits	3000-3999		475.00	4,064.00	4,064.00	4,064.00	4,064.00	4,064.00	4,064.00
Books and Supplies	4000-4999	T		2,335.00	2,335.00	2,335.00	2,335.00	2,335.00	2,335.00
Services	5000-5999	T	2,280.00	2,280.00	8,280.00	5,280.00	1,280.00	6,280.00	2,280.00
Capital Outay Other Outao	7000-7499					5,000.00			
Interfund Transfers Out	7600-7629								
All Other Financing Uses	7630-7699		2 255 00	20.00					
D. BALANCE SHEET TRANSACTIONS	0)		3,230.00	23,043.00	35,643.00	37,843.00	28,843.00	33,843.00	29,843.00
Assets Cash Not in Treasury	9111-9199	area societica de la composição de la co	*****					************	
Accounts Receivable	9200-9299			34,800.00					
Due From Other Funds	9310								
Stores	9320								
Prepaid Expenditures	9330								
Other Current Assets	9340	0	3	22 000 00	2	2	2	2	
Liabilities	AGCENTINGENERS	0.00	0.00	34,800.00	0.00	0.00	0.00	0.00	0.00
Accounts Payable	9500-9599		25,000.00	1,800.00	(1,000.00)	18,000.00	(1,050,00)	(1,050,00)	(1,500.00)
Due To Other Funds	9610							(1)	1.11-7
Current Loans	9640								
SUBTOTAL LIABILITIES	9000	0,00	25,000,00	1.800.00	(1,000,00)	18.000.00	(1 050 00)	(1 050 00)	(1 500 00)
Nonoperating	*******							(,,,,,,,,,,,,,,,,,,,,,,,,,,,,,,,,,,,,,,	\ .;eee:
Suspense Clearing	9910		0.00						
TRANSACTIONS		0	(25 000 00)	33 000 00	1 000 00	(18 000 00)	1 050 00	1 050 00	1 700
NET INCREASE/DECREASE					.,000.00	(10,000,00)	1,000.00	1,000.00	1,300.00
(B - C + D)			(14,538.00)	20,174.00	16,707.00	(25,402.00)	15,390.00	17,590.00	10,340.00
ENDING CASH (A + E)			151,015.00	171,189.00	187,896.00	162,494.00	177,884.00	195,474.00	205,814.00
G ENDING CASH PLUS CASH									

alifornia Dept of Education ACS Financial Reporting Software - 2014.1.0 lie: cashi (Rev 08/14/2013)

General Fund	Unrestricted and Restricted	Expenditures by Object
--------------	-----------------------------	------------------------

Madera County

Col. A + B 0.00	Anna de Composito		204	2013-14 Fetimated Actuals	le.	THE CO. STREET,			
Company Comp				ort Estimated Actu		ALEXANDER PORTING CONTRACTOR PROPERTY OF STREET, STREE	2014-15 Budget		
O, ASSETS STATESTART FOR ASSETS STATESTART			Unrestricted (A)	Restricted (B)	Total Fund col. A + B	Unrestricted	Restricted	Total Fund col. D + E	% Diff Column
1) Cash						(n)	(E)	(F)	C& F
1) Fair Value Adjustment to Cash in County Treasury 9111 0.00 0.00 b) in Banks 9120 0.00 0.00 c) in Revolving Fund 9130 0.00 0.00 d) with Fiscal Agent 9130 0.00 0.00 2) Investments 9200 0.00 0.00 3) Accounts Receivable 9200 0.00 0.00 4) Due from Grantor Government 9320 0.00 0.00 5) Due from Grantor Government 9320 0.00 0.00 6) Stores 9320 0.00 0.00 7) Prepaid Expanditures 9320 0.00 0.00 8) Other Current Assets 9320 0.00 0.00 9) TorAL, ASSETS 0.00 0.00 0.00 1) Defered Current Assets 9490 0.00 0.00 1) Defered Current Assets 9490 0.00 0.00 2) Due to Grantor Governments 9500 0.00 0.00 3) Due to Orier Funds 9500 0.00 0.00 4) Our	1) Cash a) in County Treasury	9110	00 0	C	c				
b) in Banks 9120 0.00 0.00 c) in Revolving Fund 9130 0.00 0.00 d) with Fiscal Agent 9130 0.00 0.00 e) collections awaiting deposit 9140 0.00 0.00 2) Investments 9150 0.00 0.00 3) Accounts Receivable 9200 0.00 0.00 4) Due from Grantor Government 9320 0.00 0.00 5) Stores 9200 0.00 0.00 5) Stores 9320 0.00 0.00 5) Other Current Assets 9340 0.00 0.00 4) Deference Outlows of Resources 9490 0.00 0.00 2) Deference Outlows of Resources 9640 0.00 0.00 3) Die for Other Funds 9650 0.00 0.00 4) Current Loans	1) Fair Value Adjustment to Cash in County Treasury	9111	00 0	000	0.00				
c) in Revolving Fund 9130 0.00 0.00 d) with Fiscal Agent 9140 0.00 0.00 e) collections availing deposit 9140 0.00 0.00 2) Investments 9150 0.00 0.00 3) Accounts Receivable 9200 0.00 0.00 4) Due from Grantor Government 9320 0.00 0.00 5) Due from Other Funds 9320 0.00 0.00 5) Due from Other Funds 9340 0.00 0.00 5) Stores 9300 0.00 0.00 9) TOTAL, ASSETS 0.00 0.00 0.00 1) Deferred Outhows of Resources 9490 0.00 0.00 2) TOTAL, DEFERRED OUTFLOWS 9690 0.00 0.00 3) Due to Other Funds 9690 0.00 0.00 4) Current Loans 9690 0.00 0.00 5) Due to Other Funds 9690 0.00 0.00 4) Current Loans 9690 0.00 0.00 5) Unearmed Revenue <	b) in Banks	9120	00 0	00:0	00.0				
o) with Fiscal Agent 9135 0.00 0.00 e) collections awaiting deposit 9140 0.00 0.00 2) Investments 9150 0.00 0.00 3) Accounts Receivable 9200 0.00 0.00 4) Due from Grantor Government 9220 0.00 0.00 5) Due from Other Funds 9320 0.00 0.00 6) Stores 9320 0.00 0.00 7) Prepaid Expenditures 9330 0.00 0.00 9) TOTAL, ASSETS 9340 0.00 0.00 9) OTAL LOWER RESOURCES 9490 0.00 0.00 1) Deference outflows of Resources 9490 0.00 0.00 2) Due to Grant Payable 9610 0.00 0.00 0.00 3) Due to Grant Covernments 9640 0.00 0.00 0.00 0.00 3) Due to Cher Funds 9640 0.00 0.00 0.00 0.00 0.00 0.00 0.00 0.00 0.00 0.00 0.00 0.00 <td< td=""><td>c) in Revolving Fund</td><td>9130</td><td>0.00</td><td>00:0</td><td>00.0</td><td></td><td></td><td></td><td></td></td<>	c) in Revolving Fund	9130	0.00	00:0	00.0				
e) collections awaiting deposit 9140 0.00 0.00 2) Investments 9150 0.00 0.00 3) Accounts Receivable 9200 0.00 0.00 4) Due from Grandor Government 9290 0.00 0.00 5) Due from Other Funds 9320 0.00 0.00 6) Stores 9330 0.00 0.00 7) Prepaid Expenditures 9330 0.00 0.00 9) TOTALLASSETS 0.00 0.00 0.00 1) Deferred Dutter Assets 9490 0.00 0.00 2) TOTALL ASSETS 0.00 0.00 0.00 1) Deferred Dutter Outflows of Resources 9490 0.00 0.00 2) Total DEFERRED OUTFLOWS 9600 0.00 0.00 3) Due to Grantor Governments 9640 0.00 0.00 3) Due to Grantor Governments 9640 0.00 0.00 3) Due to Grantor Governments 9640 0.00 0.00 4) Current Loans 9640 0.00 0.00 <t< td=""><td>d) with Fiscal Agent</td><td>9135</td><td>0.00</td><td>00:0</td><td>00.0</td><td></td><td></td><td></td><td></td></t<>	d) with Fiscal Agent	9135	0.00	00:0	00.0				
2) Investments 9150 0.00 0.00 3) Accounts Receivable 9200 0.00 0.00 4) Due from Grantor Government 9280 0.00 0.00 5) Due from Other Funds 9310 0.00 0.00 6) Stores 9320 0.00 0.00 7) Prepaid Expanditures 9330 0.00 0.00 8) Other Current Assets 9340 0.00 0.00 9) TOTAL, ASSETS 9490 0.00 0.00 1) Deferred Outflows of Resources 9490 0.00 0.00 2) TOTAL, DEFERRED OUTFLOWS 9600 0.00 0.00 2) Due to Grantor Governments 9610 0.00 0.00 3) Due to Other Funds 9640 0.00 0.00 4) Current Loans 9650 0.00 0.00 5) Uneamed Revenue 9650 0.00 0.00 6) TOTAL, LABILITIES 0.00 0.00 0.00 1) Deferred Inflows of Resources 9680 0.00 0.00 2) TOTAL, LABILITIES 0.00 0.00 0.00 4) Deferred Inflows of Resources 9680 0.00 0.00 2) TOTAL, DEFERRED INFLOWS 0.00 0.00 0.00 2) TOTAL, DEFERRED	e) collections awaiting deposit	9140	0.00	00:0	00.0				
3) Accounts Receivable 9200 0.00 0.00 4) Due from Grantor Government 9280 0.00 0.00 5) Due from Other Funds 9310 0.00 0.00 6) Stores 9320 0.00 0.00 7) Prepaid Expenditures 9330 0.00 0.00 9) TOTAL, ASSETS 940 0.00 0.00 9. TOTAL, ASSETS 940 0.00 0.00 1) Deferred Outflows of Resources 940 0.00 0.00 2) TOTAL, DEFERRED OUTFLOWS 960 0.00 0.00 2) TOTAL, LABILITIES 960 0.00 0.00 3) Due to Other Funds 9610 0.00 0.00 4) Current Loans 9610 0.00 0.00 5) Uneamed Revenue 9620 0.00 0.00 6) TOTAL, LABILITIES 0.00 0.00 0.00 6) TOTAL, LABILITIES 0.00 0.00 0.00 6) TOTAL, LABILITIES 0.00 0.00 0.00 6) TOTAL, LABILITIES 0.00 <td>2) investments</td> <td>9150</td> <td>0.00</td> <td>0.00</td> <td>00.0</td> <td></td> <td></td> <td></td> <td></td>	2) investments	9150	0.00	0.00	00.0				
4) Due from Grantor Government 9280 0.00 0.00 5) Due from Other Funds 9310 0.00 0.00 6) Stores 9320 0.00 0.00 7) Prepaid Expanditures 9330 0.00 0.00 8) Other Current Assets 9340 0.00 0.00 9) TOTAL, ASSETS 9490 0.00 0.00 1) Deferred Outlievs of Resources 9490 0.00 0.00 2) TOTAL, DEFERRED OUTFLOWS 9500 0.00 0.00 2) TOTAL, DEFERRED OUTFLOWS 9500 0.00 0.00 3) Due to Grantor Governments 9500 0.00 0.00 3) Due to Other Funds 9640 0.00 0.00 4) Current Loans 9650 0.00 0.00 5) Unearned Revenue 9650 0.00 0.00 6) TOTAL, LUABILITIES 0.00 0.00 0.00 6) TOTAL, LUABILITIES 0.00 0.00 0.00 1) Deferred Inflows of Resources 9690 0.00 0.00 2) TO	3) Accounts Receivable	9200	0.00	0:00	0.00				
5) Due from Other Funds 9310 0.00 0.00 6) Stores 9320 0.00 0.00 7) Prepaid Expenditures 9330 0.00 0.00 8) Other Current Assets 9340 0.00 0.00 9) TOTAL, ASSETS 9490 0.00 0.00 9) TOTAL, ASSETS 0.00 0.00 0.00 1) Deferred Outflows of Resources 9490 0.00 0.00 2) TOTAL, DEFERRED OUTFLOWS 9500 0.00 0.00 2) TOTAL DEFERRED OUTFLOWS 9690 0.00 0.00 2) Due to Grantor Governments 9690 0.00 0.00 3) Due to Other Funds 9690 0.00 0.00 4) Current Loans 9660 0.00 0.00 5) Unearned Revenue 9660 0.00 0.00 6) TOTAL, LIABILITIES 0.00 0.00 0.00 5) Toral, Deference Inflows of Resources 9690 0.00 0.00 2) TOTAL, DEFERRED INFLOWS 0.00 0.00 0.00 2) TOTA	4) Due from Grantor Government	9290	00:0	0.00	0.00				
6) Stores 9320 0.00 0.00 7) Prepaid Expenditures 9330 0.00 0.00 8) Other Current Assets 9340 0.00 0.00 9) TOTAL, ASSETS 0.00 0.00 0.00 H. DEFERRED OUTFLOWS OF RESOURCES 9490 0.00 0.00 2) TOTAL, DEFERRED OUTFLOWS 9490 0.00 0.00 2) TOTAL, DEFERRED OUTFLOWS 9500 0.00 0.00 2) TOTAL, DEFERRED OUTFLOWS 9500 0.00 0.00 3) Due to Grantor Governments 9500 0.00 0.00 3) Due to Other Funds 9640 0.00 0.00 4) Current Loans 9640 0.00 0.00 5) Unearned Revenue 9650 0.00 0.00 6) TOTAL, LIABILITIES 0.00 0.00 0.00 1) Deferred Inflows of Resources 9650 0.00 0.00 2) TOTAL, DEFERRED INFLOWS 0.00 0.00 0.00 2) TOTAL, DEFERRED INFLOWS 0.00 0.00 2, TOTAL, DEFERRED INF	5) Due from Other Funds	9310	00:0	0.00	0.00				
7) Prepaid Expenditures 9330 0.00 0.00 8) Other Current Assets 9340 0.00 0.00 9) TOTAL_ASSETS 0.00 0.00 0.00 H. DEFERRED OUTFLOWS OF RESOURCES 9490 0.00 0.00 1) Deferred Outlows of Resources 9490 0.00 0.00 2) TOTAL, DEFERRED OUTFLOWS 9500 0.00 0.00 2) TOTAL, DEFERRED OUTFLOWS 9500 0.00 0.00 3) Due to Grantor Governments 9500 0.00 0.00 3) Due to Other Funds 9640 0.00 0.00 4) Current Loans 9640 0.00 0.00 5) Unearned Revenue 9650 0.00 0.00 6) TOTAL, LABILITIES 0.00 0.00 0.00 5) Unearned Revenue 9650 0.00 0.00 6) TOTAL, LABILITIES 0.00 0.00 0.00 2) TOTAL, DEFERRED INFLOWS 0.00 0.00 0.00 2) TOTAL, DEFERRED INFLOWS 0.00 0.00 0.00 <td< td=""><td>6) Stores</td><td>9320</td><td>0.00</td><td>0.00</td><td>0.00</td><td></td><td></td><td></td><td></td></td<>	6) Stores	9320	0.00	0.00	0.00				
8) Other Current Assets 9340 0.00 0.00 9) TOTAL, ASSETS 0.00 0.00 0.00 1) DeFERRED OUTFLOWS OF RESOURCES 9490 0.00 0.00 1) DeFerred Outflows of Resources 0.00 0.00 0.00 2) TOTAL, DEFERRED OUTFLOWS 0.00 0.00 0.00 2) TOTAL, DEFERRED OUTFLOWS 0.00 0.00 0.00 3) Due to Grantor Governments 9640 0.00 0.00 3) Due to Other Funds 9640 0.00 0.00 4) Current Loans 9640 0.00 0.00 5) Unearned Revenue 9650 0.00 0.00 6) TOTAL, LABILITIES 0.00 0.00 0.00 1) Deferred Inflows of Resources 9660 0.00 0.00 2) TOTAL, DEFERRED INFLOWS 0.00 0.00 0.00 2) TOTAL, DEFERRED INFLOWS 0.00 0.00 0.00 C. FUND EQUITY 0.00 0.00 0.00 0.00	7) Prepaid Expenditures	9330	0.00	00:00	0.00				
9) TOTAL, ASSETS 0,000 0,00 H. DEFERRED OUTFLOWS OF RESOURCES 9490 0,00 0,00 1) Deferred Outflows of Resources 9490 0,00 0,00 2) TOTAL, DEFERRED OUTFLOWS 9500 0,00 0,00 2) TOTAL, DEFERRED OUTFLOWS 9500 0,00 0,00 3) Due to Other Funds 9640 0,00 0,00 4) Current Loans 9640 0,00 0,00 5) Unearned Revenue 9650 0,00 0,00 6) TOTAL, LIABILITIES 0,00 0,00 6) TOTAL, LIABILITIES 0,00 0,00 1) Deferred Inflows of Resources 9690 0,00 0,00 2) TOTAL, DEFERRED INFLOWS 0,00 0,00 0,00 2) TOTAL, DEFERRED INFLOWS 0,00 0,00 0,00 C. FUND EQUITY 0,00 0,00 0,00 0,00 C. FUND EQUITY 0,00 0,00 0,00 0,00 0,00		9340	0.00	00:00	00.0				
H. DEFERRED OUTFLOWS OF RESOURCES H. DEFERRED OUTFLOWS OF RESOURCES 9490 0.00 0.00 1) Deferred Outflows of Resources 9500 0.00 0.00 0.00 2) TOTAL, DEFERRED OUTFLOWS 9500 0.00 0.00 0.00 1) Accounts Payable 9590 0.00 0.00 0.00 2) Due to Grantor Governments 9610 0.00 0.00 0.00 3) Due to Other Funds 9640 0.00 0.00 0.00 4) Current Loans 9650 0.00 0.00 0.00 5) Unearmed Revenue 9650 0.00 0.00 0.00 6) Unearmed Revenue 9650 0.00 0.00 0.00 5) Unearmed Revenue 9650 0.00 0.00 0.00 6) TOTAL, LIABILITIES 0.00 0.00 0.00 0.00 1) Deferred Inflows of Resources 2) TOTAL, DEFERRED INFLOWS 0.00 0.00 0.00 2) TOTAL, DEFERRED INFLOWS 0.00 0.00 0.00 0.00 0.00 2) TOTAL, DEFERRED INFLOWS 0.00 0.00 0.00 0.00 0.00	- 1		00:00	00:0	000				
ERRED OUTFLOWS 9490 0.00 0.00 FERRED OUTFLOWS 0.00 0.00 0.00 yable 9500 0.00 0.00 or Governments 9590 0.00 0.00 or Governments 9610 0.00 0.00 Funds 9640 0.00 0.00 svenue 9650 0.00 0.00 FLOWS OF RESOURCES 9690 0.00 0.00 ERRED INFLOWS 0.00 0.00 0.00 Iance, June 30 0.00 0.00 0.00	H. DEFERRED OUTFLOWS OF RESOURCES								
FERRED OUTFLOWS 0.00 0.00 0.00 yable 9500 0.00 0.00 or Governments 9500 0.00 0.00 or Governments 9610 0.00 0.00 Funds 9640 0.00 0.00 serenue 9650 0.00 0.00 FLOWS OF RESOURCES 0.00 0.00 0.00 errece, June 30 0.00 0.00 0.00	1) Deferred Outflows of Resources	9490	0.00	0.00	00 0			٠	
yable 9500 0.00 0.00 or Governments 9590 0.00 0.00 Funds 9610 0.00 0.00 s 9640 0.00 0.00 vvenue 9650 0.00 0.00 rLOWS OF RESOURCES 9690 0.00 0.00 eRRED INFLOWS 0.00 0.00 0.00 lance, June 30 0.00 0.00 0.00	2) TOTAL, DEFERRED OUTFLOWS		00:00	00.0	00 0				
yable 9500 0.00 0.00 or Governments 9590 0.00 0.00 Funds 9610 0.00 0.00 s 9640 0.00 0.00 svenue 9650 0.00 0.00 siLTIES 0.00 0.00 0.00 FLOWS OF RESOURCES 9690 0.00 0.00 wws of Resources 9690 0.00 0.00 ERRED INFLOWS 0.00 0.00 0.00	I. LIABILITIES		AND THE PROPERTY AND THE PROPERTY OF THE PROPE	DOTAL CONTRACTOR CONTR					
or Governments 9590 0.00 0.00 0.00 Funds 9610 0.00 0.00 0.00 svenue 9650 0.00 0.00 0.00 svenue 9650 0.00 0.00 0.00 FLOWS OF RESOURCES 9690 0.00 0.00 0.00 ERRED INFLOWS 0.00 0.00 0.00 0.00 lance, June 30 0.00 0.00 0.00 0.00	1) Accounts Payable	9500	0.00	0.00	0.00				
Funds 9610 0.00 0.00 0.00 s 9640 0.00 0.00 0.00 wenue 9650 0.00 0.00 0.00 ILTIES 0.00 0.00 0.00 0.00 ERRED INFLOWS 0.00 0.00 0.00 0.00 lance, June 30 0.00 0.00 0.00 0.00	2) Due to Grantor Governments	9290	00:00	0.00	0.00				
svenue 9640 0.00 0.00 0.00 svenue 9650 0.00 0.00 0.00 FLOWS OF RESOURCES 9690 0.00 0.00 0.00 eRRED INFLOWS 0.00 0.00 0.00 0.00 lance, June 30 0.00 0.00 0.00 0.00	3) Due to Other Funds	9610	0.00	0.00	0.00				
venue 9650 0.00 0.00 0.00 FLOWS OF RESOURCES 0.00 0.00 0.00 wws of Resources 9690 0.00 0.00 ERRED INFLOWS 0.00 0.00 0.00 lance, June 30 0.00 0.00 0.00	4) Current Loans	9640	0.00	0.00	0.00				
ILITIES 0.00 0.00 0.00 FLOWS OF RESOURCES 9690 0.00 0.00 errection 0.00 0.00 0.00 lance, June 30 0.00 0.00 0.00	5) Unearned Revenue	9650	0.00	0.00	00 0				
FLOWS OF RESOURCES 9690 0.00 0.00 Was of Resources 0.00 0.00 ERRED INFLOWS 0.00 0.00 lance, June 30 0.00 0.00	6) TOTAL, LIABILITIES		0.00	00 0	00.0				
ows of Resources 9690 0.00 0.00 ERRED INFLOWS 0.00 0.00 lance, June 30 0.00 0.00	J. DEFERRED INFLOWS OF RESOURCES		AND THE PROPERTY OF THE PROPER						
ERRED INFLOWS 0.00 0.00 lance, June 30 0.00 0.00	1) Deferred Inflows of Resources	0696	0.00	0.00	00.00				
lance, June 30	2) TOTAL, DEFERRED INFLOWS		0.00	0.00	00 0				
Ending Fund Balance, June 30	K. FUND EQUITY			CATONICAL CONTRACTOR C					
	Ending Fund Balance, June 30				Awaine				

Page 3

Printed: 5/27/2014 3:54 PM

California Dept of Education SACS Financial Reporting Software - 2014.1.0 File: fund-a (Rev 04/28/2014)

Printed: 5/27/2014 3:54 PM

General Fund	Unrestricted and Restricted	Expenditures by Object
--------------	-----------------------------	------------------------

Madera Unified Madera County

			201	2013-14 Estimated Actuals	S		2014-15 Budget		
Description	Resource Codes	Object Codes	Unrestricted (A)	Restricted	Total Fund col. A + B	Unrestricted	Restricted	Total Fund col. D + E	% Diff Column
(G9 + H2) - (I6 + J2)	3 + J2)		0.00	0.00	0.00) — () — (73	8

General Fund Unrestricted and Restricted Expenditures by Object

Madera Unitied Madera County

		201:	2013-14 Estimated Actuals	S	nd de la companya de	2044_4E Budget		,
Medicology				1		40 14-13 Dudget		
Description Resource Codes	Object Codes	Unrestricted (A)	Restricted (B)	Total Fund col. A + B (C)	Unrestricted (D)	Restricted (F)	Total Fund col. D + E	% Diff Column
LCFF SOURCES) <u> </u>		8
Principal Apportionment State Aid - Current Year	8011	957,654.00	0.00	957.654.00	1.006 477 00		4 006 477 00	r Ç
Education Protection Account State Aid - Current Year	8012	189,825.00	0.00	189,825.00	219,738.00	00.0	219 738 00	15 80/
State Aid - Prior Years	8019	0.00	00:00	00.0	000	000	00.00	0,0,0
Tax Relief Subventions Homeowners' Exemptions	8021	0.00	0.00	0.00	00.0	00.0		0.0%
Timber Yield Tax	8022	0.00	0.00	0.00	000	00.0	00.0	0.0%
Other Subventions/In-Lieu Taxes	8029	00:0	0.00	0.00	0.00	00.0	00.0	%0.0
County & District Taxes Secured Roll Taxes	8041	0.00	0:00	0.00	0.00	0.00	000	200
Unsecured Roll Taxes	8042	0.00	00.00	00:0	0.00	0.00	00.0	%0.0
Prior Years' Taxes	8043	0.00	00:00	0.00	0.00	0.00	0.00	%0.0
Supplemental Taxes	8044	00.0	0.00	0.00	00:00	00:0	00 0	%O O
Education Revenue Augmentation Fund (ERAF)	8045	0.00	0.00	0.00	0.00	00.0	000	7000
Community Redevelopment Funds (SB 617/699/1992)	8047	0.00	0:00	0.00	0.00	00 0	900	7800
Penalties and Interest from Delinquent Taxes	8048	0.00	0.00	00:0	00.0	000		000
Miscellaneous Funds (EC 41604) Royalties and Bonuses	8081	0.00	00.0	00 0			00.0	0.0%
Other In-Lieu Taxes	8082	0.00	0.00	0:00	00.0	00:0	00.00	0.0%
Less: Non-LCFF (50%) Adjustment	8089	00:0	0.00	00.00	00:00	00:0	00.0	%0.0
Subtotal, LCFF Sources		1,147,479.00	0.00	1,147,479.00	1,226,215.00	00:00	1.226.215.00	%6
LCFF Transfers Unrestricted LCFF Transfers - Current Year	8081	00:00		0.00	000		000	%0
All Other LCFF Transfers - Current Year	8091	0.00	0.00	00:00	0.00	0.00	000	%00
Transfers to Charter Schools in Lieu of Property Taxes	9608	184,208.00	0.00	184,208.00	186,014.00	0.00	186.014.00	1 0%
Property Taxes Transfers	8097	0.00	00:00	0.00	0.00	00:00	0.00	0.0%

California Dept of Education SACS Financial Reporting Software - 2014.1.0 File: fund-a (Rev 04/28/2014)

Printed: 5/27/2014 3:54 PM

Page 5

General Fund
General Fund
Unrestricted and Restricted
Expenditures by Object

Madera Unified Madera County

			2013	2013-14 Estimated Actuals	lis		2014-15 Budget		
Description	Resource Codes	Object Codes	Unrestricted (A)	Restricted (B)	Total Fund col. A + B (C)	Unrestricted (D)	Restricted (E)	Total Fund col. D + E (F)	% Diff Column C & F
LCFF/Revenue Limit Transfers - Prior Years		8089	00:0	00.0	0.00	0.00	00:00	0.00	0.0%
TOTAL, LCFF SOURCES			1,331,687.00	0.00	1,331,687.00	1,412,229.00	0.00	1.412.229.00	%0 9
FEDERAL REVENUE									
Maintenance and Operations		8110	0.00	0.00	0.00	0.00	0.00	0.00	0.0%
Special Education Entitlement		8181	00:00	00.00	0.00	00:00	0.00	0.00	0.0%
Special Education Discretionary Grants		8182	00:00	00:00	0.00	00:00	0.00	0.00	0.0%
Child Nutrition Programs		8220	00:00	0.00	0.00	00:00	0.00	00:0	0.0%
Forest Reserve Funds		8260	00.00	0.00	0.00	00:00	0.00	0.00	0.0%
Flood Control Funds		8270	0.00	0.00	00:00	00:00	0.00	0.00	0.0%
Wildlife Reserve Funds		8280	00.00	00:00	00.0	00.0	0.00	0.00	0.0%
FEMA		8281	0.00	00:00	00:0	00.0	0.00	0.00	%0:0
Interagency Contracts Between LEAs		8285	0.00	0.00	0.00	00.0	0.00	0.00	0.0%
Pass-Through Revenues from Federal Sources		8287	0.00	0.00	00.0	0.00	0.00	0.00	0.0%
NCLB: Title I, Part A, Basic Grants Low- Income and Neglected	3010	8290		0.00	0.00		0.00	00.0	%0.0
NCLB: Title I, Part D, Local Delinquent Programs	3025	8290		0.00	0.00		0.00	00'0	%0.0
NCLB: Title II, Part A, Teacher Quality	4035	8290		1,480.00	1,480.00		1,280.00	1,280.00	-13.5%
NCLB: Title III, Immigrant Education Program	4201	8290		0.00	0.00		0.00	00.0	%0:0

•	0100016	Form 01
	20 65243	

General Fund
Unrestricted and Restricted
Expenditures by Object

Madera Unified Madera County

THE RESERVE OF THE PROPERTY OF	i i i i i i i i i i i i i i i i i i i		201;	2013-14 Estimated Actuals			2014-15 Budget		
		Object	Unrestricted	Restricted	Total Fund			Total Fund	% Diff
Description	Resource Codes	Codes	(A)	(B)	COI. A + B (C)	Unrestricted (D)	Restricted (E)	col. D + E (F)	Column
NCLB: Title III, Limited English Proficient (LEP) Student Program	4203	8290		0.00	0.00		000	000	700 0
NCLB: Title V, Part B, Public Charter Schools Grant Program (PCSGP)	4610	8290		00.0	00.0				%)
Other No Child Left Behind	3011-3020, 3026- 3205, 4036-4126, 5510	8290		0.00	00.0				%O.O.
Vocational and Applied Technology Education	3500-3699	8290		0.00	0.00		000		0.0%
Safe and Drug Free Schools	3700-3799	8290		00:0	0.00		0:00	00.0	%0.0
All Other Federal Revenue	All Other	8290	25,000.00	0.00	25,000.00	25,000.00	0.00	25.000.00	%0.0
TOTAL, FEDERAL REVENUE			25,000.00	1,480.00	26,480.00	25.000.00	1 280 00	26.280.00	708 0
OTHER STATE REVENUE								00.00	200
Other State Apportionments				***					***************************************
ROC/P Entitlement			r						Signatur de la companya de la compa
	0322-0300	8311		00:00	0.00		00:00	0.00	0.0%
Prior Years	6355-6360	8319		0.00	00.00		00:00	0.00	0.0%
Special Education Master Plan Current Year	6500	8311		0.00	0.00		00.00	00 0	%0 0
Prior Years	6500	8319		0.00	0.00		00:00	000	%0.0
All Other State Apportionments - Current Year	All Other	8311	00:00	0.00	0.00	0.00	00.0	00 0	70.0
All Other State Apportionments - Prior Years	All Other	8319	0.00	00.0	0.00	0.00	0.00	00.0	%0.0
Class Size Reduction, K-3		8434	1,071.00	0.00	1,071.00	0.00	00:00	00.0	-100 0%
Child Nutrition Programs		8520	00.00	0.00	00:0	0.00	00:00	0.00	0.0%
Mandated Costs Reimbursements		8550	2,895.00	0.00	2,895.00	2,700.00	00:00	2.700.00	%2 9-
Lottery - Unrestricted and Instructional Materials	s	8560	25,420.00	6,150.00	31,570.00	25,500.00	6,150.00	31.650.00	%80
Tax Relief Subventions Restricted Levies - Other									
Homeowners' Exemptions		8575	00'0	0.00	00.0	0.00	0.00	0.00	%0.0
Other Subventions/In-Lieu Taxes		8576	00.00	00:00	0.00	0.00	0.00	0.00	%0.0
Pass-Through Revenues from State Sources		8587	0.00	0.00	0.00	0.00	0.00	00.0	%0.0
School Based Coordination Program	7250	8590		00.00	0.00		0.00	0.00	0.0%
After School Education and Safety (ASES)	6010	8590		00.00	0.00		00:00	0.00	0.0%
: :									

Page 7

Printed: 5/27/2014 3:54 PM

California Dept of Education SACS Financial Reporting Software - 2014.1.0 File: fund-a (Rev 04/28/2014)

		:							
			201	2013-14 Estimated Actuals	S		2014-15 Budget		
:		Object	Unrestricted	Restricted	Total Fund col. A + B	Unrestricted	Restricted	Total Fund col. D + E	% Diff Column
Description	Resource Codes	Codes	(A)	(8)	(၁)	(a)	(E)	(F)	C&F
Charter School Facility Grant	6030	8590		144,000.00	144,000.00	·	144,000.00	144,000.00	%0.0
Drug/Alcohol/Tobacco Funds	6650, 6690	1.		00:00	00.00		0.00	00:00	0.0%
California Clean Energy Jobs Act	6230	8590		103,884.00	103,884.00		103,000.00	103,000.00	-0.9%
Healthy Start	6240	8590		00:00	00.0		0.00	00.0	0.0%
American Indian Early Childhood Education	7210	8590		00:00	0.00		0.00	00:00	0.0%
Specialized Secondary	7370	8590		00:00	00.0		0.00	00:00	0.0%
School Community Violence Prevention Grant	7391	8590		0.00	0.00		0:00	0.00	0.0%
Quality Education Investment Act	7400	8590		00:00	00:0		00.0	00.0	0.0%
Common Core State Standards Implementation	7405	8590		42,202.00	42,202.00		0.00	0.00	-100.0%
All Other State Revenue	All Other	8590	0.00	00:00	0.00	00.0	00:0	00.0	0.0%
TOTAL, OTHER STATE REVENUE			29,386.00	296,236.00	325,622.00	28,200.00	253,150.00	281,350.00	-13.6%

ALL THE PROPERTY OF THE PROPER	do ano metalo de como de la como d	ANT THE PROPERTY OF THE PROPER	201	2013-14 Estimated Actuals	CONTRACTOR OF THE PROPERTY OF		2014-15 Budget	AND THE PROPERTY OF THE PROPER	
Description	Resource Codes	Object Codes	Unrestricted (A)	Restricted (B)	Total Fund col. A + B	Unrestricted	Restricted	Total Fund col. D + E	% Diff Column
OTHER LOCAL REVENUE							(7)		8 2
Other Local Revenue County and District Taxes									WOMEN CONCURS NOT SELECT SECURITY
Other Restricted Levies Secured Roll		8615	00'0	0.00	0.00	0.00	0.00	00'0	%0.0
Unsecured Roll		8616	00:00	0.00	00:00	0.00	0.00	0.00	0.0%
Prior Years' Taxes		8617	0.00	00:0	00:00	0.00	00:00	0.00	0.0%
Supplemental Taxes		8618	00.00	0.00	00:00	0.00	00:00	00.00	0.0%
Non-Ad Valorem Taxes Parcel Taxes		8621	00:0	0.00	0.00	0.00	0.00	0.00	0.0%
Other		8622	0.00	00:0	00:00	0.00	00:00	0.00	0.0%
Community Redevelopment Funds Not Subject to LCFF Deduction		8625	0:00	0.00	0.00	00:0	00.0	00 0	%00
Penalties and Interest from Delinquent Non-LCFF Taxes		8629	0.00	0.00	0.0	00'0	C	o o	7000
Sales Sale of Equipment/Supplies		8631	00:00	0.00	0.00	00.00	00.0	000	%0.0
Sale of Publications		8632	00:0	0.00	0.00	0.00	0.00	0.00	%0.0
Food Service Sales		8634	00:0	0.00	00.0	0.00	0.00	0.00	0.0%
All Other Sales		8639	0.00	0.00	00:0	0.00	0.00	0.00	0.0%
Leases and Rentals		8650	00:00	0.00	00:00	0.00	0.00	0.00	0.0%
Interest		8660	1,000.00	0.00	1,000.00	3,000.00	00:0	3,000.00	200.0%
Net Increase (Decrease) in the Fair Value of Investments		8662	0.00	0.00	0.00	0.00	0.00	00.0	0.0%
Fees and Contracts Adult Education Fees		8671	0.00	0.00	0.00	00:00	0:00	00'0	%0.0
Non-Resident Students		8672	00.0	00:0	0.00	0.00	0.00	0.00	0.0%
Transportation Fees From Individuals		8675	00.00	0.00	00.0	00:0	0.00	0.00	0.0%
Interagency Services		8677	0.00	0.00	00.00	0.00	0.00	00:00	0.0%
Mitigation/Developer Fees		8681	00.00	0.00	00:00	0.00	0.00	0.00	0.0%
All Other Fees and Contracts		8689	0.00	0.00	00.0	0.00	0.00	0.00	0.0%
Other Local Revenue Plus: Misc Funds Non-LCFF							-		And the state of t

144

Page 9

Printed: 5/27/2014 3:54 PM

California Dept of Education SACS Financial Reporting Software - 2014.1.0 File: fund-a (Rev 04/28/2014)

	THE TOP SETTINGS AND THE PROPERTY OF THE PROPE	one of the second secon	2013	2013-14 Estimated Actuals	Sje		2014-15 Budget	NAMES AND PARTY OF THE PARTY OF	
		.I				The second secon		***************************************	
		Object	Unrestricted	Restricted	Total Fund	Unrestricted	Restricted	Total Fund	% Diff
Description	Resource Codes	Codes	(A)	(a)	(2)	(<u>o</u>)	(E)	(F)	C&F
(50%) Adjustment		8691	0.00	0.00	0.00	00.00	00.00	00:00	%0'0
Pass-Through Revenues From Local Sources		8697	0.00	0.00	0.00	0:00	0.00	0.00	0.0%
All Other Local Revenue		8699	2,200.00	0.00	2,200.00	2,200.00	0.00	2,200.00	0.0%
Tuition		8710	00:00	00:00	00:0	0.00	00:0	00:0	0.0%
All Other Transfers In		8781-8783	00:00	0.00	00.0	0.00	00:0	00:00	0.0%
Transfers of Apportionments Special Education SELPA Transfers From Districts or Charter Schools	6500	8791		0.00	0.00		0:00	0.00	0.0%
From County Offices	6500	8792		0.00	0.00		0.00	0.00	0.0%
From JPAs	6500	8793		0.00	0.00		0.00	00:00	0.0%
ROC/P Transfers From Districts or Charter Schools	6360	8791	`	0.00	00.0		0.00	0.00	0.0%
From County Offices	6360	8792		00.00	0.00		0.00	00:0	0.0%
From JPAs	6360	8793		0.00	0.00		0.00	00:0	0.0%
Other Transfers of Apportionments From Districts or Charter Schools	All Other	8791	0.00	00.0	00.0	0.00	00:00	0.00	0.0%
From County Offices	All Other	8792	0.00	00.00	0.00	00.0	0.00	00:0	0.0%
From JPAs	All Other	8793	00.00	00'0	00.0	00.0	00.00	00.0	0.0%
All Other Transfers in from All Others		8799	00.00	00:0	00:00	00.00	00.00	0.00	0.0%
TOTAL, OTHER LOCAL REVENUE			3,200.00	0.00	3,200.00	5,200.00	00:00	5,200.00	62.5%
TOTAL, REVENUES	and the second s		1,389,273.00	297,716.00	1,686,989.00	1,470,629.00	254,430.00	1,725,059.00	2.3%

nud	Restricted	oy Object
General	Unrestricted and	Expenditure

Madera Unified Madera County

	and the second s	2013-	2013-14 Estimated Actuals		AND THE PROPERTY OF THE PROPER	2014-15 Budget	THE PROOF CHANGE TO COMPANY OF THE PARK OF	*
Description Resource Codes	Object Codes	Unrestricted (A)	Restricted (B)	Total Fund col. A + B (C)	Unrestricted (D)	Restricted (F)	Total Fund col. D + E (F)	% Diff Column
CERTIFICATED SALARIES					THE PROPERTY OF THE PROPERTY O			8
Certificated Teachers' Salaries	1100	389,599.00	0.00	389,599.00	421,953.00	0.00	421.953.00	8.3%
Certificated Pupil Support Salaries	1200	0.00	00:00	0.00	0.00	0.00	0.00	0.0%
Certificated Supervisors' and Administrators' Salaries	1300	157,275.00	00:00	157,275.00	174,100.00	0.00	174,100.00	10.7%
Other Certificated Salaries	1900	0.00	00:00	00:00	0.00	0.00	0.00	0.0%
TOTAL, CERTIFICATED SALARIES		546,874.00	00:00	546,874.00	596,053.00	0.00	596,053.00	%0.6
CLASSIFIED SALARIES								
Classified Instructional Salaries	2100	4,375.00	0.00	4,375.00	13,125.00	0.00	13,125.00	200.0%
Classified Support Salaries	5200	74,200.00	00:00	74,200.00	70,300.00	0.00	70,300.00	-5.3%
Classified Supervisors' and Administrators' Salaries	2300	0.00	00.00	0.00	0.00	00:0	00.0	0.0%
Clerical, Technical and Office Salaries	2400	67,950.00	00:00	67,950.00	73,100.00	0.00	73,100.00	7.6%
Other Classified Salaries	2900	34,760.00	0.00	34,760.00	40,400.00	00.0	40,400.00	16.2%
TOTAL, CLASSIFIED SALARIES		181,285.00	00:00	181,285.00	196,925.00	00.00	196,925.00	8.6%
DEMPLOYEE BENEFITS				PECOPO CIONALY ROBBI				
STRS	3101-3102	65,673.00	0.00	65,673.00	53,259.00	0.00	53,259,00	-18.9%
PERS	3201-3202	0.00	00.00	0.00	0.00	00:00	0.00	0.0%
OASDI/Medicare/Alternative	3301-3302	27,240.00	00.00	27,240.00	24,811.00	0.00	24,811.00	-8.9%
Health and Welfare Benefits	3401-3402	105,598.00	0.00	105,598.00	81,306.00	0.00	81,306.00	-23.0%
Unemployment insurance	3501-3502	8,916.00	00:00	8,916.00	412.00	0.00	412.00	-95.4%
Workers' Compensation	3601-3602	15,026.00	00:00	15,026.00	15,246.00	0.00	15,246.00	1.5%
OPEB, Allocated	3701-3702	0.00	00.00	0.00	00.0	00.0	0.00	0.0%
OPEB, Active Employees	3751-3752	0.00	0.00	0.00	00:0	0.00	0.00	0.0%
Other Employee Benefits	3901-3902	0.00	0.00	00.0	00:0	0.00	0.00	0.0%
TOTAL, EMPLOYEE BENEFITS		222,453.00	0.00	222,453.00	175,034.00	0.00	175,034.00	-21.3%
BOOKS AND SUPPLIES			***************************************					
Approved Textbooks and Core Curricula Materials	4100	10,000.00	3,000.00	13,000.00	10,000.00	3,000.00	13,000.00	0.0%
Books and Other Reference Materials	4200	00.00	0.00	00.0	00.00	0.00	0.00	%0.0
Materials and Supplies	4300	97,840.00	34,650.00	132,490.00	122,800.00	3,150.00	125,950.00	4.9%

Madera Unified Madera County

General Fund
General Fund
Unrestricted and Restricted
Expenditures by Object

PRESENTANT OF THE PROPERTY OF		201	2013-14 Estimated Actuals	lls	POTENTIAL PORTANTIALE DESCRIPTION OF THE PROPERTY OF THE PROPE	2014-15 Budget	The state of the construction of the state o	
				Total Fund			Total Fund	% Diff
Description Resource Codes	Object Codes	Unrestricted (A)	Restricted (B)	col. A + B (C)	Unrestricted (D)	Restricted (E)	col. D + E (F)	Column C&F
Noncapitalized Equipment	4400	17,000.00	5,702.00	22,702.00	17,000.00	0.00	17,000.00	-25.1%
Food	4700	0.00	00:0	00.0	00.0	0.00	0.00	0.0%
TOTAL, BOOKS AND SUPPLIES		124,840.00	43,352.00	168,192.00	149,800.00	6,150.00	155,950.00	-7.3%
SERVICES AND OTHER OPERATING EXPENDITURES								
Subagreements for Services	5100	00:0	0.00	0.00	0.00	0.00	0.00	0.0%
Travel and Conferences	5200	38,930.00	00.086,6	48,910.00	37,500.00	4,280.00	41,780.00	-14.6%
Dues and Memberships	5300	2,875.00	0.00	2,875.00	3,842.00	0.00	3,842.00	33.6%
Insurance	5400 - 5450	10,200.00	00.00	10,200.00	10,500.00	00.00	10,500.00	2.9%
Operations and Housekeeping Services	5500	15,000.00	00:00	15,000.00	20,000.00	0.00	20,000.00	33.3%
Rentals, Leases, Repairs, and Noncapitalized Improvements	2600	48,000.00	144,000.00	192,000.00	48,000.00	144,000.00	192,000.00	0.0%
Transfers of Direct Costs	5710	00.0	0.00	0.00	0.00	0.00	0.00	0.0%
Transfers of Direct Costs - Interfund	9750	00.0	0.00	0.00	00.0	00:0	0.00	0.0%
Professional/Consulting Services and Operating Expenditures	5800	148,887.00	84,801.00	233,688.00	187,275.00	85,000.00	272,275.00	16.5%
Communications	2900	8,300.00	00:00	8,300.00	10,700.00	00:0	10,700.00	28.9%
TOTAL, SERVICES AND OTHER OPERATING EXPENDITURES		272,192.00	238,781.00	510,973.00	317,817.00	233,280.00	551,097.00	7.9%

General Fund
Unrestricted and Restricted
Expenditures by Object

Madera Unified Madera County

	PRINCHES CONTRACTOR CO		2013	2013-14 Estimated Actuals	8)	ACCESSION OF THE PROPERTY OF T	2014-15 Budget		*
Description	Resource Codes	Object Codes	Unrestricted (A)	Restricted	Total Fund col. A + B	Unrestricted	Restricted	Total Fund col. D + E	% Diff Column
CAPITAL OUTLAY	Actions of analysis in the contract of the con		A STATE OF THE STA				i)	(F)	и 86 U
Land		6100	26,629.00	0.00	26,629.00	20,000.00	0.00	20 000 00	.24 9%.
Land Improvements		6170	0.00	00:0	0.00	0.00	00.0	000	7000
Buildings and Improvements of Buildings		6200	00:0	0.00	0.00	0.00	00:0	000	%0.0
Books and Media for New School Libraries or Major Expansion of School Libraries		6300	0.00	0.00	00.0	0.00			000
Equipment		6400	15,000.00	15,583.00	30,583.00	15,000.00	15.000,00	30 000 00	-1 9%
Equipment Replacement		6500	0.00	00.00	0.00	0.00	00:00	0.00	%0 0
TOTAL, CAPITAL OUTLAY			41,629.00	15,583.00	57,212.00	35,000.00	15,000,00	50 000 00	-12 6%
OTHER OUTGO (excluding Transfers of Indirect Costs)	ct Costs)								
Tuition Tuition for Instruction Under Interdistrict Attendance Agreements		7110	0.00	0.00	0.00	00'0	000	S	
State Special Schools		7130	0.00	0.00	0.00	0.00	0.00	00 0	0.0%
Tuition, Excess Costs, and/or Deficit Payments Payments to Districts or Charter Schools		7141	0.00	0.00	0.00	0.00	00.0	000	%0.0
Payments to County Offices		7142	0.00	00:00	0.00	0.00	0.00	00.0	%00
Payments to JPAs		7143	0.00	00.0	0.00	0.00	0.00	00.0	%0.0
Transfers of Pass-Through Revenues To Districts or Charter Schools		7211	0.00	0.00	0.00	00:0	00.0	000	%00
To County Offices		7212	0.00	00.0	0.00	0.00	00.00	00.0	%0.0
To JPAs		7213	00:00	00:0	0.00	0.00	0.00	0.00	%0.0
Special Education SELPA Transfers of Apportionments To Districts or Charter Schools	onments 6500	7221		0.00	00.00		0000	00 0	%U 0
To County Offices	6500	7222		00:0	0.00		0.00	00.0	%00
To JPAs	6500	7223		0.00	0.00		0.00	000	%00
ROC/P Transfers of Apportionments To Districts or Charter Schools	6360	7221		0.00	0.00		00'0	00 0	%0 0
To County Offices	6360	7222		0.00	00:0		0.00	00.0	%0 0
To JPAs	9360	7223		0.00	00.0		0.00	0.00	0.0%
Other Transfers of Apportionments	All Other	7221-7223	0.00	0.00	00.00	00.0	0.00	00.00	0.0%
All Other Transfers		7281-7283	0.00	0.00	00.0	0.00	00:00	0.00	0.0%

Page 13

Printed: 5/27/2014 3:54 PM

General Fund
General Fund
Unrestricted and Restricted
Expenditures by Object

		2013	2013-14 Estimated Actuals	Is	CONTRACTOR OF THE PROPERTY OF	2014-15 Budget		
Description Resource Codes	Object Codes	Unrestricted (A)	Restricted (B)	Total Fund col. A + B (C)	Unrestricted (D)	Restricted (E)	Total Fund col. D + E (F)	% Diff Column C& F
All Other Transfers Out to All Others	7299	0.00	00:0	00.0	00.0	00:0	0.00	0.0%
Debt Service Debt Service - Interest	7438	00.0	0.00	0.00	0.00	0.00	0.00	0.0%
Other Debt Service - Principal	7439	00:0	0.00	0.00	00.00	00:0	0.00	0.0%
TOTAL, OTHER OUTGO (excluding Transfers of Indirect Costs)		0.00	00:00	0.00	00:00	00:0	00:0	0.0%
OTHER OUTGO - TRANSFERS OF INDIRECT COSTS				moreovar, 4 au tude anhum				
Transfers of Indirect Costs	7310	0.00	0.00	00.00	0.00	0.00	0.00	%0.0
Transfers of Indirect Costs - Interfund	7350	0.00	00.00	0.00	00.00	00:00	0.00	0.0%
TOTAL, OTHER OUTGO - TRANSFERS OF INDIRECT COSTS		0.00	0.00	0.00	00.00	00.0	00:0	%0:0
TOTAL, EXPENDITURES		1,389,273.00	297,716.00	1,686,989.00	1,470,629.00	254,430.00	1,725,059.00	2.3%

Printed: 5/27/2014 3:54 PM

General Fund
Unrestricted and Restricted
Expenditures by Object

Madera Unified Madera County

	odronopolatety poczybok nekadonywa konskie karkinickie pokresy o obracy o obracy pro		2013	2013-14 Estimated Actuals	S	PARTICIONE DE LA COMPANION DE COMPANION DE CONTRACTOR DE C	2014-15 Budget	And the second control of the second control	
Description	Resource Codes	Object Codes	Unrestricted (A)	Restricted (B)	Total Fund col. A + B (C)	Unrestricted (D)	Restricted	Total Fund col. D + E	% Diff Column
INTERFUND TRANSFERS			COMPLEMENTAL CONTRACTOR L'ANCIENT DE CONTRACTOR L'ANCIENT DE CONTRACTOR L'ANCIENT DE CONTRACTOR L'ANCIENT DE C		Secretaria de la constanta de			A CONTRACTOR OF THE CONTRACTOR	8
INTERFUND TRANSFERS IN									
From: Special Reserve Fund		8912	0.00	0.00	00:00	00.0	0.00	0.00	%0.0
From: Bond Interest and Redemption Fund		8914	0.00	0.00	0.00	0.00	0.00	00'0	%00
Other Authorized Interfund Transfers In		8919	0.00	00:00	00.0	0.00	0.00	00:0	%0.0
(a) TOTAL, INTERFUND TRANSFERS IN			00.00	0.00	0.00	0.00	00:00	00.0	%0 O
INTERFUND TRANSFERS OUT									
To: Child Development Fund		7611	0.00	0.00	0.00	0.00	0.00	0.00	0.0%
To: Special Reserve Fund		7612	00.00	00.00	0.00	0.00	00:00	0.00	0.0%
To: State School Building Fund/ County School Facilities Fund		7613	00.0	0.00	0.00	0.00	0.00	00:0	0.0%
To: Cafeteria Fund		7616	00:00	00:00	0.00	0.00	00:00	0.00	0.0%
Other Authorized Interfund Transfers Out		7619	00.00	00.00	0.00	0.00	0.00	0.00	0.0%
(b) TOTAL, INTERFUND TRANSFERS OUT			00:00	00:0	0.00	0.00	00:00	0.00	%0 0
OTHER SOURCES/USES					Manus Million (A.A.)				
SOURCES				· · · · · · · · · · · · · · · · · · ·			·	ACCOUNTS OF THE PARTY OF THE PA	
State Apportionments Emergency Apportionments		8931	. 0.00	0.00	0.00	0.00	0.00	0.00	%0°0
Proceeds									
Proceeds from Sale/Lease- Purchase of Land/Buildings		8953	0.00	0.00	0.00	0.00	00.00	0.00	%00
Other Sources					en e				
Transfers from Funds of Lapsed/Reorganized LEAs		8965	0.00	0.00	0.00	0.00	0.00	0.00	%0.0 0
Long-Term Debt Proceeds Proceeds from Certificates of Participation		1268	0:00	0.00	0.00	0.00	00.0	00'0	%00
Proceeds from Capital Leases		8972	00.0	0.00	0.00	0.00	0.00	0.00	%0.0
Proceeds from Lease Revenue Bonds		8973	00:0	0.00	0.00	0.00	0.00	0.00	0:0%
All Other Financing Sources		8979	00.00	00:00	0.00	0.00	00.0	0.00	0.0%

Page 15

Printed: 5/27/2014 3:54 PM

	eri dan Lika dan dan dan dan dan dan dan dan dan da	TO THE REAL PROPERTY AND ADDRESS OF THE PERSON OF T	2013	2013-14 Estimated Actuals	uals		2014-15 Budget		
Description	Resource Codes	Object Codes	Unrestricted (A)	Restricted (B)	Total Fund col. A + B (C)	Unrestricted (D)	Restricted (E)	Total Fund col. D + E (F)	% Diff Column C & F
(c) TOTAL, SOURCES			0.00	0.00	00.0	00:0	00.00	0.00	0.0%
USES						-			
Transfers of Funds from Lapsed/Reorganized LEAs		7651	0.00	0.00	0.00	0.00	0.00	00:00	%0.0
All Other Financing Uses		7699	00:00	0.00	00:0	0.00	00.00	0.00	0.0%
(d) TOTAL, USES			00:0	0.00	0.00	00.00	0.00	0.00	0.0%
CONTRIBUTIONS				etana amadan kayan sasa	A STATE OF THE STA				
Contributions from Unrestricted Revenues		8980	0.00	0.00	00.0	0.00	0.00	0.00	0.0%
Contributions from Restricted Revenues		0668	00:00	0.00	00.0	00.00	0.00	0.00	0.0%
(e) TOTAL, CONTRIBUTIONS			00.00	0.00	0.00	00:00	00:0	0.00	0.0%
TOTAL, OTHER FINANCING SOURCES/USES (a - b + c - d + e)	W		0.00	0.00	00.0	00.0	S	Q Q	%C

	1 0040	4 4 Pm 4'		**************************************		Fon
	2013	-14 Estimated	Actuals	2	014-15 Budge	et
Description	P-2 ADA	Annual ADA	Funded ADA	Estimated P-2 ADA	Estimated Annual ADA	Estimated Funded ADA
C. CHARTER SCHOOL ADA	Maria Cara Cara Cara Cara Cara Cara Cara	Destruction of the second of t	TOTAL METERS OF THE PROPERTY OF THE PARTY OF			THE RESERVE OF THE PARTY OF THE
Authorizing LEAs reporting charter school SACS finar	ncial data in their F	und 01, 09, or 62	2 report ADA for	those charter sch	ands in this saction	vn.
Charter schools reporting SACS financial data separa	tely from their auti	norizina LEAs rei	oort their ADA in	this section	oois iii liiis seciic	nı.
1. Total Charter School Regular ADA		The second secon	The second secon			
per EC 42238.05(b)		,				
2. Charter School County Program ADA						
a. County School Tuition Fund	201.37	201.37	203.87	201.37	201.37	201.37
 b. County Group Home and Institution Pupils 			200.07	201.01	201.37	201.31
c. Juvenile Halls, Homes, and Camps						
d. Probation Referred, on Probation or Parole,						
or Mandatory Expelled per EC 2574(c)(4)(A)						
e. Total, Charter School County Program ADA						
(Sum of Lines C2a through C2d)	201.37	201.37	203.87	201.37	201.37	201.37
3. Charter School Funded County Program ADA					201.01	201.37
a. County Community Schools						
per EC 1981(a)(b)&(d)				,		
b. Special Education-Special Day Class						
c. Special Education-NPS/LCI						
d. Special Education Extended Year-NPS/LCI						
e. Other County Operated Programs:						
Opportunity Schools and Full Day]			
Opportunity Classes, Specialized Secondary			l		Í	
Schools, Technical, Agricultural, and Natural		l	<u> </u>			
Resource Conservation Schools						
f. Total, Charter School Funded County						
Program ADA			I	j		
(Sum of Lines C3a through C3e)	0.00	0.00	0.00	0.00	0.00	0.00
4. TOTAL CHARTER SCHOOL ADA						
(Sum of Lines C1, C2e, and C3f)	201.37	201.37	203.87	201.37	201.37	201.37

20 65243 01000 Form CAS

Chief Ciril	2014-15 Budget Cashflow Worksheet - Budget Year (1)	udget - Budget Year (1)					20 65243 01000 Form CA
B. RECEIPTS	August	September	October	November	December	January	February
A. BEGINNING CASH B. RECEIPTS LCFFRevenue Limit Sources 6010-6019 Principal Apportionment 8020-8079 Principal Apportionment 8020-8079 Property Taxes 8000-8099 Miscellaneous Funds 8000-809 Federal Revenue 8300-899 Other Local Revenue 8300-879 All Other Financing Sources 8930-897 Contingated Salaries 2000-299 Considerated Salaries 2000-299 Considerated Salaries 2000-299 Books and Supplies 5000-599 Books and Supplies 5000-799 Contificated Salaries 7000-749 Books and Supplies 5000-599 Contificated Salaries 5000-299 Contificated Salaries 5000-299 Contract Loss 7600-769 Accounts Receivable 9310 Duter Outler Funds 9320 Pother Counts Receivable 9320 Pateral Expenditures 9340 Cash Not In Treasury 940 Accounts Payable <			•				
B. RECEIPTS B. RECEIPTS B. RECEIPTS C. DISBURA Sulving B. Suco-8079 B. Principal Apportionment B. Suco-8079 B. Principal Apportionment B. Suco-8079 B. Suco-80710 B. Suco-807110	276,515.00	191,579.00	220,095.00	208,488.00	268,106.00	434,224.00	370,017.00
Miscellaneous Funds 8100-8299 8100-8	49,000.00	138,000.00	85,000.00	85,000.00	138,000.00	85,000.00	85,000.00
Other Teacher Revenue	11,264.00	20,816.00	15,018.00	15,018.00	15,018.00	15,018.00	15,018.00
Other Local Revenue 8600-8799 Interfund Transfers In All Other Financing Sources All Other Financing Sources TOTAL RECEIPTS C. DISBURSEMENTS Contract Coatal Outlay Countrant Cransfers Out Accounts Receivable Due From Other Funds Stores Captal Counts Countrent Assets Coatal Not in Treasury Accounts Payable Due From Other Funds Stores Cutrent Loans Due To Other Funds Current Loans Due To Other Funds Suspense Clearing Suspense Clearing Suspense Clearing Suspense Clearing Suspense Clearing TOTAL BALANCE SHEET TRANSACTIONS Suspense Clearing Suspense Clearing TOTAL BALANCE SHEET TRANSACTIONS E. NET INCREASE/DECREASE			21.000.00	00 000 86	1,450.00	9 200 00	00 002 6
All Other Financing Sources C. DISBURSEMENTS C. DISBURSEMENTS C. Contineated Salaries Classified Salaries Classified Salaries Classified Salaries Classified Salaries Certificated Salaries Certificated Salaries Certificated Salaries Certificated Salaries Certificated Salaries Certificated Salaries Concerned Salaries Certificated Salaries Concerned Salaries Concerned Salaries Capital Outlay Other Outlay Other Outlay Other Outlay Other Outlay Other Outlay Other Outlay Cash Not In Treasury Accounts Receivable Due From Other Funds Stores Cash Not In Treasury Accounts Receivable Due From Other Funds Stores Cash Not In Treasury Accounts Receivable Due From Other Funds Stores Accounts Payable Due To Other Funds SubtrofAL ASSETS Current Lasin Contract Loans Deferred Revenues SubtrofAL LIABILITIES Ourrant Loans Current Current Current Current Current Current Current Current Curren	300.00	1,000.00		300.00	1,000.00	300.00	7,100.
1000-1999 2000-2999 3000-3999 4000-4999 6000-6599 6000-6599 7000-7499 7600-7499 7600-7499 9310 9310 9320 9330 9340 9650 9650 9650 9650	60,564.00	159,816.00	121,018.00	198,318.00	279,468.00	109,518.00	102.718.00
2000-2999 3000-3999 4000-4999 5000-5999 6000-5699 7600-7629 7630-7699 9310 9320 9320 9320 9320 9340 9360 9650 9650	50.000.00	50 000 00	50 000 00	65 000 00	49 000 00	55,000,00	50 450 00
3000-3989 4000-4999 5000-5999 6000-6599 7600-7629 7630-7629 9310 9320 9320 9320 9340 9340 9650 9650 9910	15,500.00	19,000.00	16,225.00	16,500.00	16,500.00	16,800.00	16.800.00
## A 1000-4999 ## A 1000-4999 ## A 1000-6999 ## A 1	14,500.00	17,200.00	13,400.00	14,000.00	13,250.00	18,075.00	13,700.00
9910 9910 9910 9910 9910 9910	25,500.00	5,100.00	13,000.00	3,200.00	9,600.00	33,850.00	4,500.00
7000-7499 7630-7699 7630-7699 9111-9199 9200-9299 9310 9320 9330 9340 9500-9599 9650 9650 0.00	40,000.00	40,000.00	40,000.00	40,000.00	5,000,00	40,000.00	20,000.00
\$111-9199 9200-9299 9310 9320 9330 9340 9500-9599 9610 9610 9910						0000	.000,01
96,40 9111-9199 9200-9299 9310 9320 9330 9340 9500-9599 9610 9640 9650 0.000 0.000							
9310 9320 9320 9330 9340 9500-9599 9610 9650 9910	145,500.00	131,300.00	132,625.00	138,700.00	113,350.00	173,725.00	120,150.00
911-9199 9200-9299 9310 9320 9330 9340 9500-9599 9610 9650 9610	<i>-</i>						
9200-9299 9310 9320 9330 9340 9500-9599 9640 9650 9650 9910							
9320 9330 9340 9500-9599 9640 9650 9650 9910							
9340 9500-9599 9610 9640 9650 0.00							
9910 9910 9910 9910							
9610 9640 9650 9650 0.00	0.00	00.00	0.00	00.00	00.00	0.00	0.00
9640 9650 0.00							
9910 0.00							
9910							
0.00	0.00	00.00	00'0	00'0	00.00	0.00	0.00
00.0							
	0.00	00:00	0.00	00.00	0.00	0.00	0.00
	(84,936,00)	28.516.00	(11.607.00)	59.618.00	166.118.00	(64 207 00)	(47 432 00)
F. ENDING CASH (A + E) 276,515.00	191,579.00	220,095.00	208,488.00	268,106.00	434,224.00	370,017.00	352,585,00
G. ENDING CASH, PLUS CASH ACCRUALS AND ADJUSTMENTS							

Page 1 of 2

Printed: 5/27/2014 8:41 PI

n inomas Cnarter Unified County		STATEMENT AND	July 1 E Cashflow V	July 1 Budget (Single Adoption) 2014-15 Budget Cashflow Worksheet - Budget Year (1)	loption) et Year (1)				20 65243 01000° Form C'a S
	Object	March	April	May	QUIL		A - 1		
ESTIMATES THROUGH THE MONTH					21120	Acci uais	Smannsniny	IOIAL	BUDGET
A. BEGINNING CASH	100	352,585.00	362,950.00	364,490,00	421 042 00				
B. RECEIPTS LCFF/Revenue Limit Sources									
Principal Apportionment Property Taxes	8010-8019	130,000.00	130,000.00	127,000.00	125,215.00			1,226,215.00	1,226,215.00
Miscellaneous Funds	8080-808	15.018.00	23 290 00	42 849 00	42 642 00			0.00	00.00
Federal Revenue	8100-8299		20,000	24 830 00	12,043.00	14,850.00		186,014.00	186,014.00
Other State Revenue	8300-8599			25 379 00				26,280.00	26,280.00
Other Local Revenue	8600-8799	1,000.00		300 00	1 000 00			281,350.00	281,350.00
Interfund Transfers In	8910-8929				2001			9,200.00	5,20
All Other Financing Sources	8930-8979							00.0	
TOTAL RECEIPTS		146,018.00	153,290.00	190,352.00	139,058.00	14,850.00	0.00	1,725,06	1.725.059.00
	1000-1999	50 653 00	48 250 00	40,000,00	000	Decomb			
Classified Salaries	2000-2999	16.600.00	16,000,00	17 500 00	49,000.00			596,053.00	596,053.00
Employee Benefits	3000-3999	13.400.00	17,000,00	17,300.00	18,000,00			196,925.00	196,925.00
Books and Supplies	4000-4999	15,000,00	10.500.00	10 200 00	22 500 00			175,034.00	175,034.00
Services	5000-5999	40,000.00	40.000.00	40 000 00	146.097.00			155,950.00	155,950.00
Capital Outlay	6000-6599		20,000.00					00.780,150	00.780,05
Other Outgo	7000-7499							00.000	00.000,00
Interfund Transfers Out	7600-7629							00.0	00.0
All Other Financing Uses	7630-7699							0.00	0.00
D. BALANCE SHEFT TRANSACTIONS	Control of the last of the las	135,653.00	151,750.00	133,800.00	252,106.00	0.00	00.00	1,725,059.00	1,725,059.00
Assets						PROMINE STATE	discherence	icologous	
Cash Not in Treasury	9111-9199					and the second		o c	
Accounts Receivable	9200-9299							00.0	
Due From Other Funds	9310							0.00	
Stores	9320							00 0	
Prepaid Expenditures	9330							0.00	
SUBTOTAL ASSETS	0458 0458	000						0.00	
Liabilities		00.00	0.00	0.00	00.0	0.00	0.00	0.00	
Accounts Payable	9500-9599		1.0				oon eveluer.		
Due To Other Funds	9610							0.00	
Current Loans	9640							00.0	
Deferred Revenues	9650							0.00	
Nonoperating	moderne	0.00	0.00	0.00	0.00	0.00	0.00	0.00	
Suspense Clearing	9910							00 0	
TRANSACTIONS		G	c c		en e				
E. NET INCREASE/DECREASE			00.0	00.0	0.00	0.00	0.00	0.00	
(B - C + D)	-	10,365.00	1,540.00	56,552.00	(113,048.00)	14,850.00	0.00	000	C
F. ENDING CASH (A + E)		362,950.00	364,490.00	421,042.00	307,994.00				00.0
G. ENDING CASH, PLUS CASH ACCRUALS AND ADJUSTMENTS								222 044 00	
The second secon		TO SECURE AND ADDRESS OF THE PARTY OF THE PA	THE RESERVOIS OF THE PROPERTY OF THE PARTY OF THE PARTY.	www.coccession.coccession.com			E	322,844.00	

Page 2 of 2

California Dept of Education SACS Financial Reporting Software - 2014.1.0 File: cashi (Rev 08/14/2013)

154

В.

Part I - General Administrative Share of Plant Services Costs

California's indirect cost plan allows that the general administrative costs in the indirect cost pool may include that portion of plant services costs (maintenance and operations costs and facilities rents and leases costs) attributable to the general administrative offices. The calculation of the plant services costs attributed to general administration and included in the pool is standardized and automated using the percentage of salaries and benefits relating to general administration as proxy for the percentage of square footage occu

A.

(Line A1 plus Line A2a, divided by Line B1; zero if negative) (See Part III, Lines A5 and A6)

-	by general administration.	
Sa	laries and Benefits - Other General Administration and Centralized Data Processing	
1.	Salaries and benefits paid through payroll (Funds 01, 09, and 62, objects 1000-3999 except 3701-3702) (Functions 7200-7700, goals 0000 and 9000)	16,888.00
2.	 Contracted general administrative positions not paid through payroll a. Enter the costs, if any, of general administrative positions performing services ON SITE but paid through a contract, rather than through payroll, in functions 7200-7700, goals 0000 and 9000, Object 5800. b. If an amount is entered on Line A2a, provide the title, duties, and approximate FTE of each general administrative position paid through a contract. Retain supporting documentation in case of audit. 	
Sa	laries and Benefits - All Other Activities	
1.	Salaries and benefits paid through payroll (Funds 01, 09, and 62, objects 1000-3999 except 3701-3702) (Functions 1000-6999, 7100-7180, & 8100-8400; Functions 7200-7700, all goals except 0000 & 9000)	933,724.00
Pe	rcentage of Plant Services Costs Attributable to General Administration	

Part II - Adjustments for Employment Separation Costs

When an employee separates from service, the local educational agency (LEA) may incur costs associated with the separation in addition to the employee's regular salary and benefits for the final pay period. These additional costs can be categorized as "normal" or "abnormal or mass" separation costs.

Normal separation costs include items such as pay for accumulated unused leave or routine severance pay authorized by governing board policy. Normal separation costs are not allowable as direct costs to federal programs, but are allowable as indirect costs. State programs may have similar restrictions. Where federal or state program guidelines required that the LEA charge an employee's normal separation costs to an unrestricted resource rather than to the restricted program in which the employee worked, the LEA may identify and enter these costs on Line A for inclusion in the indirect cost pool.

Abnormal or mass separation costs are those costs resulting from actions taken by an LEA to influence employees to terminate their employment earlier than they normally would have. Abnormal or mass separation costs include retirement incentives such as a Golden Handshake or severance packages negotiated to effect termination. Abnormal or mass separation costs may not be charged to federal programs as either direct costs or indirect costs. Where an LEA paid abnormal or mass separation costs on behalf of positions in general administrative functions included in the indirect cost pool, the LEA must identify and enter these costs on Line B for exclusion from the pool.

Normal Separation Costs (optional)

Enter any normal separation costs paid on behalf of employees of restricted state or federal programs that were charged to an unrestricted resource (0000-1999) in funds 01, 09, and 62 with functions 1000-6999 or 8100-8400 rather than to the restricted program. These costs will be moved in Part III from base costs to the indirect cost pool. Retain supporting documentation.

Abnormal or Mass Separation Costs (required)

Enter any abnormal or mass separation costs paid on behalf of general administrative positions charged to unrestricted resources (0000-1999) in funds 01, 09, and 62 with functions 7200-7700. These costs will be moved in Part III from the indirect cost pool to base costs. If none, enter zero.

0.	0	0

1.81%

Pa	rt III ·	Indirect Cost Rate Calculation (Funds 01, 09, and 62, unless indicated otherwise)	entre filosoficia de la COM-cerción es entre esta esta esta del combinar con de la vividad de combinar com est
A.	Inc	direct Costs	
		Other General Administration, less portion charged to restricted resources or specific goals	
		(Functions 7200-7600, objects 1000-5999, minus Line B9)	103,096.00
	2.	Centralized Data Processing, less portion charged to restricted resources or specific goals	100,000.00
		(Function 7700, objects 1000-5999, minus Line B10)	8,200.00
	3.	External Financial Audit - Single Audit (Function 7190, resources 0000-1999,	0,200.00
		goals 0000 and 9000, objects 5000-5999)	0.00
	4.	Staff Relations and Negotiations (Function 7120, resources 0000-1999,	0.00
		goals 0000 and 9000, objects 1000-5999)	0.00
	5.	Plant Maintenance and Operations (portion relating to general administrative offices only)	0.00
		(Functions 8100-8400, objects 1000-5999 except 5100, times Part I, Line C)	7,315.31
	6.	Facilities Rents and Leases (portion relating to general administrative offices only)	7,010.01
		(Function 8700, resources 0000-1999, objects 1000-5999 except 5100, times Part I, Line C)	0.00
	7.	Adjustment for Employment Separation Costs	
		a. Plus: Normal Separation Costs (Part II, Line A)	0.00
	_	b. Less: Abnormal or Mass Separation Costs (Part II, Line B)	0.00
	8.	Total Indirect Costs (Lines A1 through A7a, minus Line A7b)	118,611.31
	9.	Carry-Forward Adjustment (Part IV, Line F)	0.00
	10.	Total Adjusted Indirect Costs (Line A8 plus Line A9)	118,611.31
B.	Ba	se Costs	
	1.	Instruction (Functions 1000-1999, objects 1000-5999 except 5100)	722,028.00
	2.	Instruction-Related Services (Functions 2000-2999, objects 1000-5999 except 5100)	361,526.00
	3.	Pupil Services (Functions 3000-3999, objects 1000-5999 except 5100)	24,166.00
	4.	Ancillary Services (Functions 4000-4999, objects 1000-5999 except 5100)	0.00
	5.	Community Services (Functions 5000-5999, objects 1000-5999 except 5100)	0.00
	6.	Enterprise (Function 6000, objects 1000-5999 except 5100)	0.00
	7.	Board and Superintendent (Functions 7100-7180, objects 1000-5999,	0.00
		minus Part III, Line A4)	6,600.00
	8.	External Financial Audit - Single Audit and Other (Functions 7190-7191,	
		objects 5000-5999, minus Part III, Line A3)	0.00
	9.	Other General Administration (portion charged to restricted resources or specific goals only)	
		(Functions 7200-7600, resources 2000-9999, objects 1000-5999; Functions 7200-7600,	
		resources 0000-1999, all goals except 0000 and 9000, objects 1000-5999)	0.00
	10.	Centralized Data Processing (portion charged to restricted resources or specific goals only)	
		(Function 7700, resources 2000-9999, objects 1000-5999; Function 7700, resources 0000-1999, all goals	
		except 0000 and 9000, objects 1000-5999)	0.00
	11.	Plant Maintenance and Operations (all except portion relating to general administrative offices)	
		(Functions 8100-8400, objects 1000-5999 except 5100, minus Part III, Line A5)	396,845.69
	12.	Facilities Rents and Leases (all except portion relating to general administrative offices)	
	40	(Function 8700, objects 1000-5999 except 5100, minus Part III, Line A6)	0.00
	13.	Adjustment for Employment Separation Costs	
		a. Less: Normal Separation Costs (Part II, Line A)b. Plus: Abnormal or Mass Separation Costs (Part II, Line B)	0.00
	14.		0.00
	15.	Child Development (Fund 12, functions 1000-6999, 8100-8400, and 8700, objects 1000-5999 except 5100)	0.00
	16.	Cafeteria (Funds 13 and 61, functions 1000-6999, 8100-8400, and 8700, objects 1000-5999 except 5100)	0.00
	17.	Foundation (Funds 19 and 57, functions 1000-6999, 8100-8400, and 8700, objects 1000-5999 except 5100)	0.00
	18.	Total Base Costs (Lines B1 through B12 and Lines B13b through B17, minus Line B13a)	0.00
_		•	1,511,165.69
C.		ight Indirect Cost Percentage Before Carry-Forward Adjustment	Topological Control of the Control o
		information only - not for use when claiming/recovering indirect costs)	
	(LINE	e A8 divided by Line B18)	7.85%
D.		iminary Proposed Indirect Cost Rate	
		final approved fixed-with-carry-forward rate for use in 2015-16 see www.cde.ca.gov/fg/ac/ic)	
	(Line	e A10 divided by Line B18)	7.85%

Part IV - Carry-forward Adjustment

The carry-forward adjustment is an after-the-fact adjustment for the difference between indirect costs recoverable using the indirect cost rate approved for use in a given year, and the actual indirect costs incurred in that year. The carry-forward adjustment eliminates the need for LEAs to file amended federal reports when their actual indirect costs vary from the estimated indirect costs on which the approved rate was based.

Where the ratio of indirect costs incurred in the current year is less than the estimated ratio of indirect costs on which the approved rate for use in the current year was based, the carry-forward adjustment is limited by using either the approved rate times current year base costs, or the highest rate actually used to recover costs from any program times current year base costs, if the highest rate used was less than the approved rate. Rates used to recover costs from programs are displayed in Exhibit A.

A.	Indirect c	osts incurred in the current year (Part III, Line A8)	118,611.31
B.	Carry-for	ward adjustment from prior year(s)	
	1. Carry	-forward adjustment from the second prior year	18,195.91
	2. Сагту	-forward adjustment amount deferred from prior year(s), if any	0.00
C.	Carry-fon	ward adjustment for under- or over-recovery in the current year	
		r-recovery: Part III, Line A8, plus carry-forward adjustment from prior years, minus (approved indirect rate (9.57%) times Part III, Line B18); zero if negative	0.00
		recovery: Part III, Line A8, plus carry-forward adjustment from prior years, minus the lesser of oved indirect cost rate (9.57%) times Part III, Line B18) or (the highest rate used to	
	recov	er costs from any program (0%) times Part III, Line B18); zero if positive	0.00
D.	Prelimina	ry carry-forward adjustment (Line C1 or C2)	0.00
E.	Optional :	allocation of negative carry-forward adjustment over more than one year	
	the carry- than one	ould recover indirect costs to such an extent that it would cause the LEA significant fiscal harm, the LEA rr forward adjustment be allocated over more than one year. Where allocation of a negative carry-forward ad year does not resolve a negative rate, the CDE will work with the LEA on a case-by-case basis to establish Preliminary proposed approved rate (Part III, Line D) if entire negative carry-forward	justment over more
	Орион т.	adjustment is applied to the current year calculation:	not applicable
	Option 2.	Preliminary proposed approved rate (Part III, Line D) if one-half of negative carry-forward adjustment is applied to the current year calculation and the remainder is deferred to one or more future years:	not applicable
	Option 3.	Preliminary proposed approved rate (Part III, Line D) if one-third of negative carry-forward adjustment is applied to the current year calculation and the remainder is deferred to one or more future years:	not applicable
	LEA reque	est for Option 1, Option 2, or Option 3	
			11
F.		ward adjustment used in Part III, Line A9 (Line D minus amount deferred if or Option 3 is selected)	0.00

Description	Object Codes	Lottery: Unrestricted (Resource 1100)	Transferred to Other Resources for Expenditure	Lottery: Instructional Materials (Resource 6300)*	Totals
A. AMOUNT AVAILABLE FOR THIS FISC.	· · · · · · · · · · · · · · · · · · ·				
Adjusted Beginning Fund Balance	9791-9795	11,598.70		5,880.37	17,479.07
2. State Lottery Revenue	8560	25,420.00		6,150.00	31,570.00
3. Other Local Revenue	8600-8799	0.00		0,130.00	0.00
4. Transfers from Funds of	3000 37 00	0.00		0.00	0.00
Lapsed/Reorganized Districts	8965	0.00		0.00	0.00
5. Contributions from Unrestricted				0.00	0.00
Resources (Total must be zero)	8980	0.00			0.00
6. Total Available		0.00		1 10 10 11 10 11 10 10 10 10 10 10 10 10	0.00
(Sum Lines A1 through A5)		37,018.70	0.00	12,030.37	40.040.0
(Company)		57,010.70	0.00	12,030.37	49,049.07
3. EXPENDITURES AND OTHER FINANC	ING USES				
Certificated Salaries	1000-1999	0.00			0.0
2. Classified Salaries	2000-2999	0.00			. 0.00
3. Employee Benefits	3000-3999	0.00		-	0.00
4. Books and Supplies	4000-4999	21,500.00		6,150.00	27,650.0
5. a. Services and Other Operating	1000 1000	21,000.00		0,100.00	27,030.00
Expenditures (Resource 1100)	5000-5999	3,920.00			3,920.00
b. Services and Other Operating Expenditures (Resource 6300)	5000-5999, except 5100, 5710, 5800	, , , , , , , , , , , , , , , , , , , ,			U,UZU.U
 c. Duplicating Costs for Instructional Materials (Resource 6300) 	5100, 5710, 5800				
6. Capital Outlay	6000-6999	0.00			0.00
7. Tuition	7100-7199	0.00			0.00
 Interagency Transfers Out To Other Districts, County Offices, and Charter Schools 	7211,7212,7221, 7222,7281,7282	0.00		e de la companya de	0.00
b. To JPAs and All Others	7213,7223,				0.00
	7283,7299	0.00			0.00
9. Transfers of Indirect Costs	7300-7399				
10. Debt Service	7400-7499	0.00			0.00
11. All Other Financing Uses	7630-7699	0.00			0.00
12. Total Expenditures and Other Financin	g Uses				
(Sum Lines B1 through B11)		25,420.00	0.00	6,150.00	31,570.00
. ENDING BALANCE					
(Must equal Line A6 minus Line B12) COMMENTS:	979Z	11,598.70	0.00	5,880.37	17,479.07

Data from this report will be used to prepare a report to the Legislature as required by Control Section 24.60 of the Budget Act.

^{*}Pursuant to Government Code Section 8880.4(a)(2) and the definition in Education Code Section 60010(h), Resource 6300 funds are to be used for the purchase of instructional materials only. Any amounts in the shaded cells of this column should be reviewed for appropriateness.

July 1 Budget (Single Adoption) 2013-14 Estimated Actuals No Child Left Behind Maintenance of Effort Expenditures

20 65243 0100016 Form NCMOE

Printed: 5/27/2014 8:47 PM

	Fun	nds 01, 09, and	d 62	2013-14
Section I - Expenditures	Goals	Functions	Objects	Expenditures
A. Total state, federal, and local expenditures (all resources)	All	All	1000-7999	1,686,989.00
,			1000 1000	
B. Less all federal expenditures not allowed for MOE				
(Resources 3000-5999, except 3385)	All	All	1000-7999	1,480.00
C. Less state and local expenditures not allowed for MOE:				
(All resources, except federal as identified in Line B)				
1. Community Services	All	5000-5999	1000-7999	0.00
2. Capital Outlay	All except 7100-7199	All except 5000-5999	6000-6999	57,212.00
2. Suprai Sullay	7100-7199	3000-3333	5400-5450,	07,212.00
2 Dobt Consise	•		5800, 7430-	0.00
3. Debt Service	All	9100	7439	0.00
4. Other Transfers Out	All	9200	7200-7299	0.00
5. Interfund Transfers Out	All	9300	7600-7629	0.00
		9100	7699	
All Other Financing Uses	All	9200	7651	0.00
		All except 5000-5999,		
7. Nonagency	7100-7199	9000-9999	1000-7999	0.00
8. Tuition (Revenue, in lieu of expenditures, to approximate				
costs of services for which tuition is received)	All	All	8710	0.00
Supplemental expenditures made as a result of a	.*			
Presidentially declared disaster		entered. Must es in lines B, C		
·		D2.		
10. Total state and local expenditures not	400 - 3464			
allowed for MOE calculation				
(Sum lines C1 through C9)				57,212.00
, , , , , , , , , , , , , , , , , , ,			1000-7143,	
D. Plus additional MOE expenditures:			7300-7439	
 Expenditures to cover deficits for food services (Funds 13 and 61) (If negative, then zero) 	A.II	Δ11	minus	0.00
(1 unus 15 anu 61) (n negative, then zero)	All	All	8000-8699	0.00
2. Expenditures to cover deficits for student body activities		entered. Must litures in lines i		
,		i di		
E. Total expenditures before adjustments				
(Line A minus lines B and C10, plus lines D1 and D2)				1,628,297.00
F. Charter school expenditure adjustments (From Section IV)		8		0.00
and the second services and an additional services and additional services and an additional services and an additional services and additional servic				0.00
G. Total expenditures subject to MOE (Line E plus Line F)				1,628,297.00

July 1 Budget (Single Adoption) 2013-14 Estimated Actuals No Child Left Behind Maintenance of Effort Expenditures

20 65243 0100016 Form NCMOE

Section II - Expenditures Per ADA			2013-14 Annual ADA/ Exps. Per ADA
A. Average Daily Attendance			
(Form A, Annual ADA column, Line C4)			201.37
			201.07
B. Charter school ADA adjustments (From Section IV)			0.00
C. Adjusted total ADA (Lines A plus B)			201.37
D. Expenditures per ADA (Line I.G divided by Line II.C)			8,086.10
Section III - MOE Calculation (For data collection only. Final determination will be done by CDE)		Total	Per ADA
Base expenditures (Preloaded expenditures from prior year official MOE Calculation) (Note: If the prior year MOE was not met, CDE has adjusted the prior year MOE was not met, CDE has adjusted the prior year MOE was not met, CDE has adjusted the prior year MOE was not met.	İ		
base to 90 percent of the preceding prior year amount rather than prior year expenditure amount.)	the actual	1,433,902.45	6,960.69
Adjustment to base expenditure and expenditure per ADA ame LEAs failing prior year MOE calculation (From Section V)	ounts for	0.00	0.00
2. Total adjusted base expenditure amounts (Line A plus Line A.	1) [1,433,902.45	6,960.69
B. Required effort (Line A.2 times 90%)		1,290,512.21	6,264.62
C. Current year expenditures (Line I.G and Line II.D)		1,628,297.00	8,086.10
D. MOE deficiency amount, if any (Line B minus Line C) (If negative, then zero)		0.00	0.00
MOE determination (If one or both of the amounts in line D are zero, the MOE requiren	nent	MOE	
is met; if both amounts are positive, the MOE requirement is not m either column in Line A.2 or Line C equals zero, the MOE calculation incomplete.)	et. If	WOL	
F. MOE deficiency percentage, if MOE not met; otherwise, zero (Line D divided by Line B)			
(Funding under NCLB covered programs in FY 2015-16 may			
be reduced by the lower of the two percentages)		0.00%	0.00%

July 1 Budget (Single Adoption) 2013-14 Estimated Actuals No Child Left Behind Maintenance of Effort Expenditures

20 65243 0100016 Form NCMOE

Charter School Name/Reason for Adjustment	Expenditure Adjustment	ADA Adjustment
-		•
•		
		Orderland 10 km/s containers L. Jack 100 10 (spirit and consumply in 10 litigates on J. b. 10 litigates J. Sacrify (spirits) and consumed a final pilit Spirit.
otal charter school adjustments	0.00	0.00
SECTION V - Detail of Adjustments to Base Expenditures (used in Secti	on III, Line A.1)	
	Total	Expenditures
		Expenditures Per ADA
	Total	
SECTION V - Detail of Adjustments to Base Expenditures (used in Section of Adjustments	Total	

SACS2014 Financial Reporting Software - 2014.1.0 5/27/2014 8:53:03 PM

20-65243-0100016

.

July 1 Budget (Single Adoption) 2014-15 Budget Technical Review Checks

Sherman Thomas Charter Madera Unified

Madera County

Following is a chart of the various types of technical review checks and related requirements:

F - Fatal (Data must be corrected; an explanation is not allowed)
W/WC - Warning/Warning with Calculation (If data are not correct,
correct the data; if data are correct an explanation
is required)

 Informational (If data are not correct, correct the data; if data are correct an explanation is optional, but encouraged)

IMPORT CHECKS

CHECKFUND - (F) - All FUND codes must be valid.

PASSED

CHK-FUND09-ACTIVITY - (F) - There is no activity in Fund 09. PASSED

CHECKRESOURCE - (W) - All RESOURCE codes must be valid. PASSED

CHK-RS-LOCAL-DEFINED - (F) - All locally defined resource codes must roll up to a CDE defined resource code.

PASSED

CHECKGOAL - (F) - All GOAL codes must be valid. PASSED

CHECKFUNCTION - (F) - All FUNCTION codes must be valid. PASSED

CHECKOBJECT - (F) - All OBJECT codes must be valid. PASSED

CHK-FUNDxOBJECT - (F) - All FUND and OBJECT account code combinations must be valid.

CHK-FUNDxRESOURCE - (W) - All FUND and RESOURCE account code combinations should be valid. PASSED

CHK-FUNDxGOAL - (W) - All FUND and GOAL account code combinations should be valid.

PASSED

CHK-FUNDxFUNCTION-A - (W) - All FUND (funds 01 through 12, 19, 57, 62, and 73) and FUNCTION account code combinations should be valid. PASSED

CHK-FUNDxFUNCTION-B - (F) - All FUND (all funds except for 01 through 12, 19, 57, 62, and 73) and FUNCTION account code combinations must be valid. PASSED

CHK-RESOURCExOBJECTA - (W) - All RESOURCE and OBJECT (objects 8000 through 9999, except for 9791, 9793, and 9795) account code combinations should be valid.

PASSED

CHK-RESOURCExOBJECTB - (0) - All RESOURCE and OBJECT (objects 9791, 9793, and 9795) account code combinations should be valid. PASSED

CHK-FUNCTIONxOBJECT - (F) - All FUNCTION and OBJECT account code combinations must be valid. PASSED

CHK-GOALxFUNCTION-A - (F) - Goal and function account code combinations (all goals with expenditure objects 1000-7999 in functions 1000-1999 and 4000-5999) must be valid. NOTE: Functions not included in the GOALxFUNCTION table (0000, 2000-3999, 6000-6999, 7100-7199, 7210, 8000-8999) are not checked and will pass the TRC.

CHK-GOALxFUNCTION-B - (F) - General administration costs (functions 7200-7999, except 7210) must be direct-charged to an Undistributed, Nonagency, or County Services to Districts goal (Goal 0000, 7100-7199, or 8600-8699). PASSED

SPECIAL-ED-GOAL - (F) - Special Education revenue and expenditure transactions (resources 3300-3405, 6500-6540, and 7240, objects 1000-8999) must be coded to a Special Education 5000 goal or to Goal 7110, Nonagency-Educational. This technical review check excludes Early Intervening Services resources 3312, 3318, 3322, 3329, 3332, and 3334.

PASSED

GENERAL LEDGER CHECKS

INTERFD-DIR-COST - (F) - Transfers of Direct Costs - Interfund (Object 5750) must net to zero for all funds.

PASSED

INTERFD-INDIRECT - (F) - Transfers of Indirect Costs - Interfund (Object 7350) must net to zero for all funds.

PASSED

INTERFD-INDIRECT-FN - (F) - Transfers of Indirect Costs - Interfund (Object 7350) must net to zero by function. PASSED

INTERFD-IN-OUT - (F) - Interfund Transfers In (objects 8910-8929) must equal Interfund Transfers Out (objects 7610-7629).

PASSED

LCFF-TRANSFER - (F) - LCFF Transfers (objects 8091 and 8099) must net to zero, individually.

PASSED

INTRAFD-DIR-COST - (F) - Transfers of Direct Costs (Object 5710) must net to zero by fund.

PASSED

INTRAFD-INDIRECT - (F) - Transfers of Indirect Costs (Object 7310) must net to zero by fund.

PASSED

INTRAFD-INDIRECT-FN - (F) - Transfers of Indirect Costs (Object 7310) must net to zero by function. PASSED

CONTRIB-UNREST-REV - (F) - Contributions from Unrestricted Revenues (Object 8980) must net to zero by fund.

PASSED

CONTRIB-RESTR-REV - (F) - Contributions from Restricted Revenues (Object 8990) must net to zero by fund.

PASSED

RESTR-BAL-TRANSFER - (F) - Transfers of Restricted Balances (Object 8997) must net to zero.

PASSED

EPA-CONTRIB - (F) - There should be no contributions (objects 8980-8999) to the Education Protection Account (Resource 1400).

PASSED

LOTTERY-CONTRIB - (F) - There should be no contributions (objects 8980-8999) to the lottery (resources 1100 and 6300) or from the Lottery: Instructional Materials (Resource 6300).

PASSED

PASS-THRU-REV=EXP - (W) - Pass-through revenues from all sources (objects 8287, 8587, and 8697) should equal transfers of pass-through revenues to other agencies (objects 7211 through 7213, plus 7299 for resources 3327 and 3328), by resource.

PASSED

SE-PASS-THRU-REVENUE - (W) - Transfers of special education pass-through revenues are not reported in the general fund for the Administrative Unit of a Special Education Local Plan Area.

PASSED

EXCESS-ASSIGN-REU - (F) - Amounts reported in Other Assignments (Object 9780) and/or Reserve for Economic Uncertainties (REU) (Object 9789) should not create a negative amount in Unassigned/Unappropriated (Object 9790) by fund and resource (for all funds except funds 61 through 73).

PASSED

UNASSIGNED-NEGATIVE - (F) - Unassigned/Unappropriated balance (Object 9790) must be zero or negative, by resource, in all funds except the general fund and funds 61 through 73.

PASSED

UNR-NET-POSITION-NEG - (F) - Unrestricted Net Position (Object 9790), in restricted resources, must be zero or negative, by resource, in funds 61 through 73.

PASSED

RS-NET-POSITION-ZERO - (F) - Restricted Net Position (Object 9797), in unrestricted resources, must be zero, by resource, in funds 61 through 73.

PASSED

EFB-POSITIVE - (W) - All ending fund balances (Object 979Z) should be positive by resource, by fund.

PASSED

OBJ-POSITIVE - (W) - All applicable objects should have a positive balance by resource, by fund. PASSED

REV-POSITIVE - (W) - Revenue amounts exclusive of contributions (objects 8000-8979) should be positive by resource, by fund.

PASSED

EXP-POSITIVE - (W) - Expenditure amounts (objects 1000-7999) should be positive by function, resource, and fund.

PASSED

CEFB-POSITIVE - (F) - Components of Ending Fund Balance/Net Position (objects 9700-9789, 9796, and 9797) must be positive individually by resource, by fund.

PASSED

SUPPLEMENTAL CHECKS

EXPORT CHECKS

CHK-UNBALANCED-A - (W) - Unbalanced and/or incomplete data in any of the forms should be corrected before an official export is completed. PASSED

CHK-UNBALANCED-B - (F) - Unbalanced and/or incomplete data in any of the forms must be corrected before an official export can be completed. PASSED

CHK-DEPENDENCY - (F) - If data have changed that affect other forms, the affected forms must be opened and saved.

PASSED

Checks Completed.

SHERMAN THOMAS CHARTER HIGH 2014-15 Adopted Budget

July 1 Budget (Single Adoption) Fiscal Year 2014-15 Charter School Certification

20 65243 0118950 Form CB

Charter Number:

20652430118950

To the chartering authority and the county superintendent of schools (or only to the county superintendent of schools if the county board of education is the chartering authority): 2014-15 CHARTER SCHOOL BUDGET REPORT: This report is hereby filed by the charter school pursuant to Education Code Section 47604.33(a). Signed: Charter School Official (Original signature required) Printed Name: Roger Leach Title: Director For additional information on the budget report, please contact: Charter School Contact: Sharon Johnston Name Financial Consultant Title 559-536-0314 Telephone sjohnston@stcs.k12.ca.us E-mail Address

G = General Ledger Data; S = Supplemental Data

AND DESCRIPTION OF THE PROPERTY OF THE PROPERT	G = General Ledger Data; S = Supplemental Data	D.A.	1
Form	Description	Data Supp 2013-14 Estimated Actuals	iled For: 2014-15 Budget
01	General Fund/County School Service Fund	GS	GS
11	Adult Education Fund		
12	Child Development Fund		
13	Cafeteria Special Revenue Fund		
14	Deferred Maintenance Fund		
15	Pupil Transportation Equipment Fund		***************************************
17	Special Reserve Fund for Other Than Capital Outlay Projects		
18	School Bus Emissions Reduction Fund		
19	Foundation Special Revenue Fund		
20	Special Reserve Fund for Postemployment Benefits		
21	Building Fund		
25	Capital Facilities Fund		
30	State School Building Lease-Purchase Fund		
35	County School Facilities Fund		
40	Special Reserve Fund for Capital Outlay Projects		
49	Capital Project Fund for Blended Component Units		
51	Bond Interest and Redemption Fund		
52	Debt Service Fund for Blended Component Units		
53	Tax Override Fund		
56	Debt Service Fund		
57	Foundation Permanent Fund		····
61	Cafeteria Enterprise Fund		
62	Charter Schools Enterprise Fund		
63	Other Enterprise Fund		
66	Warehouse Revolving Fund		
67	Self-Insurance Fund		
71	Retiree Benefit Fund		
73	Foundation Private-Purpose Trust Fund		
76	Warrant/Pass-Through Fund		
95	Student Body Fund		
76A	Changes in Assets and Liabilities (Warrant/Pass-Through)		
95A	Changes in Assets and Liabilities (Student Body)		
A	Average Daily Attendance	S	S
ASSET	Schedule of Capital Assets	3	<u> </u>
CASH	Cashflow Worksheet		S
СВ	Budget Certification		<u>s</u> s
CHG	Change Order Form		<u> </u>
DEBT	Schedule of Long-Term Liabilities		
ICR	Indirect Cost Rate Worksheet	GS	· · · · · · · · · · · · · · · · · · ·
. <u> : </u>	Lottery Report	GS GS	
NCMOE	No Child Left Behind Maintenance of Effort		
SEAS	Special Education Revenue Allocations Setup (SELPA Selection)	GS	
SIAA	Summary of Interfund Activities - Actuals		
SIAB	Summary of Interfund Activities - Budget		

General Fund Unrestricted and Restricted Expenditures by Object

Unrest Expe

Madera Unitled Madera County

	ONTE TALL'A NOVEMBRA DE L'ARREST DE L'		2013	2013-14 Estimated Actuals	Is		2014-15 Budget	ALTERNATION OF THE PROPERTY OF	
Description	Resource Codes	Object Codes	Unrestricted (A)	Restricted	Total Fund col. A + B	Unrestricted	Restricted	Total Fund col. D + E	% Diff Column
A. REVENUES			AND COLUMN TO STATE OF THE STAT	The second secon			(3)	(F)	π ∞
1) LCFF Sources		8010-8099	325,647.00	0.00	325,647,00	332 089 00	000	00 000 606	Č
2) Federal Revenue		8100-8299	00.0	0.00	0.00	0.00	00.0	332,039.00	2.0%
3) Other State Revenue		8300-8599	9,054.00	43,854.00	52,908.00	8.234.00	31 200 00	39 434 00	0.070
4) Other Local Revenue		8600-8799	020.00	0.00	650.00	1.000.00	00.0	1,000,00	-43.370
5) TOTAL, REVENUES	a priestra de la companio de la comp	THE PERSON NAMED IN COLUMN TWO IS NOT THE PERSON NAMED IN COLUMN TRANSPORT NAMED IN COLUMN TWO IS NOT THE PERSON NAMED IN COLUMN TRANSPORT NAMED IN COLUMN TWO IS NOT THE PERSON NAMED IN COLUMN TRANSPORT NAMED IN COLUMN TWO IS NOT THE PERSON NAMED IN COLUMN TRANSPORT NAMED IN COLUMN TWO IS NOT THE PERSON NAMED IN COLUMN TRANSPORT NAMED IN COLUMN TWO IS NOT THE PERSON NAMED IN COLUMN TRANSPORT NAMED IN COLUMN TRANSPO	335,351.00	43,854.00	379,205.00	341.333.00	31 200 00	372 533 00	33.070
B. EXPENDITURES						And the second s		0.0000	-1.070
1) Certificated Salaries		1000-1999	168,898.00	0.00	168,898.00	211,300.00	0.00	211.300.00	25.1%
2) Classified Salaries		2000-2999	24,293.00	0.00	24,293.00	22,000.00	0.00	22.000.00	-9 4%
3) Employee Benefits		3000-3999	53,893.00	00:00	53,893.00	45,183.00	00.00	45 183 00	-16.2%
4) Books and Supplies		4000-4999	34,020.00	12,904.00	46,924.00	14,487.00	11,200.00	25.687.00	45 3%
5) Services and Other Operating Expenditures		5000-5999	54,247.00	26,308.00	80,555.00	48,363.00	15,000.00	63.363.00	21 30
6) Capital Outlay		6669-0009	0.00	4,642.00	4,642.00	0.00	5,000.00	5 000 00	702.6
7) Other Outgo (excluding Transfers of Indirect Costs)		7100-7299	0.00	0.00	0.00	00'0	00 0	000	900
8) Other Outgo - Transfers of Indirect Costs		7300-7399	00:00	00:00	0.00	00.0	000	00.0	0.0%
9) TOTAL, EXPENDITURES			335,351.00	43,854.00	379.205.00	341.333.00	31 200 00	073 623 00	0.0%
C. EXCESS (DEFICIENCY) OF REVENUES OVER EXPENDITURES BEFORE OTHER FINANCING SOURCES AND USES (A5 - B9)			C	o o	C	c c		00.000	0/07-
D. OTHER FINANCING SOURCES/USES			MANAGE PROSTINGENCE AND THE PARK WHEN THE PARK OF THE PARK AND THE PAR			0.00	00.0	0.00	0.0%
1) Interfund Transfers a) Transfere In		0000			APPACA A GET PAPA O Characteristics				California de majorina y m
b) Transfers Out		7600-7629	00.0	0.00	0.00	0.00	0.00	00.0	%0'0
2) Other Sources/Hses			00.5	00.0	0.00	0.00	0.00	0.00	%0.0
a) Sources		8930-8979	0.00	0.00	00.0	0.00	0.00	0.00	%0.0
b) Uses		7630-7699	0.00	0.00	0.00	0.00	00:00	00.0	%U U
3) Contributions		8980-8999	0.00	0.00	0.00	00:00	0.00	000	%0 0
4) TOTAL, OTHER FINANCING SOURCES/USES	SE		0.00	00:0	0.00	0.00	0.00	00.0	%00
									H

Printed: 5/27/2014 12:25 PM

General Fund
Unrestricted and Restricted
Expenditures by Object

	MERINA STREET OF THE			2013	2013-14 Estimated Actuals	sl		2014-15 Budget		
<u></u>	Description	Resource Codes	Object Codes	Unrestricted (A)	Restricted (B)	Total Fund col. A + B (C)	Unrestricted (D)	Restricted (E)	Total Fund col. D + E (F)	% Diff Column
<u>ui </u>	E. NET INCREASE (DECREASE) IN FUND BALANCE (C + D4)	тестрогод заявая навиджего хучед. Вы увения на неволють десь десь десь		0.00	0.00	0.00	00.0	00.0	00 0	ļ
Ľ.	F. FUND BALANCE, RESERVES				and solvening that a set					
**************************************	1) Beginning Fund Balance a) As of July 1 - Unaudited		9791	142,764.09	2,290.29	145,054.38	142,764.09	2.290.29	145 054 38	%00
	b) Audit Adjustments		9793	00.0	0.00	0.00	0.00	0.00	00.0	
WATER BOTTOM STATE	c) As of July 1 - Audited (F1a + F1b)			142,764.09	2,290.29	145,054.38	142,764.09	2,290.29	145,054.38	
	d) Other Restatements		9795	00.00	0.00	00:00	0.00	0.00	0.00	
was were the same	e) Adjusted Beginning Balance (F1c + F1d)			142,764.09	2,290.29	145,054.38	142,764.09	2,290.29	145,054.38	0.0%
.,	2) Ending Balance, June 30 (E + F1e)			142,764.09	2,290.29	145,054.38	142,764.09	2,290.29	145,054.38	0.0%
	Components of Ending Fund Balance a) Nonspendable Revolving Cash		9711	00.0	0.00	0.00	0.00	00.00	00.0	
***********	Stores		9712	00.0	00:00	0.00	0.00	00:00	00:0	
-17	Prepaid Expenditures		9713	00:00	00:0	00.0	0.00	0.00	0.00	0.0%
71	All Others		9719	00:00	00.0	0.00	0.00	00:00	0.00	0.0%
teconcome	b) Restricted		9740	00.00	2,290.29	2,290.29	0.00	2,290.29	2,290.29	0.0%
- Land Control of the	c) Committed Stabilization Arrangements		9750	0.00	0.00	0.00	0.00	0.00	00.00	%0 0
to the same of	Other Commitments		9760	00:0	0.00	0.00	0.00	0.00	00:0	%0.0
	d) Assigned		-, ,,,,,,,,,							
-	Other Assignments		0826	0.00	00.00	0.00	0.00	0.00	0.00	0.0%
WATER A STATE OF	e) Unassigned/unappropriated									
•	Reserve for Economic Uncertainties		9789	00.00	00.00	0.00	00:00	0.00	0.00	, 0.0%
	Unassigned/Unappropriated Amount		9790	142,764.09	0.00	142,764.09	142.764.09	00 0	142 764 00	/00 0

General Fund
Unrestricted and Restricted
Expenditures by Object

Madera Unified Madera County

	A THE LONG AND THE PROPERTY OF THE PERSON OF		2013	2013-14 Estimated Actuals	S	AUTOMOTIVA TO THE PARTY OF THE	2014-15 Budget		
Description Resc	Resource Codes	Object Codes	Unrestricted (A)	Restricted (B)	Total Fund col. A + B (C)	Unrestricted (D)	Restricted	Total Fund col. D + E	% Diff Column
G. ASSETS			AND THE PROPERTY OF THE PROPER	THE REAL PROPERTY AND PERSONS ASSESSMENT ASS		72	(5)		8
1) Cash a) in County Treasury		9110	0.00	00 0	00 0				
Sair Value Adjustment to Cash in County Treasury	asury	9111	0.00	00:00	00.0				•
b) in Banks		9120	00:0	0.00	0.00				
c) in Revolving Fund		9130	0.00	0.00	0.00				
d) with Fiscal Agent		9135	00:00	0.00	0.00				
e) collections awaiting deposit		9140	00.00	0.00	0.00				
2) Investments		9150	0.00	0.00	0.00				
3) Accounts Receivable		9200	0.00	00:00	0.00				
4) Due from Grantor Government		9290	00:00	00.0	0.00				
5) Due from Other Funds		9310	00:00	00:00	0.00				
6) Stores		9320	0.00	00.00	0.00		•		
7) Prepaid Expenditures		9330	00:0	00:00	0.00				
8) Other Current Assets		9340	00:00	0.00	0.00				
9) TOTAL, ASSETS	######################################		00.0	0.00	0.00				
H. DEFERRED OUTFLOWS OF RESOURCES									
1) Deferred Outflows of Resources		9490	00:0	0.00	0.00				
2) TOTAL, DEFERRED OUTFLOWS			00.00	0.00	0.00				
I. LIABILITIES									
1) Accounts Payable		9200	00:00	0.00	0.00				
2) Due to Grantor Governments		9590	00:0	0.00	0.00				
3) Due to Other Funds		9610	00:00	0.00	0.00				
4) Current Loans		9640	00:00	0.00	0.00				
5) Unearned Revenue		9650	00.00	0.00	0.00				
6) TOTAL, LIABILITIES	Metrik prompt projekte i i in night manget person dene		0.00	0.00	0.00				
J. DEFERRED INFLOWS OF RESOURCES									
1) Deferred Inflows of Resources		0696	0.00	0.00	0.00				
2) TOTAL, DEFERRED INFLOWS			00:0	0.00	00:00				
K. FUND EQUITY									
Ending Fund Balance, June 30					The Annual Control				
					•				

Page 3

Printed: 5/27/2014 12:25 PM

% Diff Column C& F Total Fund col. D + E (F) 2014-15 Budget Restricted (E) Unrestricted 9 0.00 Total Fund col. A + B (C) 2013-14 Estimated Actuals 0.00 Restricted (B) 0.00 Unrestricted ব্ৰ Object Codes Resource Codes Description (G9 + H2) - (I6 + J2)

Page 4

Printed: 5/27/2014 12:25 PM

General Fund
Unrestricted and Restricted
Expenditures by Object

Madera Unified Madera County

Name			201	2013-14 Estimated Actuals	8		2014-15 Budget		
CFF SOURCES CFF SOURCE CFF SOU		Object Codes	Unrestricted (A)	Restricted (B)	Total Fund col. A + B (C)	Unrestricted (D)	Restricted (E)	Total Fund col. D + E (F)	% Diff Column C & F
Principal Apportionment State Aid - Current Year State Aid - Provincement Year State Aid	LCFF SOURCES						-		
Education Protection Account State Aid - Current Year 8012 49,512.00 600 49,512.00 51,32 State Aid - Prior Years State Aid - Prior Years 8019 0,00	Principal Apportionment State Aid - Current Year	8011	235,562.00	00:00	235,562.00	235,240.00	0.00	235.240.00	-0.1%
State Aid - Prior Years State Aid - Prior Years 8019 0.00 0.00 0.00 Tax Relief Subventions B022 0.00 0.00 0.00 0.00 Timber Yield Tax 8022 0.00 0.00 0.00 0.00 County & District Taxes 8022 0.00 0.00 0.00 0.00 County & District Taxes 8041 0.00 0.00 0.00 0.00 County & District Taxes 8042 0.00 0.00 0.00 0.00 First Years Taxes 8043 0.00 0.00 0.00 0.00 Supplemental Taxes 8044 0.00 0.00 0.00 0.00 Community Redevelopment Process 8044 0.00 0.00 0.00 0.00 Supplemental Taxes 8046 0.00 0.00 0.00 0.00 0.00 Community Redevelopment Flaxes 8048 0.00 0.00 0.00 0.00 Community Redevelopment Flaxes Resident Taxes 8048 0.00 <	Education Protection Account State Aid - Current Year	8012	49,512.00	0.00	49,512.00	51,359.00	0.00	51,359.00	3.7%
Tax Relief Subventions B021	State Aid - Prior Years	8019	0.00	0.00	0.00	00.0	0.00	0.00	0.0%
Time of Yeld Tax B022 0.00 0.00 0.00 County & District Taxes 8029 0.00 0.00 0.00 County & District Taxes 8041 0.00 0.00 0.00 Secured Roll Taxes 8042 0.00 0.00 0.00 Prior Years Taxes 8043 0.00 0.00 0.00 Prior Years Taxes 8044 0.00 0.00 0.00 Education Revenue Augmentation 8045 0.00 0.00 0.00 Education Revenue Augmentation 8046 0.00 0.00 0.00 Community Redevelopment Funds 8046 0.00 0.00 0.00 (SB 617/698/1922) Phantiles and Interest from Deliquent Taxes 8046 0.00 0.00 0.00 Residual Lote Taxes Community Redevelopment Funds 8061 0.00 0.00 0.00 Cher In-Lieu Taxes Cass Granter Residual Lote Transfers 8064 0.00 0.00 0.00 Cher In-Lieu Taxes Loss Granter Residual Lote Transfers 0.00	Tax Relief Subventions Homeowners' Exemptions	8021	00:00	00:00	0.00	0.00	0.00	0.00	0.0%
Country & District Taxes 8029 0.00 0.00 0.00 Country & District Taxes 8041 0.00 0.00 0.00 Unsecured Rolf Taxes 8042 0.00 0.00 0.00 Prior Year Taxes 8043 0.00 0.00 0.00 Supplemental Taxes 8044 0.00 0.00 0.00 Education Revenue Augmentation 8045 0.00 0.00 0.00 Fund (ERAF) Community Reselves/popment Funds 8044 0.00 0.00 0.00 Panalities and interest from Delinquent Taxes 8048 0.00 0.00 0.00 0.00 Royalities and interest from Delinquent Taxes 8048 0.00	Timber Yield Tax	8022	0.00	0.00	0.00	00:0	0.00	0.00	0.0%
County & District Taxes 8041 0.00 0.00 0.00 Secured Roll Taxes 8042 0.00 0.00 0.00 Unscured Roll Taxes 8043 0.00 0.00 0.00 Supplemental Taxes 8044 0.00 0.00 0.00 Supplemental Taxes Fund (ERA±) 8045 0.00 0.00 0.00 Fund (ERA±) Rose in 7894 regoon 8047 0.00 0.00 0.00 Subplemental Taxes Rise in 7894 regoon 0.00 0.00 0.00 0.00 All Delinquent Taxes Blinquent Taxes 8048 0.00 0.00 0.00 Other In-Lieu Taxes Blinquent Taxes 8061 0.00 0.00 0.00 Other In-Lieu Taxes Blookel Lore Taxes 8062 0.00 0.00 0.00 Sublotal LOFF Taxes for Adjustment 8089 0.00 0.00 0.00 0.00 All Other LOFF Transfers All Other LOFF Transfers 0.00 0.00 0.00 0.00 All Other LOF	Other Subventions/In-Lieu Taxes	8029	0.00	0.00	00:0	00'0	0.00	0.00	0.0%
Prior Years' Taxes 8042 0.00 0.00 0.00 Prior Years' Taxes 8043 0.00 0.00 0.00 Supplemental Taxes 8044 0.00 0.00 0.00 Education Revenue Augmentation 8045 0.00 0.00 0.00 Community Redevelopment Funds 8047 0.00 0.00 0.00 (SB 6176894/952) Penalties and interest from 8047 0.00 0.00 0.00 Penalties and interest from Delinquent Taxes Miscellaneous Funds (EC 41604) 8061 0.00 0.00 0.00 Other In-Lieu Taxes Miscellaneous Funds (EC 41604) 8081 0.00 0.00 0.00 Culter Lieu Taxes Sublotal, LCFF Transfers 8089 0.00 0.00 0.00 Sublotal, LCFF Transfers All Other LCFF Transfers 0.00 0.00 0.00 0.00 All Other LCFF Transfers All Other LCFF Transfers 0.00 0.00 0.00 0.00 All Other LCFF Transfers All Other LCFF Transfers 0.00 0.00	County & District Taxes Secured Roll Taxes	8041	00:0	0.00	0.00	0.00	0.00	0.00	0.0%
Prior Years' Taxes 8043 0.00 <td>Unsecured Roll Taxes</td> <td>8042</td> <td>0.00</td> <td>00:00</td> <td>00:0</td> <td>0.00</td> <td>00:00</td> <td>0.00</td> <td>0.0%</td>	Unsecured Roll Taxes	8042	0.00	00:00	00:0	0.00	00:00	0.00	0.0%
Supplemental Taxes 8044 0.00 0.00 0.00 Education Revenue Augmentation Fund Education Revenue Augmentation Found (ERAF) 8045 0.00 0.00 0.00 Community Reduces become in Funds (ERAF) 8047 0.00 0.00 0.00 0.00 Penalties and Interest from Delinquent Taxes 8081 0.00 0.00 0.00 0.00 All Scellaneous Funds (EC 41604) 8081 0.00 0.00 0.00 0.00 Cheer In-Lieu Taxes Royalties and Bonuses 8082 0.00 0.00 0.00 Clore In-Lieu Taxes Less: Non-LCFF 8089 0.00 0.00 0.00 Subloial, LCFF Sources Adjustment 0.00 0.00 0.00 0.00 Lorest Independent Taxes All Other In-Lieu Taxes 0.00 0.00 0.00 0.00 Lore Transfers All Other In-Lieu of Property Taxes 8086 40,573.00 0.00 40,573.00 0.00	Prior Years' Taxes	8043	0.00	00.00	00.0	0.00	00:00	0.00	0.0%
Education Revenue Augmentation Fund (ERAF) 8045 0.00 0.00 0.00 Community Redevelopment Funds (SB 617/699/1992) 8047 0.00 0.00 0.00 Penalties and Interest from Definitional Taxes 8048 0.00 0.00 0.00 Miscellaneous Funds (EC 41604) 8081 0.00 0.00 0.00 Other In-Lieu Taxes Less: Non-LCFF 8089 0.00 0.00 0.00 Cless: Non-LCFF (50%) Adjustment 8089 0.00 0.00 0.00 Subtotal, LCFF Sources Current Year All Other LCFF Transfers - All Other 8089 0.00 0.00 0.00 All Other LCFF Transfers - All Other Schools in Lieu of Property Taxes All Other LCFF Transfers to Charter Schools in Lieu of Property Taxes 8086 40,573.00 46,550	Supplemental Taxes	8044	0.00	00.00	00:0	00:0	0:00	0.00	%0.0
Community Redevelopment Funds S047 0.00 0.00 0.00 (SB 617/6997/992) Penalties and Interest from Delinquent Taxes 8048 0.00 0.00 0.00 Miscellaneous Funds (EC 41604) 8081 0.00 0.00 0.00 0.00 All cyptites and Bonuses 8089 0.00 0.00 0.00 0.00 Cher In-Lieu Taxes 8089 0.00 0.00 285,074.00 286,58 Subtotal: LCFF Transfers Current Year All Other LCFF Transfers 0.00 285,074.00 0.00 Current Year All Other LCFF Transfers All Other LCFF Transfers 0.00 0.00 0.00 Current Year All Other LCFF Transfers All Other CATARAS 0.00 0.00 0.00		8045	00:0	0.00	0.00	0.00	0.00	0.00	0.0%
8048 0.00 0.00 0.00 0.00 0.00 0.00 0.00		8047	00:0	00:00	0.00	0.00	0.00	0.00	0.0%
8081 0.00 0.00 0.00 0.00 8082 8082 0.00 0.00	Penalties and Interest from Delinquent Taxes	8048	00:00	00:0	0.00	0.00	0:00	0.00	0.0%
8082 0.00 0.00 0.00 8089 0.00 0.00 0.00 1000 285,074.00 0.00 285,074.00 1000 8091 0.00 0.00 1000 8091 0.00 0.00 1000 40,573.00 0.00 1000 40,573.00 45,50	Miscellaneous Funds (EC 41604) Royalties and Bonuses	8081	00:0	00.0	0.00	0.00	00:00	0.00	0.0%
1869 0.00 0.00 0.00 285,074.00 286,565 0.00 0.00 286,565 0.00 0.00 0.00 0.00 0.00 0.00 0.00 0	Other In-Lieu Taxes	8082	0.00	0.00	0.00	0.00	0:00	00:00	0.0%
Isfers - 0000 8091 0.00 0.00 285,074.00 286,550 0.00 0.00 0.00 0.00 0.00 0.00 0.00	Less: Non-LCFF (50%) Adjustment	8089	00:0	00.0	0.00	0.00	00:00	0.00	0.0%
OFF Transfers - 0000 8091 0.00 0.00 Transfers - All Other 8091 0.00 0.00 0.00 Transfers - All Other 8096 40,573.00 40,573.00 45,50	Subtotal, LCFF Sources		285,074.00	00:0	285,074.00	286,599.00	0.00	286,599.00	0.5%
All Other 8091 0.00 0.00 0.00 0.00 ls in Lieu of Property Taxes 8096 40,573.00 40,573.00 45,50	JFF Transfers -	8091	0.00		0.00	0.00		0.00	%0.0
ols in Lieu of Property Taxes 8096 40,573.00 0.00 40,573.00 45,50		8091	00.0	0.00	0.00	0.00	0.00	0.00	0.0%
2000	Transfers to Charter Schools in Lieu of Property Taxes	9608	40,573.00	0.00	40,573.00	45,500.00	00:00	45,500.00	12.1%
00.0	Property Taxes Transfers	8097	0.00	0.00	0.00	00.00	0.00	00.00	0.0%

Page 5

Printed: 5/27/2014 12:25 PM

Printed: 5/27/2014 12:25 PM

THE RESIDENCE OF THE PROPERTY		Account to the second s	TO THE RESIDENCE OF THE PROPERTY OF THE PROPER	10-70 m					
		\$	201	2013-14 Estimated Actuals	als		2014-15 Budget		
Description	Resource Codes	Object Codes	Unrestricted (A)	Restricted (B)	Total Fund col. A + B (C)	Unrestricted (D)	Restricted (E)	Total Fund col. D + E	% Diff Column C& F
LCFF/Revenue Limit Transfers - Prior Years		8089	00'0	00.00	00:0	00:0	0.00	0.00	ļ
TOTAL, LCFF SOURCES			325,647.00	00:0	325,647.00	332,099.00	0.00	332,099.00	Wana.
FEDERAL REVENUE			100 mm m						
Maintenance and Operations		8110	00.0	00:0	00:0	00:0	0.00	0.00	0.0%
Special Education Entitlement		8181	0.00	0.00	00:0	0.00	0.00	0.00	0.0%
Special Education Discretionary Grants		8182	0.00	00.00	0.00	0.00	0.00	0.00	0.0%
Child Nutrition Programs		8220	0.00	00.00	0.00	0.00	0.00	0.00	0.0%
Forest Reserve Funds		8260	0.00	0.00	00.0	0.00	0.00	0.00	%0:0
Flood Control Funds		8270	0.00	0.00	0.00	00:0	0.00	0.00	%0.0
Wildlife Reserve Funds		8280	0.00	00.0	0.00	00:0	0.00	0.00	%0.0
FEMA		8281	0.00	00:00	0.00	0.00	0.00	0.00	%0.0
Interagency Contracts Between LEAs		8285	0.00	0.00	0.00	00:00	0.00	0.00	
Pass-Through Revenues from Federal Sources		8287	00.0	00.00	0.00	0.00	00.00	0.00	0:0%
ONCLB: Title I, Part A, Basic Grants Low- Income and Neglected	3010	8290		0.00	0.00		00:0	0.00	%0.0
NCLB: Title I, Part D, Local Delinquent Programs	3025	8290		0.00	00'0		00 0	000	
NCLB: Title II, Part A, Teacher Quality	4035	8290		0.00	0.00		00.0	00.0	
NCLB: Title III, Immigrant Education Program	4201	8290		0.00	0.00		0.00	00.0	

General Eined

Madera County

	And defined to the control of the co		201	2013-14 Estimated Actuals	IIS	THE STREET COMMISSION CONTRACTOR	2014_15 Budget		,
Description	Rocourte Codes	Object	cted	Restricted	Tot Co	Unrestricted	Restricted	Total Fund	% Diff
NCLB: Title III, Limited English Proficient	capoo ao mocas	cones	(b)	(B)	(3)	(a)	(E)	(F)	C&F
(LEP) Student Program	4203	8290		0:00	C		c c		
NCLB: Title V, Part B, Public Charter Schools Grant Program (PCSGP)	4610	8290					0.00	0.00	0.0%
	3011-3020, 3026-			00.0	0.00		00.00	0.00	0.0%
Other No Child Left Behind	5510 5510	8290		00.00	00 0		c c	,	
Vocational and Applied Technology Education	3500-3699	8290		C			0.00	0.00	0.0%
Safe and Drug Free Schools	3700-3799	8290		000	0.00		0.00	0.00	0.0%
All Other Federal Revenue	2010 011			00.00	0.00		0.00	0.00	0.0%
	All Other	9280	0.00	0.00	0.00	00.00	0.00	0.00	0.0%
IOIAL, FEDERAL REVENUE			00.00	00:0	0.00	00.00	000		2000
OTHER STATE REVENUE								0.00	0.0%
Other State Apportionments									
ROC/P Entitlement									
Current Year	6355-6360	8311		0.00	0.00		c		
Prior Years	6355-6360	8319		0.00	000		0.00	0.00	%0.0
Special Education Master Plan		L			000		0.00	0.00	0.0%
Current Year	6500	8311		0.00	0.00		000	C	Č
Prior Years	6500	8319		0.00	00 0			0.00	0.0%
All Other State Apportionments - Current Year	All Other	8311	0.00	00 0	00:0		0.00	0.00	%0.0
All Other State Apportionments - Prior Years	All Other	8319	00 0	00.0	00.0	0.00	0.00	0.00	0.0%
Class Size Reduction, K-3	,	R434		000	00:00	0.00	00:00	0.00	%0.0
Child Nutrition Programs			00.0	0.00	0.00	0.00	00:00	0.00	0.0%
Mandated Costs Reimbursemonts		0250	0.00	0.00	0.00	0.00	00.00	0.00	0.0%
		8220	2,234.00	0.00	2,234.00	2,234.00	0.00	2 234.00	0 0%
Lottery - Unrestricted and Instructional Materials		8560	6,820.00	1,650.00	8,470.00	6,000.00	1.200.00	7 200 00	16.00/
Tax Relief Subventions Restricted Levies - Other								,,200.00	-13.0%
Homeowners' Exemptions		8575	0.00	00.0	C	900			
Other Subventions/In-Lieu Taxes		8576	00:0	000	0000	00.0	00:00	00.00	%0.0
Pass-Through Revenues from					900	00.00	00:0	00.00	0.0%
State Sources		8587	00:00	00.00	0.00	00.0	00 0	G G	č
School Based Coordination Program	7250	8590		0.00	0.00		00.0	0.00	0.0%
After School Education and Safety (ASES)	6010	8590		00 0	000		00.0	000	0.0%
California Dept of Education					00.0		0.00	0.00	%0.0

Page 7

Printed: 5/27/2014 12:25 PM

Abbendanks were were were the security of the state of the state and unsurpressed was an expectation of the state of the s			2013	2013-14 Estimated Actuals	Ils		2014-15 Budget		
		Object	cted	Restricted	<u>5</u> 8	Unrestricted	Restricted	Total Fund	% Diff Column
Describtion	Resource Codes	Codes	€	(8)	(၁)	<u>a</u>	(E)	(F)	C&F
Charter School Facility Grant	6030	8590		00.0	0.00		0.00	0.00	%0.0
Drug/Alcohol/Tobacco Funds	6650, 6690			0.00	0.00		00:0	0.00	0.0%
California Clean Energy Jobs Act	6230	8590		30,950.00	30,950.00		30,000.00	30,000.00	-3.1%
Healthy Start	6240	8590		00.0	0.00		00:00	0.00	0.0%
American Indian Early Childhood Education	7210	8590		0.00	0.00		00:0	0.00	0.0%
Specialized Secondary	7370	8590		00:0	00:0		00:00	0.00	0.0%
School Community Violence Prevention Grant	7391	8590		0.00	0.00		00:00	00.0	%0:0
Quality Education Investment Act	7400	8590		0.00	0.00		00:00	0.00	0.0%
Common Core State Standards Implementation	7405	8590	And the second s	11,254.00	11,254.00		0.00	0.00	-100.0%
All Other State Revenue	All Other	8590	00:0	00.00	00:0	00.0	00:00	0.00	0.0%
TOTAL, OTHER STATE REVENUE			9,054.00	43,854.00	52,908.00	8,234.00	31,200.00	39,434.00	-25.5%

General Fund
Unrestricted and Restricted
Expenditures by Object

		2013-	2013-14 Estimated Actuals	8		2014-15 Budget	A CAMPACTURATE TO STATE OF THE	
Description Resource Codes	Object Codes	Unrestricted (A)	Restricted (B)	Total Fund col. A + B (C)	Unrestricted (D)	Restricted (E)	Total Fund col. D + E (F)	% Diff Column C & F
CERTIFICATED SALARIES				Sales Sa			ACCOUNT OF STATEMENT OF STATEME	
Certificated Teachers' Salaries	1100	165,298.00	0.00	165,298.00	190,900.00	0.00	190,900.00	15.5%
Certificated Pupil Support Salaries	1200	00:00	0.00	00.0	00.00	00:0	00:00	0.0%
Certificated Supervisors' and Administrators' Salaries	1300	3,600.00	0.00	3,600.00	20,400.00	00'0	20,400.00	466.7%
Other Certificated Salaries	1900	00:00	0.00	00.0	00.0	00.0	00:0	0.0%
TOTAL, CERTIFICATED SALARIES		168,898.00	0.00	168,898.00	211,300.00	0.00	211,300.00	25.1%
CLASSIFIED SALARIES								
Classified Instructional Salaries	2100	14,293.00	0.00	14,293.00	16,000.00	0.00	16,000.00	11.9%
Classified Support Salaries	2200	00.00	00.00	0.00	00.00	00:0	0.00	0.0%
Classified Supervisors' and Administrators' Salaries	2300	00.00	0.00	0.00	0.00	0.00	00:00	0.0%
Clerical, Technical and Office Salaries	2400	4,000.00	0.00	4,000.00	0.00	00:00	00:00	-100.0%
Other Classified Salaries	2900	6,000.00	0.00	6,000.00	6,000.00	00:00	6,000.00	0.0%
TOTAL, CLASSIFIED SALARIES		24,293.00	0.00	24,293.00	22,000.00	00:00	22,000.00	-9.4%
& EMPLOYEE BENEFITS								
STRS	3101-3102	21,562.00	0.00	21,562.00	18,125.00	0.00	18,125.00	-15.9%
PERS	3201-3202	00.00	0.00	0.00	00.00	00:00	00:00	0.0%
OASDI/Medicare/Alternative	3301-3302	4,884.00	0.00	4,884.00	4,183.00	00:00	4,183.00	-14.4%
Health and Welfare Benefits	3401-3402	21,369.00	0.00	21,369.00	18,589.00	00:0	18,589.00	-13.0%
Unemployment Insurance	3501-3502	2,469.00	0.00	2,469.00	114.00	00:00	114.00	-95.4%
Workers' Compensation	3601-3602	3,609.00	0.00	3,609.00	4,172.00	00.0	4,172.00	15.6%
OPEB, Allocated	3701-3702	00.00	0.00	0.00	0.00	00.0	00:00	0.0%
OPEB, Active Employees	3751-3752	00:00	00.00	0.00	00.00	00:0	00:0	0.0%
Other Employee Benefits	3901-3902	00.00	0.00	0.00	00.00	00:00	00:0	0.0%
TOTAL, EMPLOYEE BENEFITS		53,893.00	0.00	53,893.00	45,183.00	00:00	45,183.00	-16.2%
BOOKS AND SUPPLIES				et visit et over de la verte en				
Approved Textbooks and Core Curricula Materials	4100	5,000.00	1,000.00	6,000.00	1,000.00	1,200.00	2,200.00	-63.3%
Books and Other Reference Materials	4200	0.00	0.00	0.00	00.00	00:00	00:00	0.0%
Materials and Supplies	4300	23,520.00	6,277.00	29,797.00	13,487.00	10,000.00	23,487.00	-21.2%

Page 11

Printed: 5/27/2014 12:25 PM

		2013	2013-14 Estimated Actuals	8		2014-15 Budget		
Description Resource Codes	Object Codes	Unrestricted (A)	Restricted (B)	Total Fund col. A + B (C)	Unrestricted (D)	Restricted (E)	Total Fund col. D + E (F)	% Diff Column C& F
Noncapitalized Equipment	4400	5,500.00	5,627.00	11,127.00	0.00	00:00	0.00	-100.0%
Food	4700	00:00	00.0	0.00	0.00	0.00	0.00	0.0%
TOTAL, BOOKS AND SUPPLIES		34,020.00	12,904.00	46,924.00	14,487.00	11,200.00	25.687.00	-45.3%
SERVICES AND OTHER OPERATING EXPENDITURES		ather a firm						
Subagreements for Services	5100	0.00	0.00	0.00	0.00	00.0	0.00	0.0%
Travel and Conferences	5200	3,460.00	0.00	3,460.00	2,500.00	0.00	2,500.00	-27.7%
Dues and Memberships	2300	4,450.00	0.00	4,450.00	4,500.00	0.00	4,500.00	1.1%
Insurance	5400 - 5450	1,000.00	0.00	1,000.00	1,000.00	0.00	1,000.00	0.0%
Operations and Housekeeping Services	5500	4,500.00	0.00	4,500.00	3,000.00	0.00	3,000.00	-33.3%
Rentals, Leases, Repairs, and Noncapitalized Improvements	2600	12,000.00	00.0	12,000.00	12,000.00	0.00	12,000.00	0.0%
Transfers of Direct Costs	5710	00.00	0.0	0.00	00:00	0.00	0.00	0.0%
Transfers of Direct Costs - Interfund	2750	00.0	00.0	0.00	00.00	0.00	0.00	0.0%
Professional/Consulting Services and Operating Expenditures	5800	28,837.00	26,308.00	55,145.00	25,363.00	15,000.00	40,363.00	-26.8%
Communications	2900	00.0	0.00	00:0	00.00	0.00	0.00	0.0%
TOTAL, SERVICES AND OTHER OPERATING EXPENDITURES		54,247.00	26,308.00	80,555.00	48,363.00	15,000.00	63,363.00	-21.3%

Printed: 5/27/2014 12:25 PM

General Fund restricted and Restricted expenditures by Object
. 2 5.7

			2013	2013-14 Estimated Actuals	S		2014-15 Budget		
Description	Resource Codes	Object Codes	Unrestricted (A)	Restricted (B)	Total Fund col. A + B (C)	Unrestricted (D)	Restricted (E)	Total Fund col. D + E (F)	% Diff Column
OTHER LOCAL REVENUE									
Other Local Revenue County and District Taxes									
Other Restricted Levies Secured Roll		8615	0.00	00.0	0.00	0.00	0.00	0.00	%0.0
Unsecured Roll		8616	00.00	0.00	00.00	0.00	0.00	0.00	0.0%
Prior Years' Taxes		8617	00:00	0.00	00.00	0.00	00:00	0.00	0.0%
Supplemental Taxes		8618	0.00	0.00	0.00	0.00	00:00	00.00	0.0%
Non-Ad Valorem Taxes Parcel Taxes		8621	0.00	00:00	0.00	0.00	0.00	0.00	0.0%
Other		8622	00.00	0.00	00:00	0.00	00:00	0.00	0.0%
Community Redevelopment Funds Not Subject to LCFF Deduction		8625	0.00	0.00	0.00	00.00	0.00	00'0	0.0%
Penalties and Interest from Delinquent Non-LCFF Taxes		8629	0.00	0.00	0.00	0.00	0.00	00.0	%0.0
Sales Sale of Equipment/Supplies	*	8631	0.00	0.00	0.00	0.00	0.00	00'0	0.0%
Sale of Publications		8632	00.00	0.00	00:00	0.00	0.00	0.00	0.0%
Food Service Sales		8634	00:00	00:0	00:0	0.00	0.00	0.00	0.0%
All Other Sales		8639	00.00	00.0	00:00	0.00	0.00	0.00	0.0%
Leases and Rentals		8650	0.00	0.00	00:00	00:0	00:0	0.00	0.0%
Interest		8660	650.00	0.00	650.00	1,000.00	0.00	1,000.00	53.8%
Net Increase (Decrease) in the Fair Value of Investments		8662	0.00	0.00	0.00	0.00	0.00	0.00	0.0%
Fees and Contracts Adult Education Fees		8671	0.00	0.00	0.00	0.00	00'0	00.00	%0 0
Non-Resident Students		8672	00:00	0.00	0.00	0.00	0.00	0.00	0.0%
Transportation Fees From Individuals		8675	00:00	00:0	00.00	0.00	0.00	0.00	0.0%
Interagency Services		8677	0.00	00.00	00:00	0.00	00:0	0.00	%0.0
Mitigation/Developer Fees		8681	00.00	0.00	00:00	0.00	00.0	0.00	0.0%
All Other Fees and Contracts		8689	00.00	00:00	00:00	0.00	0.00	0.00	%0.0
Other Local Revenue Plus: Misc Funds Non-LCFF			in the total control c						

Page 9

Printed: 5/27/2014 12:25 PM

Unrestricted and Restricted
Expenditures by Object

DESCRIPTION OF THE PROPERTY CONTRACTOR AND ADDRESS OF THE PROPERTY AND ADDRESS OF THE PROPERTY	A TATABAC TO THE CONTRACT OF T		The state of the s	200. 			,		
			201	2013-14 Estimated Actuals	uals		2014-15 Budget		
dangaso				2° (2011), (2017)	Total Fund			Total Fund	94. Diff
Description	Resource Codes	Object Codes	Unrestricted (A)	Restricted (B)	col. A + B (C)	Unrestricted (D)	Restricted (E)	col. D + E	Column
(50%) Adjustment		8691	00:00	00.00	0.00	00.00	00.0	00.0	0.0%
Pass-Through Revenues From Local Sources		8697	000	0.00	0.00	0.00	0.00	0.00	0.0%
All Other Local Revenue		8699	0.00	0.0	0.00	0.00	00.0	0.00	0.0%
Tuition		8710	0.00	0.00	0.00	00:00	00:00	0.00	0.0%
All Other Transfers In		8781-8783	0.00	0.00	0.00	00.00	00:0	00:0	0.0%
Transfers of Apportionments Special Education SELPA Transfers From Districts or Charter Schools	6500	8791		00.00	0.00		0.00	0.00	0.0%
From County Offices	6500	8792	Allegan Pro	0.00	0.00		0.00	0.00	0.0%
From JPAs	6500	8793	Section 2 - 1	0.00	0.00		00'0	0.00	0.0%
ROC/P Transfers From Districts or Charter Schools	6360	8791		00'0	0.00		0.00	00'0	0.0%
From County Offices	6360	8792	11100	00.00	0.00		00:00	00:00	0.0%
From JPAs	6360	8793	2400 mm	0.00	0.00		0.00	00.0	0.0%
Other Transfers of Apportionments Co From Districts or Charter Schools	All Other	8791	00.0	0.00	0.00	0.00	00.0	00:0	0.0%
From County Offices	All Other	8792	0.00	0.00	0.00	00.00	00:00	00.0	0.0%
From JPAs	All Other	8793	0.00	0.00	0.00	00:00	0.00	0.00	0.0%
All Other Transfers in from All Others		8799	0.00	0.00	0.00	00.00	0.00	00:0	0.0%
TOTAL, OTHER LOCAL REVENUE			650.00	0.00	650.00	1,000.00	0.00	1,000.00	53.8%
TOTAL, REVENUES			335,351.00	43,854.00	379,205.00	341,333.00	31,200.00	372,533.00	-1.8%

Printed: 5/27/2014 12:25 PM

General Fund
Unrestricted and Restricted
Expenditures by Object

Madera Unified Madera County

AND THE PROPERTY OF THE PROPER	Witness Control of the Control of th		2013	2013-14 Estimated Actuals	[5		2014-15 Budget		
Description	Resource Codes	Object Codes	Unrestricted (A)	Restricted (B)	Total Fund col. A + B (C)	Unrestricted	Restricted	Total Fund col. D + E	% Diff Column
CAPITAL OUTLAY							/=/		r 8 3
Land		6100	0.00	0.00	0.00	0.00	0.00	00'0	%0 C
Land Improvements		6170	00:00	0.00	0.00	00.0	0.00	0.00	%00
Buildings and Improvements of Buildings		6200	00.0	0.00	0.00	0.00	00:0	00.0	%0.0
Books and Media for New School Libraries or Major Expansion of School Libraries		6300	0.00	0.00	0.00	00:0	00.0	00 0	%00
Equipment		6400	00.0	4,642.00	4,642.00	00.00	5,000.00	5.000.00	7.7%
Equipment Replacement		6500	0.00	0.00	00.0	0.00	0.00	0.00	0.0%
TOTAL, CAPITAL OUTLAY			0.00	4,642.00	4,642.00	0.00	5.000.00	5.000.00	707 7
OTHER OUTGO (excluding Transfers of Indirect Costs)	ct Costs)								
Tuition Tuition for Instruction Under Interdistrict Attendance Agreements		7110	0.00	0.00	0.00	0.00	00.0	C	%0 C
State Special Schools		7130	00.0	0.00	0.00	0.00	00:00	00.0	%0.0
Tuition, Excess Costs, and/or Deficit Payments Payments to Districts or Charler Schools		7141	0.00	00.0	0.00	0.00	0.00	0.00	%0.0
Payments to County Offices		7142	0.00	00:00	0.00	0.00	0.00	0.00	0.0%
Payments to JPAs		7143	00:0	00.00	0.00	0.00	0.00	0.00	0.0%
Transfers of Pass-Through Revenues To Districts or Charter Schools		7211	0.00	0.00	0.00	0.00	0.00	00.0	%00
To County Offices		7212	00.00	00:00	0.00	0.00	00:00	0.00	0.0%
To JPAs		7213	00:00	00:00	0.00	0.00	0.00	0.00	0.0%
Special Education SELPA Transfers of Apportionments To Districts or Charter Schools	onments 6500	7221		0.00	0.00		0.00	00.0	%0.0
To County Offices	6500	7222		00.00	0.00		0.00	0.00	0.0%
To JPAs	6500	7223		00.00	0.00		0.00	0.00	0.0%
ROC/P Transfers of Apportionments To Districts or Charter Schools	6360	7221	·	0.00	0.00		0.00	00.0	0.0%
To County Offices	9360	7222		00:00	0.00		0.00	0.00	0.0%
To JPAs	6360	7223		00.00	0.00		00:0	0.00	0.0%
Other Transfers of Apportionments	All Other	7221-7233	0.00	0.00	00.0	0.00	0.00	0.00	%0:0
All Other Transfers		7281-7283	00:00	00:00	00.00	0.00	00.00	0.00	0.0%

California Dept of Education SACS Financial Reporting Software - 2014.1.0 File: fund-a (Rev 04/28/2014)

Printed: 5/27/2014 12:25 PM

Printed: 5/27/2014 12:25 PM

Madera Unified Madera County

	THE REPORT OF THE PERSON OF TH	201	2013-14 Estimated Actuals	als		2014-15 Budget		
Description Resource Codes	Object Codes	Unrestricted (A)	Restricted (B)	Total Fund col. A + B (C)	Unrestricted (D)	Restricted (E)	Total Fund col. D + E (F)	% Diff Column C& F
All Other Transfers Out to All Others	7299	00.0	00:00	00.0	0.00	0.00	0.00	0.0%
Debt Service - Interest	7438	00.0	0.00	0.00	0.00	0.00	0.00	0.0%
Other Debt Service - Principal	7439	0.00	0.00	0.00	0.00	0.00	0.00	0.0%
TOTAL, OTHER OUTGO (excluding Transfers of Indirect Costs)		0.00	00.00	0.00	00.0	0.00	0.00	0.0%
OTHER OUTGO - TRANSFERS OF INDIRECT COSTS		And the Control of th						
Transfers of Indirect Costs	7310	0.00	00:00	00:0	00:0	0.00	0.00	0.0%
Transfers of Indirect Costs - Interfund	7350	0.00	0.0	0.00	00:00	00.00	0.00	%0.0
TOTAL, OTHER OUTGO - TRANSFERS OF INDIRECT COSTS		0.00	0.00	0.00	0.00	00:00	0.00	0.0%
TOTAL, EXPENDITURES		335,351.00	43,854.00	379,205.00	341,333.00	31,200.00	372,533.00	-1.8%

General Fund
Concestricted and Restricted
Expenditures by Object

Madera Unified Madera County

	apociteitionkom/komponipolikitiokitiakitakitakitakitiokitiokitakitakitakitakitakitakitakitakitakita		2013	2013-14 Estimated Actuals	lls	O 20 COM COMPANY THE PROPERTY AND AND AN ARCHITECTURE OF THE PROPERTY AND ARCHITECTURE OF THE PROPERTY ARCHITECTURE OF THE PROPERTY AND ARCHITECTURE OF THE PROPERTY AND ARCHITECTURE OF THE PROPERTY ARCHITECTURE OF THE PROPERTY ARCH	2014-15 Budget		,
Description	Resource Codes	Object	Unrestricted	Restricted	To Co	Unrestricted	Restricted	Total Fund col. D + E	% Diff Column
INTERFUND TRANSFERS	DOST MATERIAL DE L'ANNO MENTRE DE L'ANNO M		(5)	(9)	2	(0)	(E)	(F)	ر ه ۳
INTERFUND TRANSFERS IN									
From: Special Reserve Fund		8912	0.00	0.00	0.00	0.00	. 00'0	00 0	%00
From: Bond Interest and Redemption Fund		8914	0.00	0:00	00.0	00 0	000		900
Other Authorized Interfund Transfers In		8919	0.00	0.00	0.00	00 0	000	00.0	0.0%
(a) TOTAL, INTERFUND TRANSFERS IN			0.00	0.00	0.00	0.00	00.0	0.00	0.0%
INTERFUND TRANSFERS OUT									25
To: Child Development Fund		7611	0.00	0.00	0.00	0.00	00.00	000	%00
To: Special Reserve Fund		7612	0.00	0.00	0.00	0.00	0.00	0.00	%0.0
To: State School Building Fund/ County School Facilities Fund		7613	0.00	0.00	00:00	0.00	00'0	00 0	%00
To: Cafeteria Fund		7616	0.00	0.00	0.00	0.00	0.00	0.00	%0 0
Other Authorized Interfund Transfers Out		7619	00:00	00:0	0.00	00:0	0.00	0.00	%0 0
(b) TOTAL, INTERFUND TRANSFERS OUT			00:00	00:00	0.00	0.00	0.00	0.00	%0 0
OTHER SOURCES/USES		***************************************		·					200
SOURCES									**************************************
State Apportionments Emergency Apportionments		8931	0.00	00:00	0.00	0.00	00.0	C	%00
Proceeds									
Proceeds from Sale/Lease- Purchase of Land/Buildings		8953	0.00	0.00	0.00	0.00	0.00	00.0	%00
Other Sources					pirki himbo				
Transfers from Funds of Lapsed/Reorganized LEAs		8965	0.00	0.00	0.00	0.00	0.00	00.0	%0°0
Long-Term Debt Proceeds Proceeds from Certificates of Participation		8971	0.00	0.00	0.00	00.00	00 0	000	%0.0
Proceeds from Capital Leases		8972	00:0	00:0	0.00	00:00	0.00	00.0	%0 0
Proceeds from Lease Revenue Bonds		8973	0.00	00:0	0.00	0.00	0.00	00:0	0.0%
All Other Financing Sources		8979	00:00	0.00	0.00	0.00	0.00	00:0	0.0%

Page 15

Printed: 5/27/2014 12:25 PM

California Dept of Education SACS Financial Reporting Software - 2014.1.0 File: fund-a (Rev 04/28/2014)

A THE THE PROPERTY OF THE PROP		handan sametan		and the second					
			201	2013-14 Estimated Actuals	als		2014-15 Budget		
Description	Resource Codes	Object Codes	Unrestricted (A)	Restricted (B)	Total Fund col. A + B (C)	Unrestricted (D)	Restricted (E)	Total Fund col. D + E (F)	% Diff Column
(c) TOTAL, SOURCES			00.0	0.00	0.00	0.00	0.00	0.00	0.0%
USES			**************************************	Pida e C.L. e cuarren					
Transfers of Funds from Lapsed/Reorganized LEAs		7651	0.00	0.00	0.00	0.00	00'0	00'0	%0.0
All Other Financing Uses		6692	0.00	0.00	0.00	0.00	0.00	0.00	%0.0
(d) TOTAL, USES			0.00	0.00	0.00	00.00	0.00	00:00	%0.0
CONTRIBUTIONS			***************************************	Scharfelander Scharfelander	Patrician in the Control				
Contributions from Unrestricted Revenues		8980	0.00	0.00	00:0	0.00	0.00	0.00	0:0%
Contributions from Restricted Revenues		8990	0.00	0.00	0.00	0.00	0.00	00:00	0.0%
(e) TOTAL, CONTRIBUTIONS			0.00	00:0	00.0	00.00	0.00	0.00	0.0%
TOTAL, OTHER FINANCING SOURCES/USES	ø					S	o c	o o	700 0

Printed: 5/27/2014 12:25 PM

Pa	rt III -	Indirect Cost Rate Calculation (Funds 01, 09, and 62, unless indicated otherwise)	tani keluah kanda salanga tang ang ang ang ang ang ang ang ang ang
A.	Ind	lirect Costs	
		Other General Administration, less portion charged to restricted resources or specific goals	
		(Functions 7200-7600, objects 1000-5999, minus Line B9)	19,343.00
	2.	Centralized Data Processing, less portion charged to restricted resources or specific goals	101010.
		(Function 7700, objects 1000-5999, minus Line B10)	0.00
	3.	External Financial Audit - Single Audit (Function 7190, resources 0000-1999,	
		goals 0000 and 9000, objects 5000-5999)	0.00
	4.	Staff Relations and Negotiations (Function 7120, resources 0000-1999,	
		goals 0000 and 9000, objects 1000-5999)	0.00
	5.	Plant Maintenance and Operations (portion relating to general administrative offices only)	
		(Functions 8100-8400, objects 1000-5999 except 5100, times Part I, Line C)	1,291.38
	6.	Facilities Rents and Leases (portion relating to general administrative offices only)	
	7	(Function 8700, resources 0000-1999, objects 1000-5999 except 5100, times Part I, Line C)	0.00
	1.	Adjustment for Employment Separation Costs a. Plus: Normal Separation Costs (Part II, Line A)	0.00
		b. Less: Abnormal or Mass Separation Costs (Part II, Line B)	0.00
	8.	Total Indirect Costs (Lines A1 through A7a, minus Line A7b)	20,634.38
	9.	Carry-Forward Adjustment (Part IV, Line F)	0.00
	10.	Total Adjusted Indirect Costs (Line A8 plus Line A9)	20,634.38
В.	Bas	se Costs	
	1.	Instruction (Functions 1000-1999, objects 1000-5999 except 5100)	285,383.00
	2.	Instruction-Related Services (Functions 2000-2999, objects 1000-5999 except 5100)	22,008.00
	3.	Pupil Services (Functions 3000-3999, objects 1000-5999 except 5100)	0.00
	4.	Ancillary Services (Functions 4000-4999, objects 1000-5999 except 5100)	0.00
	5.	Community Services (Functions 5000-5999, objects 1000-5999 except 5100)	0.00
	6.	Enterprise (Function 6000, objects 1000-5999 except 5100)	0.00
	7.	Board and Superintendent (Functions 7100-7180, objects 1000-5999,	
	0	minus Part III, Line A4)	0.00
	8.	External Financial Audit - Single Audit and Other (Functions 7190-7191, objects 5000-5999, minus Part III, Line A3)	
	9.	Other General Administration (portion charged to restricted resources or specific goals only)	0.00
	J .	(Functions 7200-7600, resources 2000-9999, objects 1000-5999; Functions 7200-7600,	
		resources 0000-1999, all goals except 0000 and 9000, objects 1000-5999)	0.00
	10.	Centralized Data Processing (portion charged to restricted resources or specific goals only)	0.00
		(Function 7700, resources 2000-9999, objects 1000-5999; Function 7700, resources 0000-1999, all goals	
		except 0000 and 9000, objects 1000-5999)	0.00
	11.	Plant Maintenance and Operations (all except portion relating to general administrative offices)	
		(Functions 8100-8400, objects 1000-5999 except 5100, minus Part III, Line A5)	46,537.62
	12.	Facilities Rents and Leases (all except portion relating to general administrative offices)	
	40	(Function 8700, objects 1000-5999 except 5100, minus Part III, Line A6)	0.00
	13.	Adjustment for Employment Separation Costs a. Less: Normal Separation Costs (Part II, Line A)	
		b. Plus: Abnormal or Mass Separation Costs (Part II, Line B)	0.00
	14.	Adult Education (Fund 11, functions 1000-6999, 8100-8400, and 8700, objects 1000-5999 except 5100)	0.00
	15.	Child Development (Fund 12, functions 1000-6999, 8100-8400, and 8700, objects 1000-5999 except 5100)	0.00
	16.	Cafeteria (Funds 13 and 61, functions 1000-6999, 8100-8400, and 8700, objects 1000-5999 except 5100)	0.00
	17.	Foundation (Funds 19 and 57, functions 1000-6999, 8100-8400, and 8700, objects 1000-5999 except 5100)	0.00
	18.	Total Base Costs (Lines B1 through B12 and Lines B13b through B17, minus Line B13a)	353,928.62
C.	Strai	ght Indirect Cost Percentage Before Carry-Forward Adjustment	
		information only - not for use when claiming/recovering indirect costs)	
		e A8 divided by Line B18)	5.83%
D.	Preli	minary Proposed Indirect Cost Rate	
		final approved fixed-with-carry-forward rate for use in 2015-16 see www.cde.ca.gov/fg/ac/ic)	
		A10 divided by Line B18)	5.83%
	lana esta esta esta esta esta esta esta est		

Part IV - Carry-forward Adjustment

The carry-forward adjustment is an after-the-fact adjustment for the difference between indirect costs recoverable using the indirect cost rate approved for use in a given year, and the actual indirect costs incurred in that year. The carry-forward adjustment eliminates the need for LEAs to file amended federal reports when their actual indirect costs vary from the estimated indirect costs on which the approved rate was based.

Where the ratio of indirect costs incurred in the current year is less than the estimated ratio of indirect costs on which the approved rate for use in the current year was based, the carry-forward adjustment is limited by using either the approved rate times current year base costs, or the highest rate actually used to recover costs from any program times current year base costs, if the highest rate used was less than the approved rate. Rates used to recover costs from programs are displayed in Exhibit A.

A.	Indirect o	costs incurred in the current year (Part III, Line A8)	20,634.38
B.	Carry-for	ward adjustment from prior year(s)	
·····	1. Carry	y-forward adjustment from the second prior year	4,505.25
	2. Carry	y-forward adjustment amount deferred from prior year(s), if any	0.00
C.	Carry-for	ward adjustment for under- or over-recovery in the current year	
	1. Unde	er-recovery: Part III, Line A8, plus carry-forward adjustment from prior years, minus (approved indirect rate (8.23%) times Part III, Line B18); zero if negative	0.00
ng Natural natural ang Salan	(appı	recovery: Part III, Line A8, plus carry-forward adjustment from prior years, minus the lesser of roved indirect cost rate (8.23%) times Part III, Line B18) or (the highest rate used to	
	reco/	ver costs from any program (0%) times Part III, Line B18); zero if positive	0.00
D.	Prelimina	rry carry-forward adjustment (Line C1 or C2)	0.00
E. ,	Optional	allocation of negative carry-forward adjustment over more than one year	
	the LEA of the carry-	negative carry-forward adjustment causes the proposed approved rate to fall below zero or would reduce to could recover indirect costs to such an extent that it would cause the LEA significant fiscal harm, the LEA reforward adjustment be allocated over more than one year. Where allocation of a negative carry-forward adjustment be allocated over more than one year. Where allocation of a negative carry-forward adjustment be allocated over more than one year. Where allocation of a negative carry-forward adjustment be allocated over more than one year.	nay request that diustment over more
	Option 1.	Preliminary proposed approved rate (Part III, Line D) if entire negative carry-forward adjustment is applied to the current year calculation:	not applicable
	Option 2.	Preliminary proposed approved rate (Part III, Line D) if one-half of negative carry-forward adjustment is applied to the current year calculation and the remainder is deferred to one or more future years:	not applicable
	Option 3.	Preliminary proposed approved rate (Part III, Line D) if one-third of negative carry-forward adjustment is applied to the current year calculation and the remainder is deferred to one or more future years:	not applicable
	LEA reque	est for Option 1, Option 2, or Option 3	
			1
F.	Carry-ford Option 2 o	vard adjustment used in Part III, Line A9 (Line D minus amount deferred if or Option 3 is selected)	0.00

20 65243 0118950 Form CASH

	185 553 00								G. ENDING CASH, PLUS CASH ACCRUALS AND ADJUSTMENTS
				162,553.00	186,005.00	182,768.00	181,845.00		F. ENDING CASH (A + E)
0.00	0.00	0.00	3,000.00	(23,452.00)	3,237.00	923.00	(13,910.00)		(B - C + D)
	0.00	0,00	0.00	1,050.00	1,050.00	1,150.00	1,100.00		TRANSACTIONS E. NET INCREASE/DECREASE
	0.00							9910	Suspense Clearing TOTAL BALANCE SHEET
	34,800.00	0.00	0.00	(1,050.00)	(1,050.00)	(1,150.00)	(1,100.00)		SUBTOTAL LIABILITIES Nonoperating
	0.00							9650	Deferred Revenues
	0.00							9640	Current Loans
	34,800.00			(1,050.00)	(1,050.00)	(1,150.00)	(1,100.00)	9500-9599	Accounts Payable
	34,800.00	0.00	0.00	0.00	0.00	0.00	0.00		Liabilities
	0.00							9340	Other Current Assets
	0.00							9330	Prepaid Expenditures
	0.00							9320	Stores
	34,800.00							9310	Due From Other Funds
	0.00							9111-9199	Cash Not in Treasury
	in the second								D. BALANCE SHEET TRANSACTIONS
372 533 00	372 533 00	0.00	0.00	50,928.00	29,763.00	29,843.00	32,843.00		TOTAL DISBURSEMENTS
0.00	0.00							7630-7699	All Other Financing Uses
0.00	0.00							7600 7630	Interfind Transfers Out
5,000.00	5,000.00							6000-6599	Capital Outlay
63,36	63,363.00			23,363.00	2,200.00	2,280.00	5,280.00	5000-5999	Services
25,68	25,687.00			2,337.00	2,335.00	2,335.00	2,335.00	4000-4999	Books and Supplies
45 18	45.183.00			4,068.00	4,064.00	4,064.00	4,064.00	3000-3999	Employee Benefits
22 00	22,000,00			1,950.00	1,955.00	1,955.00	1,955.00	2000-2999	Classified Salaries
211 30	211.300.00			19,210.00	19,209.00	19,209.00	19,209.00	1000-1999	C. DISBURSEMENTS Certificated Salaries
372,533.00	372,533.00	0.00	3,000.00	26,426.00	31,950.00	29,616.00	17,833.00		TOTAL RECEIPTS
	0.00							8930-8979	All Other Financing Sources
0.00	0.00			700.00				8910-8929	Interfund Transfers in
39,434.00	39,434.00			400 00	4,004.00	4,500.00	200.00	8600-8799	Other Local Revenue
20 40	0.00				4 834 00	2 500 00		8300-8599	Other State Revenue
45,500.00	45,500.00		3,000.00	1,583.00	1,683.00	1,683.00	2,200.00	8080-8099	riscellaneous rungs
0.00	0.00							8020-8079	Property Taxes
286,599.00	286,599.00			24,443.00	25,433.00	25,433.00	15,433.00	8010-8019	<u>두</u>
				186,005.00	182,768.00	181,845.00	195,755.00		A. BEGINNING CASH B. RECEIPTS
								JUNE	ESTIMATES THROUGH THE MONTH OF
BUDGET	TOTAL	Adjustments	Accruals	June	May	April	March	Object	
		er-constant							

188

Salifornia Dept of Education SACS Financial Reporting Software - 2014.1.0 File: cashi (Rev 08/14/2013)

Part I	- General	Administrative	Share of F	Plant Services	Costs
--------	-----------	----------------	------------	----------------	-------

California's indirect cost plan allows that the general administrative costs in the indirect cost pool may include that portion of plant services costs (maintenance and operations costs and facilities rents and leases costs) attributable to the general administrative offices. The calculation of the plant services costs attributed to general administration and included in the pool is standardized and automated using the percentage of salaries and benefits relating to general administration as proxy for the percentage of square footage occupied by general administration.

A. Salaries and Benefits - Other General Administration and Centralized Data Processing

1.	Salaries and benefits paid through payroll (Funds 01, 09, and 62, objects 1000-3999 except 3701-3702)
	(Functions 7200-7700, goals 0000 and 9000)

6,503.00

- 2. Contracted general administrative positions not paid through payroll
 - a. Enter the costs, if any, of general administrative positions performing services ON SITE but paid through a contract, rather than through payroll, in functions 7200-7700, goals 0000 and 9000, Object 5800.
 - b. If an amount is entered on Line A2a, provide the title, duties, and approximate FTE of each general administrative position paid through a contract. Retain supporting documentation in case of audit.

3. Salaries and Benefits - All Other Activities

 Salaries and benefits paid through payroll (Funds 01, 09, and 62, objects 1000-3999 except 3701-3702) (Functions 1000-6999, 7100-7180, & 8100-8400; Functions 7200-7700, all goals except 0000 & 9000)

240,581.00

C. Percentage of Plant Services Costs Attributable to General Administration

(Line A1 plus Line A2a, divided by Line B1; zero if negative) (See Part III, Lines A5 and A6)

2.70%

Part II - Adjustments for Employment Separation Costs

When an employee separates from service, the local educational agency (LEA) may incur costs associated with the separation in addition to the employee's regular salary and benefits for the final pay period. These additional costs can be categorized as "normal" or "abnormal or mass" separation costs.

Normal separation costs include items such as pay for accumulated unused leave or routine severance pay authorized by governing board policy. Normal separation costs are not allowable as direct costs to federal programs, but are allowable as indirect costs. State programs may have similar restrictions. Where federal or state program guidelines required that the LEA charge an employee's normal separation costs to an unrestricted resource rather than to the restricted program in which the employee worked, the LEA may identify and enter these costs on Line A for inclusion in the indirect cost pool.

Abnormal or mass separation costs are those costs resulting from actions taken by an LEA to influence employees to terminate their employment earlier than they normally would have. Abnormal or mass separation costs include retirement incentives such as a Golden Handshake or severance packages negotiated to effect termination. Abnormal or mass separation costs may not be charged to federal programs as either direct costs or indirect costs. Where an LEA paid abnormal or mass separation costs on behalf of positions in general administrative functions included in the indirect cost pool, the LEA must identify and enter these costs on Line B for exclusion from the pool.

A. Normal Separation Costs (optional)

Enter any normal separation costs paid on behalf of employees of restricted state or federal programs that were charged to an unrestricted resource (0000-1999) in funds 01, 09, and 62 with functions 1000-6999 or 8100-8400 rather than to the restricted program. These costs will be moved in Part III from base costs to the indirect cost pool.

Retain supporting documentation.

B. Abnormal or Mass Separation Costs (required)

Enter any abnormal or mass separation costs paid on behalf of general administrative positions charged to unrestricted resources (0000-1999) in funds 01, 09, and 62 with functions 7200-7700. These costs will be moved in Part III from the indirect cost pool to base costs. If none, enter zero.

0	0	(

Description	Object Codes	Lottery: Unrestricted (Resource 1100)	Transferred to Other Resources for Expenditure	Lottery: Instructional Materials (Resource 6300)*	Totals
A. AMOUNT AVAILABLE FOR THIS FISC.	······································	(Accounted 1100)	Experientare	(resource 0500)	iotais
Adjusted Beginning Fund Balance	9791-9795	3,485.24		2,290.29	5,775.53
2. State Lottery Revenue	8560	6,820.00		1,650.00	8,470.00
3. Other Local Revenue	8600-8799	0.00		0.00	0.00
4. Transfers from Funds of				0.00	0.00
Lapsed/Reorganized Districts	8965	0.00		0.00	0.00
Contributions from Unrestricted		·		11 14 14	
Resources (Total must be zero)	8980	0.00			0.00
6. Total Available					
(Sum Lines A1 through A5)		10,305.24	0.00	3,940.29	14,245.53
3. EXPENDITURES AND OTHER FINANC	ING USES			400	
Certificated Salaries	1000-1999	0.00			0.00
Classified Salaries	2000-2999	0.00		-	0.00 0.00
3. Employee Benefits	3000-3999	0.00		-	0.00
4. Books and Supplies	4000-4999	6,820.00		1,650.00	8,470.00
5. a. Services and Other Operating		3,020.00		1,000.00	0,470.00
Expenditures (Resource 1100)	5000-5999	0.00			0.00
 b. Services and Other Operating Expenditures (Resource 6300) 	5000-5999, except 5100, 5710, 5800				
c. Duplicating Costs for Instructional Materials (Resource 6300)	5100, 5710, 5800				
6. Capital Outlay	6000-6999	0.00			0.00
7. Tuition	7100-7199	0.00			0.00
8. Interagency Transfers Out a. To Other Districts, County Offices, and Charter Schools b. To JPAs and All Others	7211,7212,7221, 7222,7281,7282	0.00			0.00
	7213,7223, 7283,7299	0.00			0.00
Transfers of Indirect Costs	7300-7399				
10. Debt Service	7400-7499	0.00			0.00
11. All Other Financing Uses	7630-7699	0.00			0.00
12. Total Expenditures and Other Financin	g Uses				
(Sum Lines B1 through B11)		6,820.00	0.00	1,650.00	8,470.00
C. ENDING BALANCE (Must equal Line A6 minus Line B12) D. COMMENTS:	979Z	3,485.24	0.00	2,290.29	5,775.53

Data from this report will be used to prepare a report to the Legislature as required by Control Section 24.60 of the Budget Act.

*Pursuant to Government Code Section 8880.4(a)(2) and the definition in Education Code Section 60010(h), Resource 6300 funds are to be used for the purchase of instructional materials only. Any amounts in the shaded cells of this column should be reviewed for appropriateness.

Sherman Thomas Charter High Madera Unified Madera County

July 1 Budget (Single Adoption) 2013-14 Estimated Actuals No Child Left Behind Maintenance of Effort Expenditures

20 65243 0118950 Form NCMOE

5	Section II - Expenditures Per ADA		2013-14 Annual ADA/ Exps. Per ADA
1	A. Average Daily Attendance		
	(Form A, Annual ADA column, Line C4)		45.00
E	Charter school ADA adjustments (From Section IV)		0.00
	C. Adjusted total ADA (Lines A plus B)		45.00
<u></u>	D. Expenditures per ADA (Line I.G divided by Line II.C)		8,323.62
S	Section III - MOE Calculation (For data collection only. Final		
	letermination will be done by CDE)	Total	Per ADA
,	 Base expenditures (Preloaded expenditures from prior year official CDE MOE Calculation) (Note: If the prior year MOE was not met, CDE has adjusted the prior year base to 90 percent of the preceding prior year amount rather than the actual prior year expenditure amount.) 		
	•	325,977.16	6,150.51
	 Adjustment to base expenditure and expenditure per ADA amounts for LEAs failing prior year MOE calculation (From Section V) 	0.00	0.00
9006-0-0-0-0	2. Total adjusted base expenditure amounts (Line A plus Line A.1)	325,977.16	6,150.51
E	Required effort (Line A.2 times 90%)	293,379.44	5,535.46
c	Current year expenditures (Line I.G and Line II.D)	374,563.00	8,323.62
	MOE deficiency amount, if any (Line B minus Line C)	ses roes was in	to the control of the
A Batch	(If negative, then zero)	0.00	0.00
E	MOE determination (If one or both of the amounts in line D are zero, the MOE requirement is met; if both amounts are positive, the MOE requirement is not met. If either column in Line A.2 or Line C equals zero, the MOE calculation is incomplete.)	MOE	Met
F	. MOE deficiency percentage, if MOE not met; otherwise, zero (Line D divided by Line B) (Funding under NCLB covered programs in FY 2015-16 may		
	be reduced by the lower of the two percentages)	0.00%	0.00%

July 1 Budget (Single Adoption) 2013-14 Estimated Actuals No Child Left Behind Maintenance of Effort Expenditures

20 65243 0118950 Form NCMOE

SECTION IV - Detail of Charter School Adjustments (used in S	Expenditure	
Charter School Name/Reason for Adjustment	Adjustment	ADA Adjustment
·		
		·
Total charter school adjustments	1	
Total charter school adjustments	0.00	0.00
		0.00
SECTION V - Detail of Adjustments to Base Expenditures (used	in Section III, Line A.1)	
SECTION V - Detail of Adjustments to Base Expenditures (used	in Section III, Line A.1)	0.00 Expenditures Per ADA
SECTION V - Detail of Adjustments to Base Expenditures (used	in Section III, Line A.1)	Expenditures
SECTION V - Detail of Adjustments to Base Expenditures (used	in Section III, Line A.1)	Expenditures
SECTION V - Detail of Adjustments to Base Expenditures (used	in Section III, Line A.1)	Expenditures
SECTION V - Detail of Adjustments to Base Expenditures (used	in Section III, Line A.1)	Expenditures
SECTION V - Detail of Adjustments to Base Expenditures (used	in Section III, Line A.1)	Expenditures
SECTION V - Detail of Adjustments to Base Expenditures (used	in Section III, Line A.1)	Expenditures
SECTION V - Detail of Adjustments to Base Expenditures (used	in Section III, Line A.1)	Expenditures
SECTION V - Detail of Adjustments to Base Expenditures (used	in Section III, Line A.1)	Expenditures
SECTION V - Detail of Adjustments to Base Expenditures (used	in Section III, Line A.1)	Expenditures
SECTION V - Detail of Adjustments to Base Expenditures (used	in Section III, Line A.1)	Expenditures
SECTION V - Detail of Adjustments to Base Expenditures (used	in Section III, Line A.1)	Expenditures
SECTION V - Detail of Adjustments to Base Expenditures (used	in Section III, Line A.1)	Expenditures
SECTION V - Detail of Adjustments to Base Expenditures (used	in Section III, Line A.1)	Expenditures
SECTION V - Detail of Adjustments to Base Expenditures (used	in Section III, Line A.1)	Expenditures
SECTION V - Detail of Adjustments to Base Expenditures (used	in Section III, Line A.1)	Expenditures
SECTION V - Detail of Adjustments to Base Expenditures (used Description of Adjustments	in Section III, Line A.1)	Expenditures

July 1 Budget (Single Adoption) 2013-14 Estimated Actuals No Child Left Behind Maintenance of Effort Expenditures

20 65243 0118950 Form NCMOE

Printed: 5/27/2014 1:20 PM

	Fur	nds 01, 09, an	d 62	2013-14
Section I - Expenditures	Goals	Functions	Objects	Expenditures
A. Total state, federal, and local expenditures (all resources)	All	All	1000-7999	379,205.00
B. Less all federal expenditures not allowed for MOE (Resources 3000-5999, except 3385)	All	All	1000-7999	0.00
C. Less state and local expenditures not allowed for MOE: (All resources, except federal as identified in Line B) 1. Community Services	All	5000-5999	1000-7999	0.00
2. Capital Outlay	All except 7100-7199	All except 5000-5999	6000-6999	4,642.00
3. Debt Service	All	9100	5400-5450, 5800, 7430- 7439	0.00
4. Other Transfers Out	All	9200	7200-7299	0.00
5. Interfund Transfers Out	All	9300	7600-7629	0.00
		9100	7699	
6. All Other Financing Uses	All	9200	7651	0.00
7. Nonagency	7100-7199	All except 5000-5999, 9000-9999	1000-7999	0.00
 Tuition (Revenue, in lieu of expenditures, to approximate costs of services for which tuition is received) 	All	All	8710	0.00
Supplemental expenditures made as a result of a Presidentially declared disaster		entered. Must i s in lines B, C D2.		maner et samerte der tas am gener tall sis stades et stades et am et det stades et e
Total state and local expenditures not allowed for MOE calculation (Sum lines C1 through C9)				4,642.00
(and an angle of			1000-7143,	4,042.00
 D. Plus additional MOE expenditures: 1. Expenditures to cover deficits for food services (Funds 13 and 61) (If negative, then zero) 	All	All	7300-7439 minus 8000-8699	0.00
2. Expenditures to cover deficits for student body activities		ntered. Must r tures in lines A		
E. Total expenditures before adjustments (Line A minus lines B and C10, plus lines D1 and D2)				374,563.00
F. Charter school expenditure adjustments (From Section IV)				0.00
G. Total expenditures subject to MOE (Line E plus Line F)				374,563.00

SACS2014 Financial Reporting Software - 2014.1.0 5/27/2014 1:23:10 PM

20-65243-0118950

July 1 Budget (Single Adoption) 2014-15 Budget Technical Review Checks

Sherman Thomas Charter High Madera Unified

Madera County

Following is a chart of the various types of technical review checks and related requirements:

- F Fatal (Data must be corrected; an explanation is not allowed)
- W/WC Warning/Warning with Calculation (If data are not correct, correct the data; if data are correct an explanation is required)
- Informational (If data are not correct, correct the data; if data are correct an explanation is optional, but encouraged)

IMPORT CHECKS

CHECKFUND - (F) - All FUND codes must be valid. PASSED

CHK-FUND09-ACTIVITY - (F) - There is no activity in Fund 09. PASSED

CHECKRESOURCE - (W) - All RESOURCE codes must be valid. PASSED

CHK-RS-LOCAL-DEFINED - (F) - All locally defined resource codes must roll up to a CDE defined resource code. PASSED

CHECKGOAL - (F) - All GOAL codes must be valid. PASSED

CHECKFUNCTION - (F) - All FUNCTION codes must be valid. PASSED

CHECKOBJECT - (F) - All OBJECT codes must be valid. PASSED

CHK-FUNDxOBJECT - (F) - All FUND and OBJECT account code combinations must be valid. PASSED

CHK-FUNDxGOAL - (W) - All FUND and GOAL account code combinations should be valid. PASSED

CHK-FUNDxFUNCTION-A - (W) - All FUND (funds 01 through 12, 19, 57, 62, and 73) and FUNCTION account code combinations should be valid. PASSED

CHK-FUNDxFUNCTION-B - (F) - All FUND (all funds except for 01 through 12, 19, 57, 62, and 73) and FUNCTION account code combinations must be valid. PASSED

CHK-RESOURCExOBJECTA - (W) - All RESOURCE and OBJECT (objects 8000 through 9999, except for 9791, 9793, and 9795) account code combinations should be valid.

PASSED

CHK-RESOURCExOBJECTB - (0) - All RESOURCE and OBJECT (objects 9791, 9793, and 9795) account code combinations should be valid.

PASSED

CHK-FUNCTIONxOBJECT - (F) - All FUNCTION and OBJECT account code combinations must be valid. PASSED

CHK-GOALxFUNCTION-A - (F) - Goal and function account code combinations (all goals with expenditure objects 1000-7999 in functions 1000-1999 and 4000-5999) must be valid. NOTE: Functions not included in the GOALxFUNCTION table (0000, 2000-3999, 6000-6999, 7100-7199, 7210, 8000-8999) are not checked and will pass the TRC.

CHK-GOALxFUNCTION-B - (F) - General administration costs (functions 7200-7999, except 7210) must be direct-charged to an Undistributed, Nonagency, or County Services to Districts goal (Goal 0000, 7100-7199, or 8600-8699). PASSED

SPECIAL-ED-GOAL - (F) - Special Education revenue and expenditure transactions (resources 3300-3405, 6500-6540, and 7240, objects 1000-8999) must be coded to a Special Education 5000 goal or to Goal 7110, Nonagency-Educational. This technical review check excludes Early Intervening Services resources 3312, 3318, 3322, 3329, 3332, and 3334.

GENERAL LEDGER CHECKS

INTERFD-DIR-COST - (F) - Transfers of Direct Costs - Interfund (Object 5750) must net to zero for all funds.

PASSED

INTERFD-INDIRECT - (F) - Transfers of Indirect Costs - Interfund (Object 7350) must net to zero for all funds.

PASSED

INTERFD-INDIRECT-FN - (F) - Transfers of Indirect Costs - Interfund (Object 7350) must net to zero by function.

PASSED

INTERFD-IN-OUT - (F) - Interfund Transfers In (objects 8910-8929) must equal Interfund Transfers Out (objects 7610-7629).

PASSED

LCFF-TRANSFER - (F) - LCFF Transfers (objects 8091 and 8099) must net to zero, individually.

PASSED

INTRAFD-DIR-COST - (F) - Transfers of Direct Costs (Object 5710) must net to zero by fund.

PASSED

INTRAFD-INDIRECT - (F) - Transfers of Indirect Costs (Object 7310) must net to zero by fund.

PASSED

INTRAFD-INDIRECT-FN - (F) - Transfers of Indirect Costs (Object 7310) must net to zero by function. PASSED

CONTRIB-UNREST-REV - (F) - Contributions from Unrestricted Revenues (Object 8980) must net to zero by fund. PASSED

CONTRIB-RESTR-REV - (F) - Contributions from Restricted Revenues (Object 8990) must net to zero by fund.

PASSED

RESTR-BAL-TRANSFER - (F) - Transfers of Restricted Balances (Object 8997) must net to zero.

PASSED

EPA-CONTRIB - (F) - There should be no contributions (objects 8980-8999) to the Education Protection Account (Resource 1400).

PASSED

LOTTERY-CONTRIB - (F) - There should be no contributions (objects 8980-8999) to the lottery (resources 1100 and 6300) or from the Lottery: Instructional Materials (Resource 6300).

PASSED

PASS-THRU-REV=EXP - (W) - Pass-through revenues from all sources (objects 8287, 8587, and 8697) should equal transfers of pass-through revenues to other agencies (objects 7211 through 7213, plus 7299 for resources 3327 and 3328), by resource.

PASSED

SE-PASS-THRU-REVENUE - (W) - Transfers of special education pass-through revenues are not reported in the general fund for the Administrative Unit of a Special Education Local Plan Area.

PASSED

EXCESS-ASSIGN-REU - (F) - Amounts reported in Other Assignments (Object 9780) and/or Reserve for Economic Uncertainties (REU) (Object 9789) should not create a negative amount in Unassigned/Unappropriated (Object 9790) by fund and resource (for all funds except funds 61 through 73).

PASSED

UNASSIGNED-NEGATIVE - (F) - Unassigned/Unappropriated balance (Object 9790) must be zero or negative, by resource, in all funds except the general fund and funds 61 through 73.

PASSED

UNR-NET-POSITION-NEG - (F) - Unrestricted Net Position (Object 9790), in restricted resources, must be zero or negative, by resource, in funds 61 through 73.

PASSED

RS-NET-POSITION-ZERO - (F) - Restricted Net Position (Object 9797), in unrestricted resources, must be zero, by resource, in funds 61 through 73.

PASSED

EFB-POSITIVE - (W) - All ending fund balances (Object 979Z) should be positive by resource, by fund.

PASSED

OBJ-POSITIVE - (W) - All applicable objects should have a positive balance by resource, by fund. PASSED

REV-POSITIVE - (W) - Revenue amounts exclusive of contributions (objects 8000-8979) should be positive by resource, by fund.

PASSED

EXP-POSITIVE - (W) - Expenditure amounts (objects 1000-7999) should be positive by function, resource, and fund.

PASSED

CEFB-POSITIVE - (F) - Components of Ending Fund Balance/Net Position (objects 9700-9789, 9796, and 9797) must be positive individually by resource, by fund.

PASSED

SUPPLEMENTAL CHECKS

EXPORT CHECKS

CHK-UNBALANCED-A - (W) - Unbalanced and/or incomplete data in any of the forms should be corrected before an official export is completed. PASSED

CHK-UNBALANCED-B - (F) - Unbalanced and/or incomplete data in any of the forms must be corrected before an official export can be completed. PASSED

CHK-DEPENDENCY - (F) - If data have changed that affect other forms, the affected forms must be opened and saved.

PASSED

SACS2014 Financial Reporting Software - 2014.1.0	
20-65243-0118950-Sherman Thomas Charter High-J	ulv 1 Budget (Single Adoption) 2014-15 Budget
5/27/2014 1:23:10 PM	- y anger (emgler teoption) 20 17 70 Bauget

Checks Completed.

		Data Supplied Fo			
Form	Description	2013-14	2014-15		
		Estimated	Budget		
		Actuals			
01	General Fund/County School Service Fund	GS	GS		
11	Adult Education Fund		- 65		
12	Child Development Fund				
13	Cafeteria Special Revenue Fund				
14	Deferred Maintenance Fund				
15	Pupil Transportation Equipment Fund				
17	Special Reserve Fund for Other Than Capital Outlay Projects				
18	School Bus Emissions Reduction Fund				
19	Foundation Special Revenue Fund				
20	Special Reserve Fund for Postemployment Benefits				
21	Building Fund				
25	Capital Facilities Fund				
30	State School Building Lease-Purchase Fund				
35	County School Facilities Fund				
40	Special Reserve Fund for Capital Outlay Projects				
49	Capital Project Fund for Blended Component Units				
51	Bond Interest and Redemption Fund				
52	Debt Service Fund for Blended Component Units				
53	Tax Override Fund				
56	Debt Service Fund				
57	Foundation Permanent Fund				
61	Cafeteria Enterprise Fund				
62	Charter Schools Enterprise Fund				
63	Other Enterprise Fund				
66	Warehouse Revolving Fund				
67	Self-Insurance Fund	1			
71	Retiree Benefit Fund				
73	Foundation Private-Purpose Trust Fund				
76	Warrant/Pass-Through Fund				
95	Student Body Fund				
76A	Changes in Assets and Liabilities (Warrant/Pass-Through)				
95A	Changes in Assets and Liabilities (Student Body)				
Α	Average Daily Attendance	S	S		
ASSET	Schedule of Capital Assets				
CASH	Cashflow Worksheet		S		
CB	Budget Certification		S		
CHG	Change Order Form				
DEBT	Schedule of Long-Term Liabilities				
ICR	Indirect Cost Rate Worksheet	GS			
L.	Lottery Report	GS			
NCMOE	No Child Left Behind Maintenance of Effort	GS			
SEAS	Special Education Revenue Allocations Setup (SELPA Selection)				
SIAA	Summary of Interfund Activities - Actuals				
SIAB	Summary of Interfund Activities - Budget				

	·ķ		
		Ý	
			a a a a a a a a a a a a a a a a a a a
		A contract of the contract of	
		ž.	

EZEQUIEL TAFOYA ALVARADO ACADEMY 2014-15 Adopted Budget

CHARTER SCHOOL CERTIFICATION

	Charter School Name: Ezequiel Ta	foya Alvarado Academy
	(name continued)	
	CDS #: 20-65243-01	
	Charter Approving Entity: Madera Unit	Fied School District
	County: Madera	
	Charter #: 0676	
	Fiscal Year: 2014/15	
)	To the entity that approved the charter school: 2014/15 CHARTER SCHOOL BUDGET FINANCIAL REPORT has been approved, and is hereby find by the charter school pursuant Signed: Charter School Official (Original signature required)	
	Print Name: Dr. Nicolas Retana	Title: Executive Director
	Trumo. Dr. Nicolas (Ctalia	Title. LACOUITY Director
)	To the County Superintendent of Schools: 2014/15 CHARTER SCHOOL BUDGET FINANCIAL REPORT is hereby filed with the County Superintendent pursuant to Education County Superintendent Pursuant Superintendent Pursuant Superintendent Pursuant Superintendent Superint	
	Print Name: Edward C. Gonzalez	Title: Superintendent
	For additional information on the BUDGET, please contact:	
	For Approving Entity:	For Charter School:
	Teri Bradshaw	Peter Laub
	Name	Name
	Business Officer	Business Manager
	Title	Title
	(559) 675-4500 x208	510.663.3500 x314
	Telephone	Telephone
	Bradshaw_T@madera.k12.ca.us	peter@edtec.com
	E-mail address	E-mail address
	2014/15 CHARTER SCHOOL BUDGET FINANCIAL REPORT verified for mathematical accuracy by the County Superintendent of Scienced:	hools pursuant to Education Code Section 47604.33.
	Signed:	Date:

Charter School Name:	Ezequiel Tafoya Alvarado Academy
(name continued)	
CDS #:	20-65243-0107938
Charter Approving Entity:	Madera Unified School District
County:	Madera
Charter #:	0676
Budgeting Period:	2014/15

This charter school uses the following basis o	faccounting:
--	--------------

This Granter Screen bees the full ways of accounting.

X Accrual Basis (Applicable Capital Assets / Interest on Long-Term Debt / Long-Term Liabilities objects are 6900, 7438, 9400-9499, and 9660-9669)

Modified Accrual Basis (Applicable Capital Outlay / Debt Service objects are 6100-6170, 6200-6500, 7438, and 7439)

		Est. Actuals	Current Budget Year		1
Description	Object Code	Prior Year	Unrest.	Rest.	Total
A. REVENUES					
1. LCFF/ Revenue Limit Sources					
State Aid - Current Year	8011	1,870,614.29	2,319,335.84		2,319,335.84
Education Protection Account State Aid - Current Year	8012	349,853.00	366,667.31		366,667.31
State Aid - Prior Years	8019				0,00
Tax Relief Subventions (for rev. limit funded schools)	8020-8039				0.00
County and District Taxes (for rev. limit funded schools)	8040-8079				0.00
Miscellaneous Funds (for rev. limit funded schools)	8080-8089				0.00
Revenue Limit Transfers (for rev. limit funded schools):					
PERS Reduction Transfer	8092				0.00
Charter Schools Funding in Lieu of Property Taxes	8096	334,419.59	360,696.13		360,696.13
Other Revenue Limit Transfers	8091, 8097				0.00
Total, LCFF/Revenue Limit Sources		2,554,886.88	3,046,699.28	0.00	3,046,699.28
2. Federal Revenues					
No Child Left Behind	8290	156,172.00		159,295.44	159,295.44
Special Education - Federal	8181, 8182				0.00
Child Nutrition - Federal	8220	235,000.00		239,700.00	239,700.00
Other Federal Revenues	8110, 8260-8299				0.00
Total, Federal Revenues		391,172.00	0.00	398,995.44	398,995.44
3. Other State Revenues					ere
Charter Categorical Block Grant (8480 N/A per SBX3 - 4)	N/A				0.00
Special Education - State	StateRevSE				0.00
All Other State Revenues	StateRevAO	408,782.64	218,665.06	170,400.00	389,065.06
Total, Other State Revenues		408,782.64	218,665.06	170,400.00	389,065.06
4. Other Local Revenues					
All Other Local Revenues	LocalRevAO	23,221.00	19,431.00		19,431,00
Total, Local Revenues		23,221.00	19,431.00	0.00	19,431.00
5. TOTAL REVENUES		3,378,062.52	3,284,795.34	569,395.44	3,854,190,78
3. EXPENDITURES					
Certificated Salaries					
Certificated Teachers' Salaries	1100	804,230.00	856,070.30		856,070.30
Certificated Pupil Support Salaries	1200				0.00
Certificated Supervisors' and Administrators' Salaries	1300	334,810.00	300,390.00	15,810.00	316,200.00
Other Certificated Salaries	1900				0,00
Total, Certificated Salaries		1,139,040.00	1,156,460.30	15,810.00	1,172,270.30
2. Non-certificated Salaries					
Non-certificated Instructional Aides' Salaries	2100	94,997.70		134,804.81	134,804.81
Non-certificated Support Salaries	2200				0,00
Non-certificated Supervisors' and Administrators' Sal.	2300	77,500.00	84,850,00		84,850.00
Clerical and Office Salaries	2400				0.00
Other Non-certificated Salaries	2900	384,593.29	206,251.75	203,553.00	409,804,75
Total, Non-certificated Salaries		557,090.99	291,101.75	338,357.81	629,459.56

Charter School Name: Ezequiel Tafoya Alvarado Academy
(name continued)

	I	Est. Actuals	Current Br	idget Year	······································
Description	Object Code	Prior Year	Unrest.	Rest.	Total
3. Employee Benefits					
STRS	3101-3102	88,245.30	102,965.33	1,304.33	104,269.65
PERS	3201-3202	69,626.60	37,645.56	43,986.52	81,632.07
OASDI / Medicare / Alternative	3301-3302	63,730.33	48,445.00	25,130,16	73,575.17
Health and Welfare Benefits	3401-3402	225,423.00	264,498.22	14,462.74	278,960.96
Unemployment Insurance	3501-3502	20,718.98	21,202.49	5,187.51	26,390.00
Workers' Compensation Insurance	3601-3602	29,682.29	25,332.34	6,197.94	31,530.27
OPEB, Allocated	3701-3702				0.00
OPEB, Active Employees	3751-3752		******		0.00
PERS Reduction (for revenue limit funded schools)	3801-3802				0.00
Other Employee Benefits	3901-3902				0.00
Total, Employee Benefits		497,426.50	500,088.93	96,269.19	596,358.12
4. Books and Supplies					
Approved Textbooks and Core Curricula Materials	4100	50,000.00	60,000.00	10,000.00	70,000.00
Books and Other Reference Materials	4200				0.00
Materials and Supplies	4300	32,745.00	61,499.90		61,499.90
Noncapitalized Equipment	4400	32,122.45	101,120.56	15,000.00	116,120.56
Food	4700	248,000.00		100,522.74	100,522.74
Total, Books and Supplies		362,867.45	222,620.46	125,522.74	348,143.20
Services and Other Operating Expenditures					
Subagreements for Services	5100				0,00
Travel and Conferences	5200	10,999.96	25,619.96		25,619.96
Dues and Memberships	5300	8,515.00	8,685.30		8,685.30
Insurance	5400	30,000.00	32,686,45		32,686.45
Operations and Housekeeping Services	5500	63,400.00	64,668.00		64,668.00
Rentals, Leases, Repairs, and Noncap. Improvements	5600	216,000.00	260,740.00		260,740.00
Professional/Consulting Services & Operating Expend.	5800	402,637.04	436,474.41		436,474.41
Communications	5900	11,465.04	11,694.34		11,694.34
Total, Services and Other Operating Expenditures		743,017.04	840,568.45	0.00	840,568.45
6. Capital Outlay (Objects 6100-6170, 6200-6500 - modified accrual basis)					
Sites and Improvements of Sites	6100-6170				0.00
Buildings and Improvements of Buildings	6200				0.00
Books and Media for New School Libraries or Major					
Expansion of School Libraries	6300				0.00
Equipment	6400				0,00
Equipment Replacement	6500				0.00
Depreciation Expense (for full accrual basis only)	6900	19,196.94	19,196.94		19,196.94
Total, Capital Outlay		19,196.94	19,196.94	0.00	19,196.94
7. Other Outgo					
Tuition to Other Schools	7110-7143				0.00
Transfers of Pass-through Revenues to Other LEAs	7211-7213				0.00
Transfers of Apportionments to Other LEAs - Spec, Ed.	7221-7223SE				0.00
Transfers of Apportionments to Other LEAs - All Other	7221-7223AO				0.00
All Other Transfers	7281-7299				0.00
Debt Service:		yantili valik	A serie transfer		
Interest	7438				0.00
Principal	7439	l			0.00
Total, Other Outgo		0.00	0,00	0.00	0.00
8. TOTAL EXPENDITURES		3,318,638.92	3,030,036.83	575,959.74	3,605,996.57
	-				
C. EXCESS (DEFICIENCY) OF REVENUES OVER EXPEND. BEFORE OTHER FINANCING SOURCES AND USES (A5-B8)		59,423.60	254,758.51	(6,564.30)	248,194.21

Charter School Name:	Ezequiel Tafoya Alvarado Academy	
(name continued)		

		Est. Actuals	Current Budget Year		
Description	Object Code	Prior Year	Unrest.	Rest.	Total
D. OTHER FINANCING SOURCES / USES			Ī		
1. Other Sources	8930-8979				0.00
2. Less: Other Uses	7630-7699				0.00
3. Contributions Between Unrestricted and Restricted Accounts					
(must net to zero)	8980-8999		(6,564.30)	6,564.30	0,00
4. TOTAL OTHER FINANCING SOURCES / USES		0.00	(6,564.30)	6,564.30	0.00
E. NET INCREASE (DECREASE) IN FUND BALANCE (C + D4)		59,423.60	248,194.21	00,00	248,194.21
F. FUND BALANCE, RESERVES					
1. Beginning Fund Balance					
a. As of July 1	9791	135,174.00	197,644.60		197,644.60
b. Adjustments to Beginning Balance	9793, 9795	3,047.00			0.00
c. Adjusted Beginning Balance		138,221.00	197,644.60	0.00	197,644.60
2. Ending Fund Balance, June 30 (E + F.1.c.)		197,644.60	445,838.80	0.00	445,838.80
Components of Ending Fund Balance			l		
a. Nonspendable			Į.		
Revolving Cash	9711				0.00
Stores	9712				0.00
Prepaid Expenditures	9713				0.00
All Others	9719				0.00
b. Restricted	9740				0.00
c. Committed					
Stabilization Arrangements	9750				0.00
Other Commitments	9760				0.00
d. Assigned					
Other Assignments	9780				0.00
e. Unassigned/Unappropriated			İ	i	
Reserve for Economic Uncertainties	9789	165,931.95	151,501.84		151,501.84
Unassigned / Unappropriated Amount	9790	31,712.65	294,336.96	0.00	294,336.96

CHARTER SCHOOL MULTI-YEAR PROJECTION - ALTERNATIVE FORM

Charter School Name:	Ezequiel Tafoya Alvarado Academy
(name continued)	
CDS #:	20-65243-0107938
Charter Approving Entity:	Madera Unified School District
County:	Madera
Charter #:	0676
Fiscal Year:	2014/15

This charter school uses the following basis of accounting:

Γ	x	Accrual Basis (Applicable Capital Assets / Interest on Long-Term Debt / Long-Term Liabilities objects are 6900, 7438, 9400-9499, and 9660-966	9)
L.			

Modified Accrual Basis (Applicable Capital Outlay /	/ Debt Service objects are 6100-6170, 6200-6500, 7438, and 7439)
---	--

			FY 2014/15		Totals for	Totals for
Description	Object Code	Unrestricted	Restricted	Total	2015/16	2016/17
A. REVENUES						
1. LCFF/ Revenue Limit Sources						
State Aid - Current Year	8011	2,319,335.84	0.00	2,319,335.84	2,751,831.74	2,813,547.16
Education Protection Account State Aid - Current Year	8012	366,667.31	0.00	366,667.31	386,708.90	701,233.04
State Aid - Prior Years	8019	0.00	0.00	0.00		
Tax Relief Subventions (for rev. limit funded schools)	8020-8039	0.00	0.00	0.00		
County and District Taxes (for rev. limit funded schools)	8040-8079	0.00	0.00	0.00		
Miscellaneous Funds (for rev. limit funded schools)	8080-8089	0.00	0.00	0.00		
Revenue Limit Transfers (for rev. limit funded schools):						
PERS Reduction Transfer	8092	0.00	0.00	0.00		
Charter Schools Funding in Lieu of Property Taxes	8096	360,696.13	0.00	360,696.13	380,411.35	398,350.58
Other Revenue Limit Transfers	8091, 8097	0.00	0.00	0.00		
Total, LCFF/Revenue Limit Sources		3,046,699.28	0.00	3,046,699.28	3,518,951.99	3,913,130.78
2. Federal Revenues						
No Child Left Behind	8290	0.00	159,295.44	159.295.44	162,481.35	165,730.98
Special Education - Federal	8181, 8182	0.00	0.00	0.00		
Child Nutrition - Federal	8220	0.00	239,700.00	239,700.00	244,494.00	249,383.88
Other Federal Revenues	8110, 8260-8299	0.00	0.00	0.00		
Total, Federal Revenues	0110,0200-0200	0.00	398,995,44	398,995,44	406,975,35	415,114.86
rotal, redetar revenues		0.00			Andrewson.	
3. Other State Revenues				and the September of	North Committee of the	and the second of the second second
Charter Categorical Block Grant (8480 N/A thru 2014/15 - SBX3-4)	N/A	0.00	0.00	0.00		
Special Education - State	StateRevSE	0.00	0.00	0.00		
All Other State Revenues	StateRevAO	218,665.06	170,400.00	389,065.06	396,145.62	381,744.48
Total, Other State Revenues		218,665.06	170,400.00	389,065.06	396,145.62	381,744.48
4. Other Local Revenues						
All Other Local Revenues	LocalRevAO	19,431.00	0.00	19,431.00	19,819.62	20,216.01
Total, Local Revenues		19,431.00	0.00	19,431.00	19,819.62	20,216.01
				0.051.100.70	104100050	1 700 000 10
5. TOTAL REVENUES		3,284,795.34	569,395.44	3,854,190.78	4,341,892.58	4,730,206.13
B. EXPENDITURES						
Certificated Salaries						
Certificated Teachers' Salaries	1100	856,070.30	0.00	856,070.30	902,513.22	965,689.15
Certificated Pupil Support Salaries	1200	0.00	0.00	0.00		
Certificated Supervisors' and Administrators' Salaries	1300	300,390.00	15,810.00	316,200.00	336,087.00	359,613.09
Other Certificated Salaries	1900	0.00	0.00	0.00		
Total, Certificated Salaries		1,156,460.30	15,810.00	1,172,270.30	1,238,600.22	1,325,302.24
2. Non-certificated Salaries						
Non-certificated datanes Non-certificated Instructional Aides' Salaries	2100	0.00	134,804.81	134.804.81	141,780.15	151,704.76
Non-certificated Support Salaries	2200	0.00	0.00	0,00		
Non-certificated Supervisors' and Administrators' Sal.	2300	84.850.00	0.00	84,850.00	89,291.50	95,541.91
Clerical and Office Salaries	2400	0.00	0.00	0.00	,	
Other Non-certificated Salaries	2900	206,251.75	203,553.00	409,804.75	430,038.08	460,140.75
Total, Non-certificated Salaries	2000	291,101.75	338,357.81	629,459.56	661,109.73	707,387.41
rotal, Noti-certificated Salaries		201,101.15	330,001.01	V20,403.00	55,,155.75	,

CHARTER SCHOOL MULTI-YEAR PROJECTION - ALTERNATIVE FORM

Charter School Name:	Ezequiel Tafoya Alvarado Academy
(name continued)	

		T	FY 2014/15		Totals for	Totals for
Description	Object Code	Unrestricted	Restricted	Total	2015/16	2016/17
3. Employee Benefits	1 Object dode	Dinoculoto	1,000,1010,00		2010110	
STRS	3101-3102	102,965.33	1,304.33	104,269.65	110.216.58	156,414,74
PERS	3201-3202	37,645.56	43,986.52	81,632.07	87,346.32	93,460,56
OASDI / Medicare / Alternative	3301-3302	48,445.00	25,130.16	73,575.17	77,423.46	82.819.10
Health and Welfare Benefits	3401-3402	264,498.22	14,462.74	278,960,96	306,857.06	337,542.76
Unemployment Insurance	3501-3502	21,202.49	5,187.51	26,390.00	22,253.13	22,282.05
Workers' Compensation Insurance	3601-3602	25,332.34	6,197,94	31,530,27	33,244.92	35,572.07
OPEB, Allocated	3701-3702	0.00	0.00	0.00		
OPEB, Active Employees	3751-3752	0.00	0.00	0.00		
PERS Reduction (for revenue limit funded schools)	3801-3802	0.00	0.00	0.00		
Other Employee Benefits	3901-3902	0.00	0.00	0.00		
Total, Employee Benefits		500,088.93	96,269.19	596,358.12	637,341.47	728,091.27
A. Beaks and Supplies						
Books and Supplies Approved Textbooks and Core Curricula Materials	4100	60,000.00	10,000.00	70,000.00	71,400.00	
Books and Other Reference Materials	4200	0.00	0.00	0.00		
Materials and Supplies	4300	61,499.90	0.00	61,499.90	62,729.90	63,984.50
Noncapitalized Equipment	4400	101,120.56	15,000.00	116,120.56	118,442.97	120,811.83
Food	4700	0.00	100,522.74	100,522,74	102,533.19	112,368.03
Total, Books and Supplies		222,620.46	125,522.74	348,143.20	355,106.06	297,164.36
5. Services and Other Operating Expenditures						
Subagreements for Services	5100	0.00	0.00	0.00	I	
Travel and Conferences	5200	25,619.96	0.00	25,619.96	26,132.36	26,655.01
Dues and Memberships	5300	8,685.30	0.00	8,685,30	8.859.01	9,036,19
Insurance	5400	32,686,45	0.00	32,686.45	35,155.27	37,541.47
Operations and Housekeeping Services	5500	64,668.00	0.00	64,668.00	60,967,44	67,280,59
Rentals, Leases, Repairs, and Noncap. Improvements	5600	260,740.00	0.00	260,740.00	265,954.80	271,273.90
Professional/Consulting Services and Operating Expend.	5800	436,474.41	0.00	436,474.41	392,728.90	407,958.02
Communications	5900	11,694.34	0.00	11,694.34	11,928,23	12,166,79
Total, Services and Other Operating Expenditures	3300	840,568.45	0.00	840,568.45	801,726.01	831,911.96
6. Capital Outlay (Objects 6100-6170, 6200-6500 for mod. accrual basis)						
Sites and Improvements of Sites	6100-6170	0.00	0.00	0.00		
Buildings and Improvements of Buildings	6200	0.00	0.00	0.00		
Books and Media for New School Libraries or Major	0200	0.00	0.00	0.00	Barra San San San San San B	
Expansion of School Libraries	6300	0,00	0.00	0.00		
Equipment	6400	0.00	0.00	0.00		
Equipment Replacement	6500	0.00	0.00	0.00		
Depreciation Expense (for full accrual only)	6900	19,196.94	0.00	19,196.94	19,196,94	19,196,94
Total, Capital Outlay	8300	19,196.94	0.00	19,196.94	19,196.94	19,196.94
7. Other Outgo						
Tuition to Other Schools	7110-7143	0.00	0.00	0.00		
Transfers of Pass-through Revenues to Other LEAs	7211-7213	0.00	0.00	0.00		
Transfers of Pass-Infough Revenues to Other LEAS Transfers of Apportionments to Other LEAs - Spec. Ed.	7211-7213 7221-7223SE	0.00	0.00	0.00		
Transfers of Apportionments to Other LEAs - Spec. Ed. Transfers of Apportionments to Other LEAs - All Other	7221-7223AO	0.00	0.00	0.00		
All Other Transfers	7281-7299	0.00	0.00	0.00		
Debt Service:	1201-1299	0.00	1 UU.U	0.00		
Interest	7438	0.00	0.00	0.00		gen, rouse, continue to the Police
	7439	0.00	0.00	0.00		
Principal Total, Other Outgo	/439	0.00	0.00	0.00	0.00	0.00
•					2 742 000 40	2.000.054.47
8. TOTAL EXPENDITURES		3,030,036.83	575,959.74	3,605,996.57	3,713,080.43	3,909,054.17
E. EXCESS (DEFICIENCY) OF REVENUES OVER EXPEND.		054 750 51	(0.504.05)	040 404 64	600 040 45	004 454 00
BEFORE OTHER FINANCING SOURCES AND USES (A5-B8)		254,758.51	(6,564.30)	248,194.21	628,812.15	821,151.96

CHARTER SCHOOL MULTI-YEAR PROJECTION - ALTERNATIVE FORM

Charter School Name:	Ezequiel Tafoya Alvarado Academy
(name continued)	

			FY 2014/15		Totals for	Totals for
Description	Object Code	Unrestricted	Restricted	Total	2015/16	2016/17
D. OTHER FINANCING SOURCES / USES						
1. Other Sources	8930-8979	0.00	0.00	0.00		
2. Less: Other Uses	7630-7699	0.00	0.00	0.00		
3. Contributions Between Unrestricted and Restricted Accounts						
(must net to zero)	8980-8999	(6,564.30)	6,564.30	0.00		
4. TOTAL OTHER FINANCING SOURCES / USES		(6,564.30)	6,564.30	0.00	0.00	0.00
E. NET INCREASE (DECREASE) IN FUND BALANCE (C + D4)		248,194.21	0.00	248,194.21	628,812.15	821,151.96
F. FUND BALANCE, RESERVES						
Beginning Fund Balance			ľ			
a. As of July 1	9791	197,644.60	0.00	197,644.60	445,838.80	1,074,650.96
b. Adjustments to Beginning Balance	9793, 9795	0.00	0.00	0.00		
c. Adjusted Beginning Balance		197,644.60	0.00	197,644.60	445,838.80	1,074,650.96
2. Ending Fund Balance, June 30 (E + F.1.c.)		445,838.80	0.00	445,838.80	1,074,650.96	1,895,802.91
Components of Ending Fund Balance		1.00				
a. Nonspendable						
Revolving Cash	9711	0.00		0.00		
Stores	9712	0.00	0.00	0.00		
Prepaid Expenditures	9713	0.00	0.00	0.00		
All Others	9719	0.00	0.00	0.00		
b. Restricted	9740		0.00	0.00		
c. Committed					1	
Stabilization Arrangements	9750	0.00		0.00		
Other Commitments	9760	0.00		0.00		
d. Assigned		1			İ	
Other Assignments	9780	0.00		0.00		
e. Unassigned/Unappropriated				ĺ	l	
Reserve for Economic Uncertainties	9789	151,501.84	0.00	151,501.84	185,654.02	195,452.71
Undesignated / Unappropriated Amount	9790	294,336.96	0.00	294,336.96	888,996.93	1,700,350.21

0

Send To County:

Approved By:

Description: May 2014 - Charter Bus Usage

Posted: 06/26/2014

Post Date: 05/06/2014

Journal Number: JE397

06/26/2014

Date: FY:

Madera Unified School District

Journal Transaction Report

-2,458.00 0.00 -500.00 -3,191.242,498.00 -570.00 -570.00 -1,974.00-500.00 2,498.00 -2,498.00 6,305.24 -6,305.24 2,458.00 -2,458.00500.00 -11,761.24 11,761.24 11,761.24 Balance 2,458.00 0.00 0.00 0.00 0.00 570.00 0.00 0.00 0.00 0.00 0.00 0.00 570.00 500.00 3,191.24 2,498.00 ,974.00 -11,761.24 Expended 0.00 0.00 0.00 0.00 0.00 0.00 0.00 Current Bgt Encumbered 0.00 Credit Amt 0.00 0.00 0.00 0.00 0.00 0.00 0.00 0.00 0.00 0.00 500.00 35,283.72 2,498.00 2,458.00 11,761.24 6,305.24 11,761.24 Debit Amt 0.00 0.00 6,305.24 0.00 500.00 0.00 0.00 35,283.72 Trip 1137 / 4/11/14 / Reno-Band Compefftio 1.24 Trip 1990 / 5/7/14 / San Fran Exploratoraj498.00 Trip 2149 / 5/6/14 / FSU - Theater Preforta 70.00 1,974.00 Trip 1464 / 5/13/14 / Tech Museum of Inal 458.00 2,498.00 2,458.00 11,761.24 Trip 1464 / 5/13/14 / Tech Museum of Inn600.00 Trip 1971 / 5/10/14 / Great America Trip 2108 / 5/6/14 / Central High W May 2014 - Charter Bus Usage on: May 6, 2014 8:50 am Expenditures - Journal Entry Expenditures - Journal Entry Expenditures - Journal Entry Expenditures - Journal Entry Expenditures - Journal Entry Fotals: Cash - Journal Entry Cash - Journal Entry Cash - Journal Entry Cash - Journal Entry Cash - Journal Entry Description 581566 01-6010-420-1200-1000-5865-0735-0 580179 01-0000-490-1300-1000-5865-0000-0 581365 01-0000-400-1355-4100-5865-2330-0 581342 01-7230-280-0000-3600-5865-6940-0 01-6010-000-0000-0000-9850-0000-0 01-6010-000-0000-0000-9110-0000-0 980005 01-0000-000-0000-0000-9850-0000-0 01-0000-000-0000-0000-0110-0000-0 $01 \hbox{--} 9170 \hbox{--} 000 \hbox{--} 0000 \hbox{--} 0000 \hbox{--} 9850 \hbox{--} 0000 \hbox{--} 0$ 01-9170-000-0000-0000-9110-0000-0 01-7230-000-0000-0000-9850-0000-0 01-7230-000-0000-0000-9110-0000-0 581309 01-0000-400-1355-4100-5865-2320-0 01-0000-600-1215-4200-5865-0000-0 01-9170-630-1200-1000-5865-7382-0 581883 01-9179-630-1200-1000-5865-0000-4 01-9179-000-0000-0000-9850-0000-4 01-9179-000-0000-0000-9110-0000-4 Created By: linehan j Pseudo Account 6600 280 981218 581170 910001 580217 981119 910305 980341 910324 980237

Total Transactions: 18

Madera Unified School District

Date: 06/26/2014 **FY:** 2014

Journal Transaction Report

Send To County:

0

Balance

Expended

Debit Amt Credit Amt Current Bgt Encumbered Approved By: Description: May 2014 - Charter Bus Usage on: May 6, 2014 8:50 am **Posted:** 06/26/2014 Description Post Date: 05/06/2014 Created By: linehan j Journal Number: JE397 Pseudo Account

Account Summary

Fund	Resource	Object	Debit Amount	Credit Amount	Budget	Encumbrance	Expenditure	Balance
01	0000	5000	6,305.24	0.00	00:00	00.0	6,305.24	-6,305.24
01	0000	9110	00.00	6,305.24	0.00	0.00	0.00	-6,305.24
01	0000	9850	6,305.24	0.00	0.00	00.00	00.00	6,305.24
01	6010	2000	2,498.00	0.00	0.00	0.00	2,498.00	-2,498.00
01	6010	9110	00.00	2,498.00	0.00	0.00	0.00	-2,498.00
01	6010	9850	2,498.00	0.00	0.00	0.00	00.00	2,498.00
01	7230	2000	00.00	11,761.24	0.00	0.00	-11,761.24	11,761.24
01	7230	9110	11,761.24	0.00	0.00	0.00	0.00	11,761.24
01	7230	9850	0.00	11,761.24	0.00	0.00	00.00	-11,761.24
01	9170	2000	2,458.00	0.00	0.00	0.00	2,458.00	-2,458.00
01	9170	9110	0.00	2,458.00	0.00	0.00	0.00	-2,458.00
01	9170	9850	2,458.00	0.00	0.00	0.00	0.00	2,458.00
01	9179	5000	200.00	0.00	0.00	0.00	500.00	-500.00
01	9179	9110	0.00	500.00	0.00	0.00	00.00	-500.00
01	9179	9850	200.00	0.00	0.00	0.00	00.00	500.00
Fund 01 Totals	Totals		35,283.72	35,283.72	0.00	0.00	0.00	0.00
		Grand Totals:	35,283.72	35,283.72	0.00	0.00	0.00	0.00

				listoleti.	al Fatores an	Ezequiel Tafoya Alvarado Arademy - CTAA Updated FUMA			
LUCAL CONTRUL FUNDING FORMULA						ETAA Updated FCMAT	d FCMAT		
CALCULATE LCFF TARGET		Č	1 5709/						
Unduplicated as % of Enrollment	97.38%	77.59%	2013-14		2 yr average		97.20%	COLA 75.82%	0.860% 2014-15
ADA Base Gr Span	Supp	Concen	TARGET	ADA	Base	Gr Span	Silnn	ا	TARGET
Grades K-3 189.25 6,952 723	1,495	867	1,899,502	193.30	7.012	729	1 505	808	1 9/13 052
Grades 4-6 118.80 7,056	1,374	797	1,096,168	137.20	7.117	}	1,384	741	1,043,032
59.05 7,266		821	561,093	64.96	7,328		1,425	763	618.159
Grades 9-12 - 8,419 219	1,682	916	1	,	8,491	221	1,694	206	, ,
Subtract NSS			•	,	1	ı			1
NSS Allowance			ı		r				1
TOTAL BASE 367.10 2,582,976 136,828	3 529,716	307,244	3,556,763	395.46	2,807,899	140,916	573,370	307,029	3,829,213
Targeted Instructional Improvement Transportation			1 1						1 1
LOCAL CONTROL FUNDING FORMULA (LCFF) TARGET		I	3,556,763					ı	3.829.213
CALCIII ATE ECONOMIC BECOVERY TARGET	112174	10,000							
	47 /CT07	2020/21							
Revenue Limit per ADA inflated to 2020/21 Charter General Purpose BG/ADA inflated to 2020/21	6,760.00	7,733.20							no es finos en circle de com
Categorical Base per ADA	1,555.53	1,555.53							
100 Charter and OO(th parametr)	20,010,00	2,200.13							and to the
Statewine 30 percentile fale 2020-21 ICEF Target rate per ADA	9 688 81	11,750.00							
FCONOMIC RECOVERY TARGET per ADA	7,000,00	CD:COO.TT							
ECONOMIC RECOVERY TARGET x 2012-13 ADA	f 11								
ECONOMIC RECOVERY TARGET PAYMENT		1/8	t				2		
CALCULATE LCFF FLOOR									
	12-13 Rate	13-14 ADA					12-13 Rate	14-15 ADA	a Marine ya karinina da maliki da karinina da maliki da karinina da maliki da karinina da maliki da karinina d
Current year Funded ADA times base per ADA Current year Funded ADA times Other RL per ADA Necessary Small School Allowance at 12-13 rates	5,173.19	367.10 367.10	1,899,078 -				5,173.19	395.46 395.46	2,045,790
2012-13 Categoricals 2012-13 Charter Categorical & Supplemental BG/ 12-13 ADA * cy ADA	4		183,196 342,358						183,196 368,807
Less Fair Share Reduction New charter: District PY rate * CY ADA	•	367.10						395.46	t 1
Beginning in 2014-15, prior year LCFF gap funding per ADA * cy ADA LOCAL CONTROL FUNDING FORMULA (LCFF) FLOOR		1	2,424,632					•	143,668

01/32/5	2016-17	TARGET	2,015,732 1,315,199 641,155	t I	3,972,087	3,972,087		2,045,790	183,196 368,807	1 1	738,876
	COLA 74.04%	Concen	770 708 729 866		293,335	1	- 4/8	16-17 ADA 395.46 395.46		395.46	1 1
	97.03%	Supp	1,570 1,443 1,486 1,766		597,992		4	12-13 Rate 5,173.19		•	
May 12, 2014)		Gr Span	762	1	147,295						
v15.2 (released May 12, 2014)	3 yr average	Base	7,326 7,435 7,655 8,870		2,933,467						
VI		ADA	193.30 137.20 64.96	-	395.46						
	2.120% 2015-16	TARGET	1,979,585 1,291,738 629,722		3,901,046	- - 3,901,046		2,045,790	183,196 368,807		448,783 3,046,576
	COLA 75.22%	Concen	799 735 757 899		304,464		3/8	15-16 ADA 395.46 395.46		395.46	
	97.14%	Supp	1,536 1,412 1,454 1,728		585,087		ю	12-13 Rate 5,173.19		ı	
		Gr Span	745	;	144,009						
	3 yr average	Base	7,161 7,268 7,483 8,671	, , ,	2,60/,48/						
		ADA	193.30 137.20 64.96	, 100	393.40						

OCAL CONTENT LIMINAL POPULA				Ezequiel Tafoya Alvarado Academy - ETAA Updated FCMAT	
LOCAL CONTROL FUNDING FORMOLA				ETAA Updated FCMAT	Andrews
CALCULATE LCFF PHASE-IN ENTITLEMENT					
			2013/14	20	2014/15
LOCAL CONTROL FUNDING FORMULA TARGET			3,556,763	E E	3,829,213
Difference of GAP Aces Terral for 1055 Electrical	<u>.</u>		2,424,632		2,741,461
Multiply difference by funding rate	<i>(a)</i>		1,132,131		1,087,753
ECONOMIC RECOVERY PAYMENT		TT.	76% 133,355	28.05%	305,115
LCFF Entitlement before Minimum State Aid provision	ovision		2,557,997	<u> </u>	3,046,575
CALCULATE STATE AID					
LCFF Funding before Minimum State Aid			2,557,997	m	3.046.575
Less Property Taxes including RDA			(337,440)		(337,440)
LCFF state aid (before Min State Aid)			2,220,557	2	2,709,135
CALCULATE MINIMUM STATE AID					
2012_12 bl /Charter Gen BG adjusted for ADA	2012/13	12-13 Rate 13-14 ADA		14-15 ADA	N/A
2012-13 NSS Allowance	י ייטין יין		0/0/660/T OT:	5,1/3.19 395.46 2,	2,045,790
Less Current Year Property Taxes/In Lieu			(337,440)		(337,440)
Subtotal State Aid for Historical RL/Charter General BG	ਜੰ		1,561,638	11	1,708,350
Categorical funding from 2012-13	183,196		183,196		183,196
Minimum State Aid Prior to Offset	[2]		2,087,192	2	368,807
CHARTER SCHOOL MINIMUM STATE AID OFFSET (effective 2014-15)	[(effective 2014-15)				
Local Control Funding Formula Floor plus Funded Gap	d Gap			m ั	3,046,575
Minimum State Aid plus Property Taxes including RDA	ig RDA				2,597,793
Unset					1
Minimum State Aid Prior to Offset Total Minimim State Aid with Offset				2	2,260,353
TOTAL STATE AID			2,220,557	2	2,709,135
Addition to LCFF due to Minimum State Aid provision	ovision		,		,
LCFF Phase-In Entitlement (before COE transfer, Choice & Charter Supplemental)	, Choice & Charter Supp	lemental)	2,557,997	3	3,046,575
CHANGE OVER PRIOR YEAR	4.50%	110,162		19.10% 488,578	
LCFF Entitlement PER ADA			896'9	l	7,704
PER ADA CHANGE OVER PRIOR YEAR	5.58%	368		10.56% 736	
LCFF SOURCES INCLUDING EXCESS TAXES					
ļ		-	2013-14	Increase	2014-15
	2,115,349 4.97%	105,208	2,220,557	488,578	2,709,135
-	332,486 1.49%	4,954	337,440	. %0.00	337,440
LCFF pre COE, Choice, Supp 2,4	2,447,835 4.50%	110,162	2,557,997	488,578	3,046,575

6/25/14	2016-17 3,972,087 3,336,669 635,418 21.67% 137,695 3,474,364	3,474,364 (337,440) 3,136,924 N/A 2,045,790	(337,440) 1,708,350 183,196 368,807 2,260,353	3,474,364 2,597,793 2,260,353 2,260,353 3,136,924	3,474,364 8,786	2016-17 3,136,924 - 337,440 3,474,364
v15.2 (released May 12, 2014)		12-13 Rate 16-17 ADA 5,173.19 395.46			4.13% 137,696	Increase 4.59% 137,696 0.00% - 0.00% - 4.13% 137,696
	2015/16 3,901,046 3,046,576 854,470 33.95% 290,093	3,336,668 (337,440) 2,999,228 N/A 2,045,790	(337,440) 1,708,350 183,196 368,807 2,260,353	3,336,668 2,597,793 - 2,260,353 2,260,353 2,999,228	3,336,668 8,437	2015-16 2,999,228 337,440 3,336,668
		12-13 Rate 15-16 ADA 5,173.19 395.46			9.52% 290,093	Increase 10.71% 290,093 0.00% - 0.00% - 9.52% 290,093

LCFF Calculator Instructions

v15.2 (released May 12, 2014)

Title: ETAA Updated FCMAT

UPDATED WITH CHANGES IN GOVERNOR'S PROPOSED BUDGET

Workbook Legend:

Cells requiring data entry - on all worksheets - are colored light orange.

Tabs requiring data entry for basic LCFF calculation.

Tabs requiring data entry for special circumstances or optional tools.

Tabs with result calculations or summaries.

This calculator is designed for use with EITHER a District OR a Charter All LEAs enter data to the 2012-13 Awards tab and then choose either the District MYP Data Tab OR the Charter MYP Data tab. If the District has NSS schools or is a charter sponsor you may also need to use the District NSS tab and or the District In-Lieu Taxes tab

I. ASSUMPTIONS (NEW)

Universal assumptions are included on this sheet and referenced throughout the calculator. Assumptions are based on the best information available at the time of dispersal and include official estimates. Adjust universal assumptions, such as COLA and GAP, here to create alternative calculation scenarios.

The calculator has been distributed with COLA and GAP % as provided by the Department of Finance. The DOF COLA projections align with the DOF estimated gap funding percentages.

II AMARDS

SCHOOL DISTRICTS AND CONTINUING CHARTER SCHOOLS

- Enter the 5-digit District or 6+ digit School CDS Code and the District or Charter name will automatically populate
 - The CDS Code is the district code for districts but for charters it is the school code.
- The calculator automatically selects the LEA Type District or Charter This selection drives many of the calculations. Verify the selection.
- District 2012-13 Revenue Limit Data and Charter School data will self-populate upon entering the CDS Code at #1. All data entry has been referenced to the Principal Apportionment Exhibits available on CDE's website by Exhibit Name and Line Number. Data elements will auto-fill using the values from 2012-13 Annual Certification.
- The Basic Aid 'Fair Share' reduction to be taken in 2013-14 will autofill based on CDS code
 The Basic Aid 'Fair Share' reduction taken in 2012-13 will autofill based on CDS code
- 5 2012-13 categorical award amounts self-populate upon entering the CDS Code at #1

 The second column for 12-13 awards before the Section 12.42 cuts is used in

 calculating the Economic Recovery Target (ERT). The fields have been pre-filled with a

 formula to arrive at this amount.

MANUAL ADJUSTMENTS TO PRE-FILL AMOUNTS:

The final row in this section allows the user to enter an adjustment to either column

Before you take the time to calculate any manual adjustment for the second (ERT) column, enter all remaining data and review the calculator to see if the result includes an Economic

NEW CHARTER SCHOOLS

- 1 Select the first school year from the drop down, cell F50
- 2 Enter the CDS code of the district of physical location, cell F54
- 3 If the Charter School will start in 2014-15 or later, enter District prior year totals, cells F61 through F63

Recovery Payment. If yes, calculate and enter the adjustment to the second (ERT) column.

III. DISTRICT MYP DATA

- 1 Enter Estimated Property Taxes including Miscellaneous and Redevelopment Funds The amount entered should be equivalent to that reported on Line A-6 of the Sch District Local Revenue Exhibit on CDE website- Local revenue subtotal
- 2 Enter Enrollment and Unduplicated Counts
- 3 Enter P2* ADA for years 2012-13 through 2016-17 2012-13:

ADA for 2012-13 should be **only** District Regular (including NSS), Home & Hospital, and Special Day ADA. District ADA for Community Day, NPS, and NPS/LCI, and all ADA from COE operations is funded on current year only and should, therefore, be entered only in years 2013-14 through 2015-16. For Unified District's that received the Charter School General Purpose Block Grant Offset in 2012-13, enter ONLY the District's ADA, not the Charter School's ADA.

2013-14 through 2016-17

reported as ungraded.

ADA for years 2013-14 through 2016-17 should be total estimated P2* plus ADA funded under the NSS model and COE ADA

The calculator will use the higher of current or prior year ADA as allowable for funding purposes

*ADA will continue to be funded on P2 except for CDS, NPS, LCI, and Extended Year which are funded on Annual

The California Department of Education has started to collect ADA data as graded for all categories, beginning at <u>P-2</u> of 2013-14. The calculator allows entry of ADA that is currently reported as 'Ungraded' on EITHER a grade span basis OR as ungraded in 2013-14 only.

Any ADA entered as ungraded ADA will be distributed among grade spans in proportion to the ADA in the grade spans.

In 2013-14 if the district is funded on prior year ADA, ungraded ADA will be distributed among grade spans in proportion to the ADA in the grade spans.

You may choose to re-report 12-13 ADA by grade spans for ADA that was previously

ADA Entry has been referenced to the Attendance software
District Home & Hospital & SDC use P2, extended year use Annual
Enter ADA for these programs on EITHER the Ungraded line OR add to the regular ADA by grade span
ADA entered up to this point is measured for better of current or prior year

District operated Community Day, NPS and NPS-LCI use Annual.

COE operations for SDC use P2; EY, NPS, NPS-LCI and CDS use Annual

Enter the ADA for these programs on EITHER the Ungraded line or add to the grade-span lines

These instructional settings are funded on current year ADA

NOTE: During the 2013-14 fiscal year, apportionments are following prior COE revenue limit transfer methodologies. The calculator does NOT subtract the COE Transfer from the LCFF Entitlement and district should be aware of the issue and account for a transfer of revenue in these situations.

While one way to approximate the net LCFF entitlement after COE Transfer would be to exclude COE ADA in the MYP Data Tab, this may distort the District's gap funding rate which would in turn distort the ongoing prior year gap funding rate - compounding an underestimate in the entitlement.

Enter Charter Shift ADA in the appropriate rows

SPECIAL INSTRUCTIONS ARE ON THEIR OWN TABS. IGNORE 'District NSS' and 'District In-Lieu Taxes' if not applicable GO STRAIGHT TO THE CALCULATOR OR SUMMARY TABS AND REVIEW THE RESULTS

IV. CHARTER MYP DATA

1 Charter In-Lieu Tax

Ask your sponsoring district to provide you with this information as it must be calculated at the district level

2 Enter Enrollment and Unduplicated Counts

3 Enter Unduplicated % of District

For concentration add-on funding, the calculator will use the lesser of the Charter unduplicated % and the unduplicated % of the district the charter is physically located in. If the charter school is located in more than one district, the district with the highest unduplicated percentage is used in the comparison, regardless of elementary or high status. Charter schools will need to request the unduplicated % of the district or districts of physical location for purposes of determining the concentration add-on funding.

4 Enter P2* ADA for years 2012-13 through 2016-17

The calculator will use current year ADA for funding purposes

*ADA will continue to be funded on P2 except for CDS, NPS, LCI, and Extended Year
which are funded on Annual

The California Department of Education has started to collect ADA data as graded for all categories, beginning at <u>P-2</u> of 2013-14. The calculator allows entry of ADA that is currently reported as 'Ungraded' on EITHER a grade span basis OR as ungraded in 2013-14 only.

ADA should be entered by grade span
Enter 'Ungraded' ADA as an aggregate number on its own row
The calculator will distribute ungraded ADA proportionately to the grade spans

V. DISTRICT CLAS SIZE

Note: If the district is operating under a collectively bargained alternative, leave this tab blank.

Enter the average class size for grades K-3 for each school site in the District The K-3 GSA is conditioned on the District making adequate progress toward an average class size of 24 in grades K-3 at all School Sites, unless a collectively bargained alternative annual average class enrollment for each school site in those grades is agreed to by the school district.

Use the Class Size tab to help identify school sites that may be in danger of failing to make adequate progress.

Use the model area ringed in green to enter each school site. If any site fails to make adequate progress - as evidenced by the MADE ADEQUATE PROGRESS? row reading 'NO' - the calculator will automatically select "NO" in the purple section, designating the district will not receive this funding.

Adequate progress is impacted by the percentage of GAP the State can fund in any given year The GAP percentages in the class size tab have been linked to the District or Charter MYP data tab but the percentages can be over-ridden - without impacting the remaining calculations in the calculator

If the district fails to make adequate progress at any of its sites the district will not receive the K-3 LCFF Grade Span Adjustment. While this is a significant impact at full implementation, during the transition the lower base augmentation lowers the LCFF Target thereby reducing the gap between LCFF Floor funding and the LCFF Target, which in turn reduces the amount of current year AND ongoing gap funding the district will receive.

VI. DISTRICT NSS (NECESSARY SMALL SCHOOLS)

1 Enter ADA by grade span, FTE, and select funding method

If you anticipate having no schools funded as Necessary Small Schools, skip this tab. If you anticipate having at least one school funded as Necessary Small School, enter the ADA for the year funding is anticipated AND the immediate prior year.

Select "Eligible" or "Not Eligible" to toggle between LCFF and NSS funding.

The calculator will default to the best funding option, NSS or LCFF, and NSS allowances. however; the user can over-ride the default to select their own preferred funding method, The calculations to compute total funding for all possible combinations of funding selection for schools that qualify to be NSS funded are shown in columns R - AY.

The "best option" (combination that provides the maximum overall funding for the district) will be indicated in the RESULTS area at the end of each fiscal year's comparison section.

VII. DISTRICT IN-LIEU TAXES

STEP 1 - Property taxes per ADA

- Enter estimated local property taxes (exclude Miscellaneous and Redevelopment Funds)
 for the current and two subsequent years
- Enter total P2 ADA for each Charter sponsored by the District
 The calculator has been set up to accommodate up to six charter schools
 If property taxes per ADA are higher than the Statewide Average per ADA proceed to Step 2

STEP 2 - Statewide Average per ADA
Step 2 is primarily relevant to Basic Aid Districts
Enter the Target Base plus Grade Span Adjustment
Enter the Total Target Grant
Enter the Floor plus Current Year Gap

VIII. CALCULATOR TAB

REVIEW RESULTS FOR REASONABILITY

Go to the Calculator or Summary tabs and review the results for reasonability

The results do not include all LCFF Sources:

For a comparison to total RL and Categorical sources you must subtract the COFF

For a comparison to total RL and Categorical sources you must subtract the COE Transfer and add District of Choice and Charter Supplemental funding to the Calculator results There is no data entry on this sheet. Protections allow formatting of rows and columns

IX. EPA TAB

For most school districts the calculation of the EPA amount does not impact estimated revenues - simply the source of those revenues and therefore the associated cash flow This tab does not need to be completed to estimate LCFF funding.

Update the EPA percentage on the Assumptions tab

The calculation of the gross EPA entitlement has been based on the LEA's adjusted Revenue Limit/General Purpose Block Grant for all years presented.

X. LCAP MPP (MINIMUM PROPORTIONALITY PERCENTAGE

This tab includes State Board of Education approved spending regulations to demonstrate local educational agencies (LEAs) are increasing or improving services for low-income students, English Learners, and foster youth ("unduplicated pupils") in proportion to the increase in funds apportioned for supplemental and concentration grants. The calculation is not meant to be an increase of expenditures over the prior year, but to show a ratio of how much more an LEA is spending on unduplicated pupils relative to the general education provided to all pupils in the current year.

Enter Economic Impact Aid (EIA) and Other Expenditures related to Low Income, English Language, and Foster Youth populations above what was spent on services for all pupils.

XI. SUMMARY

No entry is permitted on this sheet.

Complete entry on other sheets and review/print this sheet for quick summary information contained within this calculation scenario.

Summary of Funding

This section contains a summary of a LEA's funding by major component; Floor, CY Gap Funding, ERT (if applicable), and Total Phase-In Entitlement.

Components of LCFF by Object Code

This section contains a summary of a LEA's funding by object code to assist with budgeting.

Minimum Proportionality Percentage (MPP): Summary Supplemental & Concentration Grant
This section contains a summary of the Minimum Proportionality Percentage based on
Supplemental and Concentration Grants for use in the Local Control and Accountability Plan (LCAP)

XII. GRAPH TAB

The Graphs tab is unprotected to allow you to add additional graphs to your preference

XIII. LOCAL 1 AND LOCAL 2 (NEW)

These tabs are unlocked and available to allow you to pull together information or create supplemental calculations locally.

LCFF Calculator Universal Assumptions
Ezequiei Taroya Alvarado Academy - ETAA Updated FCIVIAT

	<u>2012-13</u>	2013-14		<u>2014-15</u>	 2015-16	<u>2016-17</u>
Annual COLA (prefilled as calculated by the Department of Finance, DOF)		1.57%		0.86%	2.12%	2.30%
LCFF Gap Closed Percentage (prefilled as calculated by the Department of Finance, DOF)		11.78%	Γ	28.05%	33.95%	21.67%
Statewide 90th percentile rate						
(used in Economic Recovery Target, ERT, calculation only)	\$	12,750				
EPA Entitlement as % of statewide adjusted Revenue Limit	21.3890%	18.1903%		18.1903%	18.1903%	18.1903%
PER ADA FUNDING LEVELS (calculated at <u>TARGET</u>)						
Base Grants					 	
Grades K-3	\$	6,952	\$	7,012	\$ 7,161	\$ 7,326
Grades 4-6	\$	7,056	\$	7,117	\$ 7,268	\$ 7,435
Grades 7-8	\$	7,266	\$	7,328	\$,	\$ 7,655
Grades 9-12	\$	8,419	\$	8,491	\$ 8,671	\$ 8,870
Grade Span Adjustment					 	
Grades K-3	\$	723	\$	729	\$ 745	\$ 762
Grades 9-12	\$	219	\$	221	\$ 225	\$ 231
Supplemental Grant		20.00%		20.00%	 20.00%	 20.00%
Grades K-3	\$	1,535	\$	1,548	\$ 1,581	\$ 1,618
Grades 4-6	\$	1,411	\$	1,423	\$ 1,454	\$ 1,487
Grades 7-8	\$	1,453	\$	1,466	\$ 1,497	\$ 1,531
Grades 9-12	\$	1,728	\$	1,742	\$ 1,779	\$ 1,820
Concentration Grant (>55% population)		50.00%		50.00%	 50.00%	 50.00%
Grades K-3	\$	3,838	\$	3,871	\$ 3,953	\$ 4,044
Grades 4-6	\$	3,528	\$	3,559	\$ 3,634	\$ 3,718
Grades 7-8	\$	3,633	\$	3,664	\$ 3,742	\$ 3,828
Grades 9-12	\$	4,319	\$	4,356	\$ 4,448	\$ 4,551
NECESSARY SMALL SCHOOL SELECTION (if applicable)						
NSS #1		LCFF		LCFF	LCFF	 LCFF
NSS #2		LCFF		LCFF	LCFF	LCFF
NSS #3		LCFF		LCFF	LCFF	LCFF
NSS #4		LCFF		LCFF	LCFF	LCFF
N33 #4		LOII		LOII	LOT	

STATE FUNDING INCORPORATED INTO LCFF

District Name populates with CDS code ETAA Updated FCMAT

Ezequiel Tafoya Alvarado Academy Charter

Enter CDS Code: Enter Dute: 107938 06/20/14

5 digit District code or 6+ digit School code (from the CDS code)

2012-13 REVENUE LIMIT DATA

Source; CDE 2012-13 Annual Exhibit

Line	CDE Exhibit	School District	Annual Certific.	Adjustments	12-13 RL DATA
A-1	Sch District Revenue Limit	Base Revenue Limit per ADA	-		-
A-2	Sch District Revenue Limit	Meals/BTSA Add-on per ADA (AB851)	-		-
A-3	Sch District Revenue Limit	Revenue Limit ADA	-		-
A-21	Sch District ADA	Charter School Block Grant Offset ADA	-		-
B-5	Sch District Revenue Limit	Special Revenue Limit Adjustments	-		-
B-6	Sch District Revenue Limit	Miscellaneous Revenue Limit Adjustments	-		-
B-7	Sch District Revenue Limit	All Charter District Revenue Limit Adjustment	-		-
B-8	Sch District Revenue Limit	Class Size Penalty Adjustment	-	100	-
B-9	Sch District Revenue Limit	Center for Advance Research and Technology	-		-
C-1	Sch District Revenue Limit	RL Subject to the Deficits	-		-
D-1	Sch District Revenue Limit	Unemployment Insurance	-		-
D-2	Sch District Revenue Limit	Longer Day/Year Penalty	-		-
D-3	Sch District Revenue Limit	Excess ROC/P Reserves Adjustment	-		•
D-4	Sch District Revenue Limit	PERS Adjustment	-		-
D-5	Sch District Revenue Limit	SFUSD PERS Adjustment	-		-
D-6	Sch District Revenue Limit	PERS Safety Adjustment	-		-
E-1	Sch District Revenue Limit	Total Revenue Limit	-		-
E-2	Sch District Revenue Limit	Local Revenue	-		-
E-3	Sch District Revenue Limit	Charter Sch Gen Purpose BG Offset			-
		Necessary Small Schools			
B-7	Sch District RL Calculations	Necessary Small School Add-on Amount	-		~
D-3	Sch District ADA	Funded NSS ADA	-		-
B-3	Sch District Revenue Limit	Allowance for Necessary			
		Small School			
		Charter School All Types			
A-1	Charter Categorical Block	Total Charter School ADA			
	Grant Funding - all types		370.90		370.90
		Charter School - COE, EHS & SBC			
A-13	Charter Block Grant	Total General Purpose Entitlement	-		-
B-5 EHS	Charter Block Grant	Adjusted Total			
3-3 COE		In Lieu of Property Taxes	-		-
		Charter School - Unified			
D-1	Charter Block Grant	Total General Purpose Entitlement	1,918,737	100	1,918,737
E-5	Charter Block Grant	Adjusted Total In Lieu of Property Taxes	332,486		332,486
	for Revenue Limit/Charter Ger			1,586,251	

۳,
0
g
್ಷ
₽.

0

Send To County:

Madera Unified School District

Journal Transaction Report

Description: MSHS Bowling Shuttle - May 2014

Journal Number: JE430

Date: 06/26/2014

Post Date: 05/30/2014 Created By: linehan_j	Posted: 06/26/2014 on: June 3, 2014 9:35 am	Approved By:	By:	on:			
Pseudo Account	Description	Debit Amt	Credit Amt	Current Bgt Encumbered		Expended	Balance
570038 01-0000-260-1300-1000-5716-5600-0	MSHS Bowling Shuttle - May 2014	3,147.00	0.00	0.00	0.00	3,147.00	-3,147.00
570735 01-7230-280-0000-3600-5716-6940-0	MSHS Bowling Shuttle - May 2014	0.00	3,147.00	0.00	0.00	-3,147.00	3,147.00
980005 01-0000-000-0000-0000-9850-0000-0	Expenditures - Journal Entry	3,147.00	0.00	0.00	0.00	0.00	3,147.00
910001 01-0000-000-0000-0000-9110-0000-0	Cash - Journal Entry	0.00	3,147.00	0.00	0.00	0.00	-3,147.00
980237 01-7230-000-0000-0000-9850-0000-0	Expenditures - Journal Entry	00.00	3,147.00	0.00	0.00	0.00	-3,147.00
910069 01-7230-000-0000-0000-9110-0000-0	Cash - Journal Entry	3,147.00	0.00	0.00	0.00	0.00	3,147.00
	Totals:	9,441.00	9,441.00	0.00	0.00	0.00	0.00

Total Transactions: 6

Account Summary

Fund	Resource Object	Object	Debit Amount	Credit Amount	Budget	Encumbrance	Expenditure	Balance
11	0000	5000	3,147.00	0.00	00:0	0.00	3,147.00	-3,147.00
11	0000	9110	0.00	3,147.00	00.0	0.00	0.00	-3,147.00
11	0000	0886	3,147.00	0.00	0.00	0.00	00.00	3,147.00
)1	7230	5000	0.00	3,147.00	0.00	0.00	-3,147.00	3,147.00
01	7230	9110	3,147.00	0.00	0.00	0.00	0.00	3,147.00
01	7230	9850	0.00	3,147.00	0.00	0.00	00.00	-3,147.00
Fund 01 Totals	Fotals		9,441.00	9,441.00	0.00	0.00	0.00	0.00
	G	Grand Totals:	9,441.00	9,441.00	0.00	0.00	00.0	0.00

STATE FUNDING INCORPORATED INTO LCFF

District Name populates with CDS code ETAA Updated FCMAT

Ezequiel Tatoya Alvarado Academy Charter

107938 06/20/14

5 digit District code or 6+ digit School code (from the CDS code) Floor Funding per ADA District Charter **NEWLY OPERATIONAL CHARTER SCHOOL** Year that charter starts operation (select from drop down list) IMPORTANTI Leave as "Select Year" if not Select Year developing a new Charter School calculation. Complete the following for the school district in which the newly operational charter school is located. (If located in more than one district, use the one with the highest PY funding per ADA.) District's CDS code Rate ADA NEW in 2013-14 District 12-13 rates per ADA: Floor BRL Other BRL Categorical Floor Rate per ADA NEW in 2014-15 or later LCFF Floor (Summary tab, row 7) District PY totals: Gap Funding (Summary tab, row 8) Funded ADA (Graphs tab, row 63) Floor Rate per ADA Base Revenue Limit per ADA Meals/BTSA Add-on per ADA Total (before deficit) Floor BRL rate per ADA Charter Gen. Purpose 1,918,737 12-13 Charter ADA 371 Floor Charter GP rate per ADA 5,173.19 12-13 Other RL items (UI, PERS adj., Special PERS adj., Special Adj, Misc. Adj, etc.) 12-13 ADA (includes NSS, excludes Charter BG offset) Floor Other BRL per ADA Minimum State Aid Funding per ADA District Charter 12-13 Revenue Limit ADA excluding NSS ADA and Charter School Block Grant Offset ADA 12-13 Base Revenue Limit per ADA including AB851 adjustments Subtotal 12-13 Other RL Items subject to deficit Subtotal * Deficit 12-13 Other RL Items not subject to deficit (UI, PERS adj., etc.) Total 12-13 RL / Charter Gen. Purpose ########## 12-13 Total ADA (Revenue Limit and NSS, excluding Charter School Block Grant Offset ADA for districts) 370.90 Minimum State Aid Funding per ADA 5,173.19 **Economic Recovery Target (ERT) rates** (effective 2014-15 pending legislation 12-13 Undeficited RL / Charter Gen. Purpose 2,468,527.43 42238.025(c)) 12-13 ADA 370.90 12-13 Undeficited rate per ADA 6,655.51 X 13-14 COLA 1.0157 X 1.94% COLA for 14-15 thru 20-21 1.143964124 7,733.20 ERT General Purpose Funding / ADA BASIC AID DISTRICTS FAIR SHARE CALCULATION 8.92% 2012-13 Undeficited RL Multiplied by 8.92% 2012-13 Excess Property Tax Fair Share Reduction as limited by ceiling of Excess Tax & or Categoricals Fair Share Fair Share per CDE advance apportionment CDE Schedule Re-Certified June 2013 2011-12 Fair Share taken in 2012-13 \$ **RDA Asset Liquidation Revenues** 2014-15 Fair Share reduction w RDA fix \$ (effective 2014-15 pending legislation 2014-15 on Fair Share Reduction as limited 42238.03(a)(2)(B))

Excess Taxes

by the lessor of Categoricals or 2012-13

STATE FUNDING INCORPORATED INTO LCFF

District Name populates with CDS code ETAA Updated FCMAT

Ezequiel Tatoya Alvarado Academy Charter

CATEGO	RICAL FUNDING REPEALED	WITH LCC		or 6+ digit School code (from	the CDS co
PCA			2012-13	Before Sec 12.42	
run	Fund	Title	Award	Reduction	
2013-14	State Budget Formula				
24390	6110-144-0001	Administrator Training Program			
23434	6110-156-0001	Adult Education		_	
23900	6110-240-0001	Advanced Placement Int Bac		_	
24807	6110-265-0001	Arts & Music Block Grant	3,867	4,824	
		Bilingual Teacher Training	3,007	4,024	
		& Reader Services for the Blind			
23786	6110-193-0001	& Teacher Peer Review	-	_	
	6360-101-0001	Alternative Certification Programs	_		
24120	6110-242-0001	CA Assoc Student Councils	_	-	
24732	6110-204-0001	CA High School Exit Exam	_		
24000	6110-198-0001	CalSAFE	_		
24918	6110-227-0001	CBET	-	-	
24856	6110-267-0001	Certificated Staff Mentoring	-	-	
23721	6110-211-0001(1)	Charter School Categorical BG	152 566	*****	
24994	6110-211-0001(2)	Charter School In-Lieu of EIA	152,566	190,327	
24879	6110-268-0001	Child Oral Health Assessments	193,336	193,336	
24122	6110-208-0001	Civic Education	-	-	
23498	6110-232-0001	Class Size Reduction (9th grade)	-	•	
23141	6110-190-0001	Community Day Schools	•	•	
10127	Added at May Revise	CDS Mandatorily Expelled	•	•	
23695	6110-188-0001		•	• .	
	6110-188-0001 EH	Deferred Maintenance	-	-	
23654	6110-128-0001	Deferred Maintenance - Extreme Hardship	-	-	
23975	6110-121-0001	Economic Impact Aid	•	•	
23856	6110-124-0001	Educational Tech CTAP	-	•	
23366	6110-111-0001(1)	Gifted & Talented	-	-	
23123		Home to School Transportation	-	•	
24418	6110-111-0001(2)	Sm District Bus Replacement	-	-	
24410	6110-189-0001	Inst Materials Block Grant	-	-	
24389	5110-682-0001	K-3 CSR12-13	142,443	142,443	
	6110-137-0001	Math & Reading Prof Development	-	-	
24042	6110-195-0001	Natl Board Certification Incentive	-	•	
25154	6110-212-0001	New Charter Categorical BG	-	•	
24806	6110-260-0001	PE Teacher Incentive Grants	29,350	36,614	
24716	6110-245-0001	Prof Development BG	-	-	
24715	6110-243-0001	Pupil Retention BG	-	-	
	6110-105-0001	Regional Occupational Programs	-	-	
24718	6110-247-0001	Sch & Library Improvement BG	-	- `	
	6110-248-0001	Sch Safety Consolidated Competitive	-	-	
23718	6110-228-0001	School Safety Block Grant	-	•	
24456	6110-104-0001	Supplemental Instruction	7,536	9,401	
	0; 6110-108-0001	Supplemental Sch Counseling	-	-	
24717	6110-246-0001	Targeted Instructional Improvement	-	-	
24713	6110-244-0001	Teacher Credentialling BG	•	-	
23151	6110-209-0001	Teacher Dismissal Apportionment	-	-	
		MANUAL ADJUSTMENTS TO PRE-FILL AMOUNTS	1947 P. S. (28)	Section 1	
	Total Categorical Program	m Funding incorporated into LCFF	F20.000	1000	
	Total Categorical Program	m Funding before Section 12-12	529,098	*****	
	Categorical funding non-	m Funding before Section 12.42 reduction		576,945	
	-accounce running per /	ADA incorporated into ERT		1,555.53	
			District	Charter	
TOTAL STA	ATE AID		-	2,115,349	
OTAL EN	TITI EMENT IN 2012 12 (D)	/PG + CATEGORICALS LESS TAIR SHARE			
OTAL DIV	17. LEWIEW IN 2012-13 (RL) 12-13 ENTITLEMENT PER AI	/BG + CATEGORICALS LESS FAIR SHARE)		2,447,835	
JIML 20.	re-ra ciatiliciaiciai bek Vi	UA .	6,600		

	for 2013-14 thro				
Ezequiel Tafoya Alvarad	do Academy - E	TAA Updated F	CMAT		6/20/14
	2013-14	2014-15	2015-16	2016-17	
COLA	1.57%	0.86%	2.12%	2.30%	
GAP Funding rate	11.78%	28.05%	33.95%	21.67%	
Estimated Property Taxes			10.		
Less In-Lieu transfer	-	-	-		
Total Local Revenue	-	-	-	_	
Statewide 90th percentile rate	12,750				
ENROLLMENT AND UNDUPLICATED	COUNT				
Enrollment	Unduplicated Count	Unduplicated %			
2013-14	Count		1 yr average		
2014-15		3	2 yr average		
2015-16		0.00%	3 yr average		
2016-17		i .	3 yr rolling avg		
2017-18		0.00%	3 yr rolling avg		
AVERAGE DAILY ATTENDANCE (ADA Enter ADA. Calculator will use great School General Purpose BG offset: & Enter Regular ADA by grade span. En ADA ADA to use:	er of total curren enter <u>ONLY</u> the Di	strict's ADA, not t	he Charter Scho	ol's ADA.	ed Charter 2016-17
Grades K-3					
Grades 4-6 P-2 (Annual for SDC					
Grades 7-8 ext. year)					
Grades 9-12 Ungraded (enter here OR in spans above)					
NPS, NPS-LCI, CDS:		<u> </u>			
K-3					
4-6					
7-8					
9-12 Ungraded (enter here O	P in snans ahovel				
COE operated (Community School, S	-				
K-3	,				
4-6					
7-8 P-2 / Annual					
9-12 Ungraded (enter here O	R in chanc ahoval			l	
TOTAL	it iii spans asove,		-		-
CHARTER ADA ADJUSTMENT					
ADA transfer from District to Charter	between FY	2013-14	2014-15	2015-16	2016-17
Grades K-3					
Grades 4-6					
Grades 7-8 Grades 9-12					
Ungraded (enter here O	R in spans above)				
	• ·	-	-	-	-
ADA transfer from Charter to District	between FY				
Grades K-3 Grades 4-6					
Grades 7-8					
Grades 9-12					
Ungraded (enter here O	R in spans above)				
	:	-	-	-	-

School District Data Elements required to calculate the LCFF for 2013-14 through 2016-17 Ezequiel Tafoya Alvarado Academy - ETAA Updated FCMAT 6/20/14

	110ya Aivai au	o Academy - E	IWW ohneren	FCIVIA		0/20/1-
LCFF ADA	4					
Calculator will use gr	eater of total cu	irrent or prior yes	ar ADA where a	appropriate 2013-14		
			Funded	2013-14 NPS, CDS, &	Distributed	
	40 DO	4 4 D3			(Ungraded)	Total
Grade Span	2012-13 P2	2013-14 P2	NSS ADA	COE operated	(Ungraucu)	lutai
Grades K-3	-	-	-	-	-	
Grades 4-6	-	-	-	. -	-	-
Grades 7-8	-	-	-	-	-	
Grades 9-12	-	-	*	-	-	
Ungr.Charter Shift	-					
Ungraded	-		,			
SUBTOTAL	-	-	:			
· · · · · · · · · · · · · · · · · · ·						
Declining or Increasin	g ADA	No Change				
Ungraded CY funded		<u>.</u> -				
NSS				_		
TOTAL ADA	_		<u>.</u>		_	
				2014-15		
•			Funded	NPS, CDS, &	Distributed	
Grade Span	2013-14 P2	2014-15 P2	NSS ADA	COE operated	(Ungraded)	Total
Grades K-3	-	-	-	-	-	-
Grades 4-6	-	-	-	-	-	-
Grades 7-8	-	-	-	-	-	-
Grades 9-12	-	-	-	-	-	-
Ungr.Charter Shift	-					
Ungraded	-	•				
SUBTOTAL	**	-				
•		-				
Declining or Increasing	g ADA	No Change				
Ungraded CY funded		-				
NSS	-	-				
TOTAL ADA	CLANACOPATE WARMS CHARLES TO STREET	-		-	-	
-				2015-16		
•			Funded	NPS, CDS, &	Distributed	
Grade Span	2014-15 P2	2015-16 P2	NSS ADA	COE operated	(Ungraded)	Total
Grades K-3		-		-		•
Grades 4-6	-	-	-	-	-	•
Grades 7-8	-	-	-	-	_	•
Grades 9-12	-	-	-	-	-	-
Ungr.Charter Shift	_					
Ungraded	-	-				
SUBTOTAL	_	_				
	<u> </u>	-				
Declining or Increasing	g ADA	No Change				
***************************************	3.1	•				
		-				
Ungraded CY funded NSS	-	-				

School District Data Elements required to calculate the LCFF for 2013-14 through 2016-17

Ezequiei Ta	iloya Alvarad	o Academy - E	i AA Opuateu	FUNIT		6/20/
				2016-17		
•			Funded	NPS, CDS, &	Distributed	
Grade Span	2015-16 P2	2016-17 P2	NSS ADA	COE operated	(Ungraded)	Total
Grades K-3	~	-	-	-		•
Grades 4-6	-	-	-	-	-	•
Grades 7-8	-	-	-	-	-	•
Grades 9-12	_	-	-	-	-	-
Ungr.Charter Shift	-					
Ungraded	-	-				
SUBTOTAL	-	-				
•		-				
Declining or Increasing	g ADA	No Change				
Ungraded CY funded		-				
NSS	-	-				
TOTAL ADA	-	•	-	-	-	-

	Charter School	Data Elements red	-	ate the LCFF	
Fzeguie	el Tafova Alvara	for 2013-14 throu do Academy - ET/	_	MAT	6/20/14
Ezcquii	er raioya Aivara			2015-16	2016-17
COLA		2013-14	2014-15 0.86%	2.12%	2.30%
GAP Funding rate		11.78%	28.05%	33.95%	21.67%
In-Lieu of Property	Tav	337,440	337,440	337,440	337,440
		CDE Exhibit: Charter			
COE use Line B-3, El	HS use Line B-5, Uni	ified use Line E-5. Asl	k sponsoring Disti	rict to provide esti	mate
Statewide 90th per	centile rate	12,750 -			
ENROLLMENT AND	UNDUPLICATED C	OUNT	KANON AND THE PARTY OF THE PART		
		Unduplicated	Unduplicated		
	Enrollment	Count	% 	4	
2013-14	381,00	the book of the and between seasons and the control of the control		1 yr average 2 yr average	
2014-15 2015-16	404.00 404.00	AND STREET, CALLES AND AND AND AND AND AND AND AND AND AND		2 yr average 3 yr average	
2015-16	404.00			3 yr rolling avg	
2016-17	404.00	per and a service in the last of the service of the		3 yr rolling avg	
		322.00	57.0370	5 yr 10mmg 246	
UNDUPLICATED %					
		arter school is physic	cally located in. I	located in more	than one district,
enter % for the dist	rict with the highe District	st percentage.			
	Unduplicated %				
2012 14		1 yr average			
2013-14 2014-15	Sec. Amil Character and a second and a second and a second	2 yr average			
2014-15		3 yr average			
2015-10		3 yr rolling avg			
2017-18	Children and the Control of the Cont	3 yr rolling avg			
		1 /			
AVERAGE DAILY AT		.DA is always funded	l on Current Year		
Litter 12 Data - Not	e charter school A	DA IS GIVEYS TOTAL	2013		
Grade Span		2013-14 ADA	LCFF ADA	Ungr	Total
Grades K-3		189.25	189.25	-	189.25
Grades 4-6		118.80	118.80	-	118.80
Grades 7-8		59.05	59.05	-	59.05
Grades 9-12			-	-	-
Ungraded					
(or enter by grade) SUBTOTAL ADA		367.10	367.10		367.10
JUDIU IAL AUA		307.10			
Grade Span		2014-15 ADA	LCFF ADA	I-15 Ungr	Total
Grades K-3		193.30	193.30		193.30
		137.20	137.20	_	137.20
Grades 4-6		\$5.64 Device discount University and profession was in Civil	64.96	_	64.96
Grades 7-8		64.96	04.30	-	J4.50 -
Grades 9-12			-	-	
Ungraded					_
(or enter by grade)		205.46	205.46		395.46
SUBTOTAL ADA		395.46	395.46		273,40
		2045 46 454	2015		Total
Grade Span		2015-16 ADA	LCFF ADA	Ungr	Total
Grades K-3		193,30	193.30	-	193.30
Grades 4-6		137.20	137.20	-	137.20
Grades 7-8		64.96	64.96	-	64.96
Grades 9-12			-	-	-
Ungraded					
(or enter by grade)		**************************************	THE PROPERTY OF THE PROPERTY O		~
CURTOTAL ADA		205.46	395.46	-	395.46

395.46

SUBTOTAL ADA

395.46

395.46

		2016-1	17	
Grade Span	2016-17 ADA	LCFF ADA	Ungr	Total
Grades K-3	193.30	193.30	•	193.30
Grades 4-6	137.20	137.20	-	137.20
Grades 7-8	64.96	64.96	-	64.96
Grades 9-12 Ungraded (or enter by grade)		-	-	
SUBTOTAL ADA	395.46	395.46	-	395.46

School District Data Elements required to calculate the LCFF for 2013-14 through 2015-16

Ezequiel Tafoya Alvarado Academy - ETAA Updated FCMAT

6/20/14

Title 5 CCR §

K-3 Class Size Average - Adequate Progress Determination

Notes: If the district is operating under a collectively bargained alternative, leave this tab blank. Progress in 2013-14 may be determined by a separate local formula.

The calculator tab uses this first section to note if all of the district's schools meet adequate progress. The green section allows a district to have a record for each site.

Districts must either meet the alternatively bargained ratio,

OR make satisfactory progress towards 24:1, at EACH SCHOOL SITE

If the District doesn't meet either target it will NOT receive the K-3 grade-span adjustment and associated supplemental and concentration grant funding. This also results in less

Gap funding in the current year and a lower amount for prior year gap x ADA in out-years.

15498.3(e)

	2012-13	2013-14	2014-15	2015-16	2016-17
Target class size		24.00	24.00	24.00	24.00
GAP funding rate		11.78%	28.05%	33.95%	21.67%
MADE ADEQUATE PROGRESS?		YES	YES	YES	YES

1 K-3 Class Size - Progress toward target

Class Size Average in grades K-3 by School Site

School Site

Use this green bordered section as a modeling tool - you must complete the purple border area

to affect the calculator tab

15498.1(g)	
15498.1(g)	

15498.1(g)

	2012-13	2013-14	2014-15	2015-16	2016-17
Average Class Size					
Prior year target	E	24.00	24.00	24.00	24.00
Distance to target		0.00	0.00	0.00	0.00
Required progress		0.00	0.00	0.00	0.00
Max Class Size to make pr	rogress	24.00	24.00	24.00	24.00
MADE ADEQUATE PROGI	•	YES	YES	YES	YES

2 K-3 Class Size - Progress toward target

Class Size Average in grades K-3 by School Site

School Site

Use this green bordered section as a modeling tool - you must complete the purple border area to affect the calculator tab

	2012-13	2013-14	2014-15	2015-16	2016-17
Average Class Size				110	
Prior year target	I	24.00	24.00	24.00	24.00
Distance to target		0.00	0.00	0.00	0.00
Required progress		0.00	0.00	0.00	0.00
Max Class Size to make pr	ogress	24.00	24.00	24.00	24.00
MADE ADEQUATE PROGR	-	YES	YES	YES	YES

Class Size Average in grade	s K-3 by School Site		School .	Site	
Use this green bordered se	ction as a modeling to	ool - you must comp	lete the purple bo	rder area	
to affect the calculator tab					
	2012-13	2013-14	2014-15	2015-16	2016-17
Average Class Size					
Prior year target		24.00	24.00	24.00	24.0
Distance to target		0.00	0.00	0.00	0.0
Required progress		0.00	0.00	0.00	0.0
Max Class Size to make pro	gress	24.00	24.00	24.00	24.00
MADE ADEQUATE PROGRI	ESS?	YES	YES	YES	YES
K-3 Class Size - Progress to	ward target		A A A A A A A A A A A A A A A A A A A		
Class Size Average in grade	s K-3 by School Site		School .	Site	
Use this green bordered se	ction as a modeling to	ool - you must comp	lete the purple bo	rder area	
to affect the calculator tab			2011.45	2015 16	2016 17
A	2012-13	2013-14	2014-15	2015-16	2016-17
Average Class Size		34.00	24.00	24.00	24.0
Prior year target		24.00	24.00 0.00	0.00	0.0
Distance to target		0.00	0.00	0.00	0.0
Required progress		0.00		24.00	24.00
Max Class Size to make pro	22910	24.00	24.00	24.00	24.00
MADE ADEQUATE PROGRE	ESS?	YES	YES	YES	YES
MADE ADEQUATE PROGRE K-3 Class Size - Progress to Class Size Average in grade:	ess? ward target s K-3 by School Site		School .	Site	YES
MADE ADEQUATE PROGRE K-3 Class Size - Progress to	ess? ward target s K-3 by School Site		School .	Site	YES
MADE ADEQUATE PROGRE K-3 Class Size - Progress to Class Size Average in grade: Use this green bordered se	ess? ward target s K-3 by School Site		School .	Site	YES 2016-17
MADE ADEQUATE PROGRE K-3 Class Size - Progress to Class Size Average in grade: Use this green bordered se to affect the calculator tab	ess? ward target s K-3 by School Site ction as a modeling to	pol - you must comp 2013-14	School : lete the purple bo 2014-15	Site rder area 2015-16	2016-17
MADE ADEQUATE PROGRE K-3 Class Size - Progress to Class Size Average in grade: Use this green bordered se to affect the calculator tab Average Class Size	ess? ward target s K-3 by School Site ction as a modeling to	2013-14 24.00	School : lete the purple bo 2014-15	Site rder area 2015-16 24.00	2016-17
MADE ADEQUATE PROGRE K-3 Class Size - Progress to Class Size Average in grade: Use this green bordered se	ess? ward target s K-3 by School Site ction as a modeling to	2013-14 24.00 0.00	School : lete the purple bo 2014-15 24.00 0.00	2015-16 24.00 0.00	2016-17 24.0 0.0
K-3 Class Size - Progress to Class Size Average in grade: Use this green bordered set to affect the calculator tab Average Class Size Prior year target Distance to target Required progress	ess? ward target s K-3 by School Site ction as a modeling to 2012-13	2013-14 24.00 0.00 0.00	School : lete the purple bo 2014-15 24.00 0.00 0.00	2015-16 24.00 0.00 0.00	2016-17 24.0 0.0 0.0
K-3 Class Size - Progress to Class Size Average in grade: Use this green bordered set to affect the calculator tab Average Class Size Prior year target Distance to target Required progress Max Class Size to make pro	ess? ward target s K-3 by School Site ction as a modeling to 2012-13 gress	2013-14 24.00 0.00 0.00 24.00	School : lete the purple bo 2014-15 24.00 0.00 0.00 24.00	2015-16 24.00 0.00 0.00 24.00	2016-17 24.0 0.0 0.0 24.00
K-3 Class Size - Progress to Class Size Average in grade: Use this green bordered set to affect the calculator tab Average Class Size Prior year target Distance to target Required progress Max Class Size to make pro	ess? ward target s K-3 by School Site ction as a modeling to 2012-13 gress	2013-14 24.00 0.00 0.00	School : lete the purple bo 2014-15 24.00 0.00 0.00	2015-16 24.00 0.00 0.00	2016-17 24.0 0.0 0.0
MADE ADEQUATE PROGRE K-3 Class Size - Progress to Class Size Average in grade: Use this green bordered set to affect the calculator tab Average Class Size Prior year target Distance to target	ess? ward target s K-3 by School Site ction as a modeling to 2012-13 gress ess?	2013-14 24.00 0.00 0.00 24.00	School : lete the purple bo 2014-15 24.00 0.00 0.00 24.00	2015-16 24.00 0.00 0.00 24.00	2016-17 24.0 0.0 0.0 24.00
MADE ADEQUATE PROGRE K-3 Class Size - Progress to Class Size Average in grade: Use this green bordered set to affect the calculator tab Average Class Size Prior year target Distance to target Required progress Max Class Size to make pro MADE ADEQUATE PROGRE K-3 Class Size - Progress to	ess? ward target s K-3 by School Site ction as a modeling to 2012-13 gress ess? ward target	2013-14 24.00 0.00 0.00 24.00	School : lete the purple bo 2014-15 24.00 0.00 0.00 24.00	2015-16 24.00 0.00 0.00 24.00 YES	2016-17 24.0 0.0 0.0 24.00
K-3 Class Size - Progress to Class Size Average in grade: Use this green bordered set to affect the calculator tab Average Class Size Prior year target Distance to target Required progress Max Class Size to make pro MADE ADEQUATE PROGRE	ess? ward target s K-3 by School Site ction as a modeling to 2012-13 gress ess? ward target s K-3 by School Site	2013-14 24.00 0.00 0.00 24.00 YES	School : lete the purple bo 2014-15 24.00 0.00 0.00 24.00 YES	2015-16 24.00 0.00 0.00 24.00 YES	2016-17 24.0 0.0 0.0 24.00
MADE ADEQUATE PROGRE K-3 Class Size - Progress to Class Size Average in grade: Use this green bordered set to affect the calculator tab Average Class Size Prior year target Distance to target Required progress Max Class Size to make pro MADE ADEQUATE PROGRE K-3 Class Size - Progress to Class Size Average in grade: Use this green bordered see	ward target s K-3 by School Site ction as a modeling to 2012-13 gress ess? ward target s K-3 by School Site ction as a modeling to	2013-14 24.00 0.00 0.00 24.00 YES	School : lete the purple bo 2014-15 24.00 0.00 0.00 24.00 YES School : lete the purple bo	2015-16 24.00 0.00 0.00 24.00 YES	2016-17 24.0 0.0 0.0 24.00
K-3 Class Size - Progress to Class Size Average in grade: Use this green bordered set to affect the calculator tab Average Class Size Prior year target Distance to target Required progress Max Class Size to make pro MADE ADEQUATE PROGRE K-3 Class Size - Progress to Class Size Average in grade: Use this green bordered set to affect the calculator tab	ess? ward target s K-3 by School Site ction as a modeling to 2012-13 gress ess? ward target s K-3 by School Site	2013-14 24.00 0.00 0.00 24.00 YES	School : lete the purple bo 2014-15 24.00 0.00 0.00 24.00 YES	2015-16 24.00 0.00 0.00 24.00 YES	2016-17 24.0 0.0 0.0 24.00 YES
K-3 Class Size - Progress to Class Size Average in grade: Use this green bordered set to affect the calculator tab Average Class Size Prior year target Distance to target Required progress Max Class Size to make pro MADE ADEQUATE PROGRE K-3 Class Size - Progress to Class Size Average in grade: Use this green bordered set to affect the calculator tab Average Class Size	ward target s K-3 by School Site ction as a modeling to 2012-13 gress ess? ward target s K-3 by School Site ction as a modeling to	2013-14 24.00 0.00 0.00 24.00 YES pol - you must comp	School lete the purple bo 2014-15 24.00 0.00 0.00 24.00 YES School lete the purple bo	2015-16 24.00 0.00 0.00 24.00 YES Site rder area 2015-16	2016-17 24.00 0.0 0.0 24.00 YES
K-3 Class Size - Progress to Class Size Average in grade: Use this green bordered set to affect the calculator tab Average Class Size Prior year target Distance to target Required progress Max Class Size to make pro MADE ADEQUATE PROGRE K-3 Class Size - Progress to Class Size Average in grade: Use this green bordered set to affect the calculator tab Average Class Size Prior year target	ward target s K-3 by School Site ction as a modeling to 2012-13 gress ess? ward target s K-3 by School Site ction as a modeling to	2013-14 24.00 0.00 0.00 24.00 YES 2013-14	School : lete the purple bo 2014-15 24.00 0.00 0.00 24.00 YES School : lete the purple bo 2014-15	2015-16 24.00 0.00 0.00 24.00 YES Site rder area 2015-16	2016-17 24.00 0.0 24.00 YES 2016-17
K-3 Class Size - Progress to Class Size Average in grade: Use this green bordered set to affect the calculator tab Average Class Size Prior year target Distance to target Required progress Max Class Size to make pro MADE ADEQUATE PROGRE K-3 Class Size - Progress to Class Size Average in grade: Use this green bordered set to affect the calculator tab Average Class Size Prior year target Distance to target	ward target s K-3 by School Site ction as a modeling to 2012-13 gress ess? ward target s K-3 by School Site ction as a modeling to	2013-14 24.00 0.00 24.00 YES 2013-14 24.00 0.00	School : lete the purple bo 2014-15 24.00 0.00 0.00 24.00 YES School : lete the purple bo 2014-15	2015-16 24.00 0.00 24.00 YES Site rder area 2015-16	2016-17 24.00 0.00 24.00 YES 2016-17
MADE ADEQUATE PROGRE K-3 Class Size - Progress to Class Size Average in grade: Use this green bordered set to affect the calculator tab Average Class Size Prior year target Distance to target Required progress Max Class Size to make pro MADE ADEQUATE PROGRE K-3 Class Size - Progress to Class Size Average in grade: Use this green bordered see	ess? ward target s K-3 by School Site ction as a modeling to 2012-13 gress ess? ward target s K-3 by School Site ction as a modeling to 2012-13	2013-14 24.00 0.00 0.00 24.00 YES 2013-14	School : lete the purple bo 2014-15 24.00 0.00 0.00 24.00 YES School : lete the purple bo 2014-15	2015-16 24.00 0.00 0.00 24.00 YES Site rder area 2015-16	2016-17 24.00 0.00 24.00 YES 2016-17

_	ward target	\$****			
Class Size Average in grades			School .	AND THE PERSON NAMED OF TH	
Use this green bordered sector affect the calculator tab	ction as a modeling to	ool - you must comp	lete the purple bo	rder area	
	2012-13	2013-14	2014-15	2015-16	2016-17
Average Class Size					
Prior year target	Section and the section of the secti	24.00	24.00	24.00	24.0
Distance to target		0.00	0.00	0.00	0.0
Required progress		0.00	0.00	0.00	0.0
Max Class Size to make prog	gress	24.00	24.00	24.00	24.00
MADE ADEQUATE PROGRE	:55?	YES	YES	YES	YES
K-3 Class Size - Progress to	ward target	en de la mandida conseguina de la terrorio de la conseguina de la conseguina de la conseguina de la conseguina		<u>. Twa tan in the transfer of </u>	
Class Size Average in grades	K-3 by School Site		School .	Site	
Use this green bordered sec		ool - vou must comp	lete the purple bo	rder area	
to affect the calculator tab	3	,			
	2012 12	2013-14	2014-15	2015-16	2016-17
Average Class Size	2012-13	7017 <u>-</u> 14	201 4- 13	2010 10	
ŭ		34.00	24,00	24.00	24.0
Prior year target		24.00		0.00	0.0
Distance to target		0.00 0.00	0.00 0.00	0.00	0.0
Required progress		24.00	24.00	24.00	24.00
Max Class Size to make prog	•			YES	
IVIALLE ALLEURIATE PRUCERE	55 £	YES	(E)	153	YES
MADE ADEQUATE PROGRES	35f	YES	YES	123	152
•		YES	Silver was projected that by Malanti Branza philosophy services who con-		165
K-3 Class Size - Progress tov Class Size Average in grades	ward target K-3 by School Site	pane.	School .	Site	113
K-3 Class Size - Progress tov	ward target K-3 by School Site	pane.	School .	Site	165
K-3 Class Size - Progress tow Class Size Average in grades Use this green bordered sec	ward target K-3 by School Site	pane.	School .	Site	2016-17
K-3 Class Size - Progress tow Class Size Average in grades Use this green bordered sec	ward target : K-3 by School Site :tion as a modeling to	pol - you must comp	School : Sch	Site rder area 2015-16	2016-17
K-3 Class Size - Progress tov Class Size Average in grades Use this green bordered sec to affect the calculator tab	ward target : K-3 by School Site :tion as a modeling to	pol - you must comp	School : lete the purple bo	2015-16 24.00	2016-17
K-3 Class Size - Progress tow Class Size Average in grades Use this green bordered secto affect the calculator tab Average Class Size Prior year target Distance to target	ward target : K-3 by School Site :tion as a modeling to	2013-14 24.00 0.00	School : lete the purple bo 2014-15 24.00 0.00	2015-16 24,00 0.00	2016-17 24.0 0.0
K-3 Class Size - Progress tow Class Size Average in grades Use this green bordered secto affect the calculator tab Average Class Size Prior year target Distance to target Required progress	ward target K-3 by School Site tion as a modeling to 2012-13	2013-14 24.00 0.00 0.00	School : lete the purple bo 2014-15 24.00 0.00 0.00 0.00	2015-16 24.00 0.00 0.00	2016-17 24.0 0.0 0.0
K-3 Class Size - Progress tow Class Size Average in grades Use this green bordered sec to affect the calculator tab Average Class Size Prior year target Distance to target Required progress Max Class Size to make prog	ward target K-3 by School Site tion as a modeling to 2012-13	2013-14 24.00 0.00 0.00 24.00	School lete the purple bo 2014-15 24.00 0.00 0.00 24.00	2015-16 24.00 0.00 0.00 24.00	2016-17 24.0 0.0 0.0 24.00
K-3 Class Size - Progress tow Class Size Average in grades Use this green bordered secto affect the calculator tab Average Class Size Prior year target Distance to target Required progress	ward target K-3 by School Site tion as a modeling to 2012-13	2013-14 24.00 0.00 0.00	School : lete the purple bo 2014-15 24.00 0.00 0.00 0.00	2015-16 24.00 0.00 0.00	2016-17 24.0 0.0 0.0
K-3 Class Size - Progress tov Class Size Average in grades Use this green bordered sec to affect the calculator tab Average Class Size Prior year target Distance to target Required progress Max Class Size to make prog MADE ADEQUATE PROGRES	ward target K-3 by School Site stion as a modeling to 2012-13 gress ss?	2013-14 24.00 0.00 0.00 24.00	School lete the purple bo 2014-15 24.00 0.00 0.00 24.00	2015-16 24.00 0.00 0.00 24.00	2016-17 24.0 0.0 0.0 24.00
K-3 Class Size - Progress tow Class Size Average in grades Use this green bordered sec to affect the calculator tab Average Class Size Prior year target Distance to target Required progress Max Class Size to make prog MADE ADEQUATE PROGRES K-3 Class Size - Progress tow	ward target K-3 by School Site tion as a modeling to 2012-13 gress SS?	2013-14 24.00 0.00 0.00 24.00	2014-15 24.00 0.00 0.00 24.00 YES	2015-16 24.00 0.00 0.00 24.00 YES	2016-17 24.0 0.0 0.0 24.00
K-3 Class Size - Progress tow Class Size Average in grades Use this green bordered secto affect the calculator tab Average Class Size Prior year target Distance to target Required progress Max Class Size to make prog MADE ADEQUATE PROGRES K-3 Class Size - Progress tow Class Size Average in grades	ward target K-3 by School Site tion as a modeling to 2012-13 gress SS? ward target K-3 by School Site	2013-14 24.00 0.00 0.00 24.00 YES	School lete the purple bo 2014-15 24.00 0.00 0.00 24.00 YES	2015-16 24.00 0.00 0.00 24.00 YES	2016-17 24.0 0.0 0.0 24.00
K-3 Class Size - Progress tow Class Size Average in grades Use this green bordered secto affect the calculator tab Average Class Size Prior year target Distance to target Required progress Max Class Size to make prog MADE ADEQUATE PROGRES K-3 Class Size - Progress tow	ward target K-3 by School Site tion as a modeling to 2012-13 gress SS? ward target K-3 by School Site	2013-14 24.00 0.00 0.00 24.00 YES	School lete the purple bo 2014-15 24.00 0.00 0.00 24.00 YES	2015-16 24.00 0.00 0.00 24.00 YES	2016-17 24.0 0.0 0.0 24.00
K-3 Class Size - Progress tow Class Size Average in grades Use this green bordered secto affect the calculator tab Average Class Size Prior year target Distance to target Required progress Max Class Size to make prog MADE ADEQUATE PROGRES K-3 Class Size - Progress tow Class Size Average in grades Use this green bordered sectors	ward target K-3 by School Site tion as a modeling to 2012-13 gress SS? ward target K-3 by School Site	2013-14 24.00 0.00 0.00 24.00 YES	School lete the purple bo 2014-15 24.00 0.00 0.00 24.00 YES	2015-16 24.00 0.00 0.00 24.00 YES	2016-17 24.0 0.0 0.0 24.00
K-3 Class Size - Progress tow Class Size Average in grades Use this green bordered secto affect the calculator tab Average Class Size Prior year target Distance to target Required progress Max Class Size to make prog MADE ADEQUATE PROGRES K-3 Class Size - Progress tow Class Size Average in grades Use this green bordered secto affect the calculator tab	ward target K-3 by School Site and the stion as a modeling to 2012-13 gress sss? ward target K-3 by School Site tion as a modeling to 2012 and	2013-14 24.00 0.00 0.00 24.00 YES	School : lete the purple bo 2014-15 24.00 0.00 0.00 24.00 YES School :	2015-16 24.00 0.00 0.00 24.00 YES	2016-17 24.0 0.0 0.0 24.0 YES
K-3 Class Size - Progress tow Class Size Average in grades Use this green bordered secto affect the calculator tab Average Class Size Prior year target Distance to target Required progress Max Class Size to make prog MADE ADEQUATE PROGRES K-3 Class Size - Progress tow Class Size Average in grades Use this green bordered sectors	ward target K-3 by School Site and the stion as a modeling to 2012-13 gress sss? ward target K-3 by School Site tion as a modeling to 2012 and	2013-14 24.00 0.00 0.00 24.00 YES	School : lete the purple bo 2014-15 24.00 0.00 0.00 24.00 YES School :	2015-16 24.00 0.00 0.00 24.00 YES	2016-17 24.0 0.0 0.0 24.00 YES
K-3 Class Size - Progress tow Class Size Average in grades Use this green bordered secto affect the calculator tab Average Class Size Prior year target Distance to target Required progress Max Class Size to make prog MADE ADEQUATE PROGRES K-3 Class Size - Progress tow Class Size Average in grades Use this green bordered secto affect the calculator tab Average Class Size	ward target K-3 by School Site and the stion as a modeling to 2012-13 gress sss? ward target K-3 by School Site tion as a modeling to 2012 and	2013-14 24.00 0.00 0.00 24.00 YES pol - you must comp	School lete the purple bo 2014-15 24.00 0.00 0.00 24.00 YES School lete the purple bo 2014-15	2015-16 24.00 0.00 0.00 24.00 YES Site rder area 2015-16	2016-17 24.0 0.0 0.0 24.00 YES 2016-17
K-3 Class Size - Progress tow Class Size Average in grades Use this green bordered secto affect the calculator tab Average Class Size Prior year target Distance to target Required progress Max Class Size to make prog MADE ADEQUATE PROGRES K-3 Class Size - Progress tow Class Size Average in grades Use this green bordered secto affect the calculator tab Average Class Size Prior year target	ward target K-3 by School Site and the stion as a modeling to 2012-13 gress sss? ward target K-3 by School Site tion as a modeling to 2012 and	2013-14 24.00 0.00 0.00 24.00 YES 2013-14	School lete the purple bo 2014-15 24.00 0.00 0.00 24.00 YES School : lete the purple bo 2014-15	2015-16 24.00 0.00 0.00 24.00 YES Site rder area 2015-16	2016-17 24.0 0.0 0.0 24.00 YES 2016-17
K-3 Class Size - Progress tow Class Size Average in grades Use this green bordered secto affect the calculator tab Average Class Size Prior year target Distance to target Required progress Max Class Size to make prog MADE ADEQUATE PROGRES K-3 Class Size - Progress tow Class Size Average in grades Use this green bordered secto affect the calculator tab Average Class Size Prior year target Distance to target	ward target K-3 by School Site tion as a modeling to 2012-13 gress SS? ward target K-3 by School Site tion as a modeling to 2012-13	2013-14 24.00 0.00 24.00 YES 2013-14 24.00 0.00 24.00 Online you must comp	School lete the purple bo 2014-15 24.00 0.00 0.00 24.00 YES School lete the purple bo 2014-15	2015-16 24.00 0.00 0.00 24.00 YES Site rder area 2015-16	2016-17 24.0 0.0 0.0 24.00 YES

L1 K-3 Class Size - Progress t	• •	graviet			
Class Size Average in grad	•		School .	STATE OF THE PROPERTY OF THE P	
Use this green bordered s to affect the calculator tal	_	ool - you must comp	lete the purple bo	order area	
	2012-13	2013-14	2014-15	2015-16	2016-17
Average Class Size					
Prior year target		24.00	24.00	24.00	24.00
Distance to target		0.00	0.00	0.00	0.00
Required progress		0.00	0.00	0.00	0.00
Max Class Size to make pr	J	24.00	24.00	24.00	24.00
MADE ADEQUATE PROGR	RESS?	YES	YES	YES	YES
2 K-3 Class Size - Progress t	oward target		merco-kantokaraooonseskuda mees		
Class Size Average in grade	es K-3 by School Site		School :	Site	
Use this green bordered so to affect the calculator tab	•	ol - you must comp	lete the purple bo	rder area	
	2012-13	2013-14	2014-15	2015-16	2016-17
Average Class Size					
Prior year target	***************************************	24.00	24.00	24.00	24.0
Distance to target		0.00	0.00	0.00	0.00
Required progress		0.00	0.00	0.00	0.00
Max Class Size to make pro	ogress	24.00	24.00	24.00	24.00
•					
MADE ADEQUATE PROGR	RESS?	YES	YES	YES	YES
•	oward target es K-3 by School Site		School S	Site	YES
MADE ADEQUATE PROGR 3 K-3 Class Size - Progress to Class Size Average in grade	oward target es K-3 by School Site ection as a modeling to	ol - you must comp	School s lete the purple bo	Site rder area	
MADE ADEQUATE PROGR K-3 Class Size - Progress to Class Size Average in grade Use this green bordered se to affect the calculator tab	oward target es K-3 by School Site ection as a modeling to		School S	Site	YES 2016-17
MADE ADEQUATE PROGR K-3 Class Size - Progress to Class Size Average in grade Use this green bordered se to affect the calculator tab Average Class Size	oward target es K-3 by School Site ection as a modeling to	ol - you must comp 2013-14	School S lete the purple bo 2014-15	Site rder area 2015-16	2016-17
MADE ADEQUATE PROGR 8 K-3 Class Size - Progress to Class Size Average in grade Use this green bordered se to affect the calculator tab Average Class Size Prior year target	oward target es K-3 by School Site ection as a modeling to	ol - you must comp 2013-14 24.00	School Slete the purple bo	Site rder area 2015-16 24.00	2016-17
MADE ADEQUATE PROGR K-3 Class Size - Progress to Class Size Average in grade Use this green bordered se to affect the calculator tab Average Class Size Prior year target Distance to target	oward target es K-3 by School Site ection as a modeling to	ol - you must comp 2013-14 24.00 0.00	School 3 lete the purple bo 2014-15 24.00 0.00	Site rder area 2015-16 24.00 0.00	2016-17 24.00 0.00
MADE ADEQUATE PROGR K-3 Class Size - Progress to Class Size Average in grade Use this green bordered se to affect the calculator tab Average Class Size Prior year target Distance to target Required progress	oward target es K-3 by School Site ection as a modeling to 0 2012-13	2013-14 24.00 0.00 0.00	School S lete the purple bo 2014-15 24.00 0.00 0.00	Site rder area 2015-16 24.00	2016-17 24.00 0.00 0.00
MADE ADEQUATE PROGR K-3 Class Size - Progress to Class Size Average in grade Use this green bordered se to affect the calculator tab Average Class Size Prior year target Distance to target	oward target es K-3 by School Site ection as a modeling to 2012-13	ol - you must comp 2013-14 24.00 0.00	School 3 lete the purple bo 2014-15 24.00 0.00	2015-16 24.00 0.00 0.00	2016-17 24.00 0.00 0.00
MADE ADEQUATE PROGR 3 K-3 Class Size - Progress to Class Size Average in grade Use this green bordered se to affect the calculator tab Average Class Size Prior year target Distance to target Required progress Max Class Size to make pro MADE ADEQUATE PROGR	oward target es K-3 by School Site ection as a modeling to 2012-13 ogress ESS?	2013-14 24.00 0.00 0.00 24.00	2014-15 24.00 0.00 0.00 24.00	2015-16 24.00 0.00 0.00 24.00	2016-17 24.00 0.00 0.00 24.00
MADE ADEQUATE PROGR K-3 Class Size - Progress to Class Size Average in grade Use this green bordered se to affect the calculator tab Average Class Size Prior year target Distance to target Required progress Max Class Size to make pro MADE ADEQUATE PROGR	oward target es K-3 by School Site ection as a modeling to 2012-13 ogress ESS?	2013-14 24.00 0.00 0.00 24.00	School Selete the purple bo 2014-15 24.00 0.00 0.00 24.00 YES	2015-16 24.00 0.00 0.00 24.00 YES	2016-17 24.00 0.00 0.00 24.00
MADE ADEQUATE PROGR 3 K-3 Class Size - Progress to Class Size Average in grade Use this green bordered se to affect the calculator tab Average Class Size Prior year target Distance to target Required progress Max Class Size to make pro MADE ADEQUATE PROGR 4 K-3 Class Size - Progress to Class Size Average in grade	oward target es K-3 by School Site ection as a modeling to 2012-13 Degress ESS? oward target es K-3 by School Site	2013-14 24.00 0.00 0.00 24.00 YES	School S lete the purple bo 2014-15 24.00 0.00 0.00 24.00 YES	2015-16 24.00 0.00 0.00 24.00 YES	2016-17 24.00 0.00 0.00 24.00
MADE ADEQUATE PROGR 3 K-3 Class Size - Progress to Class Size Average in grade Use this green bordered se to affect the calculator tab Average Class Size Prior year target Distance to target Required progress Max Class Size to make pro MADE ADEQUATE PROGR	oward target es K-3 by School Site ection as a modeling to 2012-13 Degress ESS? Doward target es K-3 by School Site ection as a modeling to	2013-14 24.00 0.00 0.00 24.00 YES	School S lete the purple bo 2014-15 24.00 0.00 0.00 24.00 YES	2015-16 24.00 0.00 0.00 24.00 YES	2016-17 24.00 0.00 0.00 24.00
MADE ADEQUATE PROGR K-3 Class Size - Progress to Class Size Average in grade Use this green bordered se to affect the calculator tab Average Class Size Prior year target Distance to target Required progress Max Class Size to make pro MADE ADEQUATE PROGR K-3 Class Size - Progress to Class Size Average in grade Use this green bordered se	oward target es K-3 by School Site ection as a modeling to 2012-13 Degress ESS? Doward target es K-3 by School Site ection as a modeling to	2013-14 24.00 0.00 0.00 24.00 YES	School S lete the purple bo 2014-15 24.00 0.00 0.00 24.00 YES	2015-16 24.00 0.00 0.00 24.00 YES	2016-17 24.00 0.00 0.00 24.00
MADE ADEQUATE PROGR K-3 Class Size - Progress to Class Size Average in grade Use this green bordered se to affect the calculator tab Average Class Size Prior year target Distance to target Required progress Max Class Size to make pro MADE ADEQUATE PROGR K-3 Class Size - Progress to Class Size Average in grade Use this green bordered se	oward target es K-3 by School Site ection as a modeling to 2012-13 ogress ESS? oward target es K-3 by School Site ection as a modeling to	2013-14 24.00 0.00 0.00 24.00 YES	School Selete the purple book 2014-15 24.00 0.00 0.00 24.00 YES	2015-16 24.00 0.00 0.00 24.00 YES	2016-17 24.00 0.00 0.00 24.00 YES
MADE ADEQUATE PROGRES K-3 Class Size - Progress to Class Size Average in grade Use this green bordered se to affect the calculator tab Average Class Size Prior year target Distance to target Required progress Max Class Size to make pro MADE ADEQUATE PROGRE K-3 Class Size - Progress to Class Size Average in grade Use this green bordered se to affect the calculator tab	oward target es K-3 by School Site ection as a modeling to 2012-13 ogress ESS? oward target es K-3 by School Site ection as a modeling to	2013-14 24.00 0.00 0.00 24.00 YES	School Selete the purple book 2014-15 24.00 0.00 0.00 24.00 YES	2015-16 24.00 0.00 0.00 24.00 YES	2016-17 24.00 0.00 24.00 YES
MADE ADEQUATE PROGRES K-3 Class Size - Progress to Class Size Average in grade Use this green bordered se to affect the calculator tab Average Class Size Prior year target Distance to target Required progress Max Class Size to make pro MADE ADEQUATE PROGRES K-3 Class Size - Progress to Class Size Average in grade Use this green bordered se to affect the calculator tab Average Class Size	oward target es K-3 by School Site ection as a modeling to 2012-13 ogress ESS? oward target es K-3 by School Site ection as a modeling to	ol - you must comp 2013-14 24.00 0.00 0.00 24.00 YES ol - you must compl	School 3 lete the purple bo 2014-15 24.00 0.00 0.00 24.00 YES School 3	2015-16 24.00 0.00 0.00 24.00 YES	2016-17 24.00 0.00 24.00 YES 2016-17
MADE ADEQUATE PROGR K-3 Class Size - Progress to Class Size Average in grade Use this green bordered se to affect the calculator tab Average Class Size Prior year target Distance to target Required progress Max Class Size to make pro MADE ADEQUATE PROGR K-3 Class Size - Progress to Class Size Average in grade Use this green bordered se to affect the calculator tab Average Class Size Prior year target	oward target es K-3 by School Site ection as a modeling to 2012-13 ogress ESS? oward target es K-3 by School Site ection as a modeling to	2013-14 24.00 0.00 0.00 24.00 YES 2013-14	School 3 lete the purple bo 2014-15 24.00 0.00 0.00 24.00 YES School 3 lete the purple bol 2014-15	2015-16 24.00 0.00 0.00 24.00 YES Site rder area 2015-16	2016-17 24.00 0.00 24.00 YES 2016-17
MADE ADEQUATE PROGR K-3 Class Size - Progress to Class Size Average in grade Use this green bordered se to affect the calculator tab Average Class Size Prior year target Distance to target Required progress Max Class Size to make pro MADE ADEQUATE PROGR K-3 Class Size - Progress to Class Size Average in grade Use this green bordered se to affect the calculator tab Average Class Size Prior year target Distance to target	oward target es K-3 by School Site ection as a modeling to 2012-13 ogress ESS? oward target es K-3 by School Site ection as a modeling to 2012-13	2013-14 24.00 0.00 24.00 YES 2013-14	School 3 lete the purple bo 2014-15 24.00 0.00 0.00 24.00 YES School 3 lete the purple bol 2014-15	2015-16 24.00 0.00 24.00 YES 24.00 24.00 24.00 24.00 O.00	2016-17 24.00 0.00 0.00 24.00 YES

Class Size Average in grades	•		School S	MANAGEMENT CONTRACTOR OF THE PARTY OF THE PA	
Use this green bordered sect	tion as a modeling to	ool - you must comp	lete the purple bo	rder area	
to affect the calculator tab					
	2012-13	2013-14	2014-15	2015-16	2016-17
Average Class Size					
Prior year target		24.00	24.00	24.00	24.00
Distance to target		0.00	0.00	0.00	0.00
Required progress		0.00	0.00	0.00	0.00
Max Class Size to make progi	ress	24.00	24.00	24.00	24.00
MADE ADEQUATE PROGRES	is?	YES	YES	YES	YES
	ard target				
6 K-3 Class Size - Progress tow Class Size Average in grades			School :	iite	a podlažnje se meni de se de de de de de de de de de de de de de
6 K-3 Class Size - Progress tow Class Size Average in grades	K-3 by School Site	pol - you must comp		CONTRACTOR OF THE PROPERTY OF	
6 K-3 Class Size - Progress tow	K-3 by School Site	pol - you must comp		CONTRACTOR OF THE PROPERTY OF	
6 K-3 Class Size - Progress tow Class Size Average in grades Use this green bordered sect	K-3 by School Site	pol - you must comp		CONTRACTOR OF THE PROPERTY OF	2016-17
6 K-3 Class Size - Progress tow Class Size Average in grades Use this green bordered sect	K-3 by School Site tion as a modeling to		lete the purple bo	rder area	
6 K-3 Class Size - Progress tow Class Size Average in grades Use this green bordered sect to affect the calculator tab	K-3 by School Site tion as a modeling to		lete the purple bo	rder area	24.00
6 K-3 Class Size - Progress tow Class Size Average in grades Use this green bordered sect to affect the calculator tab Average Class Size	K-3 by School Site tion as a modeling to	2013-14	lete the purple bo	2015-16	24.00
6 K-3 Class Size - Progress tow Class Size Average in grades Use this green bordered sect to affect the calculator tab Average Class Size Prior year target	K-3 by School Site tion as a modeling to	2013-14	2014-15 24.00	2015-16 24.00 0.00 0.00	24.00 0.00 0.00
6 K-3 Class Size - Progress tow Class Size Average in grades Use this green bordered sect to affect the calculator tab Average Class Size Prior year target Distance to target	K-3 by School Site cion as a modeling to 2012-13	2013-14 24.00 0.00	2014-15 24.00 0.00	2015-16 24.00 0.00	2016-17 24.00 0.00 0.00 24.00 YES

is returned to the calculating the Base, Grade Span adjustment, Supplemental and is returned to the farget is settlined to the calculation as negotive number to allow display of total and be span adjustment and settlined to the calculation as negotive number to allow display of total and be span adjustment grant span and is returned as a positive amount. Iffected by this calculation Meals/BTSA add-on). On Allowance amounts are adjusted for cy ADA and FTE and add-on for adjustment for ADA - flat funded). On Allowance amounts are adjusted for cy ADA and FTE and add-on for adjustment for ADA - flat funded). On Allowance amounts are adjusted for cy ADA and FTE and the following steps: It shat quality and are eligible to be funded as NSS schools. Use to changes in the 2013-14 enacted budget. Use to ADA (including Meals/BTSA add-on). On (1975) for each school. The allowance amounts are displayed and the number of full-time teachers (for elementary schools). Schools, whichever provides the lesser amount. The allowance amounts each year. Schools, whichever provides the lesser amount. The allowance amounts each year. 2013-14 2014-15 2015-16 2016-17 then allowance amounts each year. 1.57% 208,874 208,488 6.09,488 6.23,508	zequiei Ia	Ezequiel Tafoya Alvarado Academy - ETAA Updated FCMAT	Academy -	ETAA Updat	ed FCMAT			107938	6/20/14
for COLA e displayed tary schools) ance amounts 16-17 16-17 15-877 23.30% 16-17 Allowance Based on ADA is more than 0.5 24.5 48.5 24.5 48.5 24.5 48.5 24.5 48.5 24.5 48.5 24.5 48.5 24.5 48.5 24.5 48.5 24.5 48.5 24.5 48.5 24.5 48.5 24.5 48.5 25.5 25.3,508 Allow. Level base ADA is more than 2.30% 2.3	ECESSARY SN ne calculator is oncentration g .FF funded AD. regative num	MALL SCHOOLS constructed to incl rants. The ADA fun A. Similarly the base thers. The NSS Allov ad Concentration gr	lude all ADA for p ded under NSS is e grant and gradi wance replaces th	ourposes of calcul returned to the c. e span adjustmen he base and grade	ating the Base, Gi alculator as a neg t grants generate s span and is retur lation	rade Span adjust. rative number to d by NSS ADA ar. rned as a positive	ment, Supplemental and allow display of total e returned to the Target e amount.		
e displayed tary schools) ance amounts 16-17 16-17 155,877 11754 48.5 223,508 16-17 Allow. Level base Allow. Level b	ne NSS Allowa TARG FLO MINIMU	nce amounts are: iET 12-13 undeficit. OR 12-13 deficited Both the TARGI	ed band plus adc band plus add-o. ET and the FLOO! re amount includ.	t-on per ADA (exlı n per ADA (includ R Allowance amoı ing add-on (no ad	iding Meals/BTSA ing Meals/BTSA a ints are adjusted justment for ADA	ı add-on) as incre idd-on). for cy ADA and F - flat funded).	eased for COLA :TE		
Schools Allowances & Add-on per ADA	ne calculation ne NSS allowar ther the follow onot enter da ne calculator w elect the meth	of the NSS Allowar nees based on ADA ing data for all year ta for schools that I 1 P2 ADA by grad 2 The number of vill compute the bee od you wish to use on ADA and year	and FTE are liste and FTE are liste rs for all schools lost eligibility due as span full-time teacher st funding option for funding each r (PY or CY), Targi	In the following dd. that qualify and a e to changes in the rs (elementary) on (NSS or LCFF) fou school. et NSS allowance:	re eligible to be fi e 2013-14 enacte certificated emp each school. s, and Base & Gra	unded as NSS sch d budget. Ioyees (high scho de Span exclusio	hools. ool)		
ADA Teacher FTE 2012-13 2013-14 2014-15 2015-16 2016-17 than 3.24% 1.57% 0.86% 2.12% 2.30% 1-24 1 145,650 147,937 149,209 152,372 155,877 25-48 2 291,300 295,874 298,418 304,744 311,754 49-72 3 436,950 443,811 447,627 457,116 467,631 249-72 3 436,950 443,811 447,627 457,116 467,631 23-96 4 582,600 591,748 596,836 609,488 623,508 ts with <2,501 ADA maintaining necessary small high schools ADA Certificated 2012-13 2013-14 2014-15 2015-16 2016-17 than 3.24% 1.57% 0.86% 2.12% 2.30% 2 236,460 240,172 242,238 247,304 553,064 2 236,460 240,172 242,238 247,304 553,064 2 236,460 240,172 242,238 247,304 553,064	ecessary Smahe allowance for the number con on the follower in	Il Schools Allowanc for NSS is based on to of certificated emple llowing tables reflec ementary Districts v th <2.501 ADA & ell	the Combination oyees (for high sc tt the COLA for e with ADA of less ementary school	r ADA of ADA and the ni chools), whicheve, ach year. than 97 (s) <97 ADA	umber of full-time r provides the less	s teachers (for ele ser amount. The	ementary schools) allowance amounts	Allowance	Level
1-24 1 145,650 147,937 149,209 152,372 155,877 0.5 25 - 48 2 291,300 295,874 298,418 304,744 311,754 24.5 49 - 72 3 436,950 443,811 447,627 457,116 467,631 72.5 73 - 96 4 582,600 591,748 596,836 609,488 623,508 72.5 15 with <2,501 ADA maintaining necessary small high schools ADA Certificated 2012-13 2013-14 2014-15 2015-16 2016-17 ADA FTE 3.24% 1.57% 0.86% 2.12% 2.30% 1 118,230 120,086 121,119 123,687 126,532 2 236,460 240,172 242,238 247,374 253,064	ADA	Teacher FTE	2012-13	2013-14	2014-15	2015-16	2016-17		Allowance
25 - 48 2 2 291,300 295,874 298,418 304,744 311,754 48.5 49 - 72 3 436,950 443,811 447,627 457,116 467,631 48.5 73 - 96 4 582,600 591,748 596,836 609,488 623,508 72.5 15 with <2,501 ADA maintaining necessary small high schools ADA Certificated 2012-13 2013-14 2014-15 2015-16 2016-17 than than 3.24% 1.57% 0.86% 2.12% 2.30% 1 118,230 120,086 121,119 123,687 126,532 2 235,460 240,172 247,238 247,374 253,064	1 - 24	1	3.24%	1.57%	0.86%	2.12%	2.30%		0 1
49-72 3 436,950 443,811 447,627 457,116 467,631 48.5 73-96 4 582,600 591,748 596,836 609,488 623,508 72.5 72.5 72.5 72.5 72.5 72.5 72.5 72.5 72.5 72.5 72.5 72.5 72.5 72.5 72.5 72.5 72.5 72.5 96.5 15 with <2,501 ADA maintaining necessary small high schools ADA is more ADA is more ADA is more ADA is more than 3.24% 1.57% 0.86% 2.12% 2.30% 72.236,460 240,172 242,238 247,341 553,064 72.236,460 240,172 242,238 247,341 553,064 72.236,460 240,172 242,238 247,341 553,064	25 - 48	2	291,300	295,874	298,418	304,744	311,754	24.5	7
ADA maintaining necessary small high schools ADA maintaining necessary small high schools ADA certificated 2012-13 2013-14 2014-15 2015-16 2016-17 FTE 3.24% 1.57% 0.86% 2.12% 2.30% 1 118,230 120,086 121,119 123,687 126,532 2 236,460 240,172 242,238 247,374 253,064 0 0.0	49 - 72 73 - 96	ж 4	436,950 582,600	443,811 591,748	447,627 596,836	457,116 609,488	467,631 623,508	48.5 72.5 96.5	ж 4 О
ADA Certificated 2012-13 2013-14 2014-15 2015-16 2016-17 ADA is more than 5.12% 2.12% 2.30% than 1.57% 0.86% 2.12% 2.30% than 1.27% 0.86% 121,119 123,687 126,532 2 236,460 240,172 242,238 247,374 253,064 0.00	istricts with <	2,501 ADA maintain	ning necessary sn	nall high schools				Allow. Level base	ed on ADA
3.24% 1.57% 0.86% 2.12% 2.30% 1.51% 1.50% 1.21,119 1.23,687 1.26,532 1.20,086 1.21,119 1.23,687 1.26,532 1.20,172 242,238 247,374 253,064 0.0 0.0 0.0 0.0 0.0 0.0 0.0 0.0 0.0 0.	ADA	Certificated FTE	2012-13	2013-14	2014-15	2015-16	2016-17		Allowance Level
2 236,460 240,172 242,238 247,374 253,064 0.0	- 19	-	3.24% 118,230	1.57% 120,086	0.86% 121,119	2.12% 123,687	2.30% 126,532		
	- 19	2 6	236,460	240,172	242,238	247,374	253,064	0.0	0 %

.

School many will auto populate for school find the selection: School many will auto populate for school find the selection: NSS #1 PADA PAD
2013-14 P2 ADA P2 ADA P2 ADA P2 ADA Not NSS LCFF LCFF LCFF LCFF LCFF LCFF LCFF LC
CFF
2013-14 2014-15 2015-16 P2 ADA
Eligible Not NSS Not NSS Not NSS LCFF LCFF LCFF LCFF Prior Year Current Year Prior Year

Ezequiel Tafoya Alvarado Academy - ETAA Updated FCMAT	Academy - ETAA Updat	ted FCMAT		107938 6/20/14
NECESSARY SMALL SCHOOLS P2 ADA	P2 ADA	P2 ADA	P2 ADA	P2 ADA
Grades K-3 Grades 4-6 Grades 7-8 Grades 9-12 TOTAL				
Number of FTE Is this school eligible to be funded as I Type of school Best funding option calculated is: Select funding method:	s NSS? Eligible Not NSS LCFF LCFF	Eligible Not NSS LCFF LCFF	Eligible Not NSS LCFF	Eligible Not NSS LCFF
	Prior Year Current Year	Prior Year Current Year	Prior Year Current Year	Prior Year Current Year
NSS allowance level	1	1	1	ı
NSS Allowance	t	•	,	ı
NSS Add-on	ŧ	t	1	ł
Total NSS Allowance				

107938 6/20/14	2016-17 P2 ADA	Eligible Not NSS LCFF	2016-17 P2 ADA P2 ADA CEligible Not NSS LCFF LCFF LCFF LCFF 2016-17 Prior Year Current Year
	2015-16 P2 ADA	Eligible Not NSS LCFF LCFF LCFF LCFF	2015-16 P2 ADA Eligible Not NSS LCFF LCFF LCFF LCFF LCFF 2015-16 Prior Year Current Year 2015-16 Prior Year Current Year
ed FCMAT	2014-15 P2 ADA	Eligible Not NSS LCFF LCFF LCFF Prior Year Current Year	2014-15 P2 ADA Eligibie Not NSS LCFF LCFF LCFF LCFF Current Year and current year amounts for scl 2014-15 Prior Year Current Year Table 15
Academy - ETAA Updated FCMAT	2013-14 P2 ADA	s NSSP Eligible Not NSS LCFF LCFF Prior Year Current Year	s NSS? Eligible LCFF
Ezequiel Tafoya Alvarado	A NSS #4 0 2012-13 P2 ADA Grades K-3 Grades 4-6 Grades 7-8 Grades 9-12 TOTAL	Number of FTE Is this school eligible to be funded as Type of school Best funding option calculated is: Select funding method: NSS allowance level NSS Allowance Total NSS Allowance	Grades K-3 Grades K-3 Grades A-6 Grades 7-8 Number of FTE Is this school eligible to be funded as NSSP Not NSS Best funding method: Inotal NSS allowance NSS allowance NSS Allowance NSS Allowance I Total NSS Allowances The P2 NSS ADA and NSS Allowances The P2 NSS ADA and NSS Allowances The P2 NSS ADA and NSS Allowance totals listed show the prior year and current year amounts for schools that will be funded as Necessary Small Schools. C Funded P2 NSS ADA and NSS Allowance totals listed show the prior year and current year amounts for schools that will be funded as Necessary Small Schools. C Funded P2 NSS ADA and NSS Allowance totals listed show the prior year and current year amounts for schools that will be funded as Necessary Small Schools. C Funded P2 NSS ADA and NSS Allowances The P2 NSS ADA and NSS Allowance totals listed show the prior year amounts for schools that will be funded as Necessary Small Schools. C Funded P2 NSS ADA and NSS Allowances The P2 NSS ADA and NSS Allowance totals listed show the prior year amounts for schools that will be funded as Necessary Small Schools.

T			
6/20/14		ı	
107938		•	2016-17 Funded NSS Current year
		1	e l
		•	wances. The same ow Necessary Small 2015-16 Funded NSS Current year
		1	otches ho
ted FCMAT			of prior year NSS allowances or the sum of current year NSS allowances. The same ry Small Schools in the District. The P2 NSS ADA that matches how Necessary Smal urrent year, is shown below. 2013-14 2014-15 Eunded NSS Funded NSS Current year Current year Current year
A Upda		•	below.
do Academy - ETA/			e sum of prior year NSS alle ecessary Small Schools in the 2013-14 Funded NSS Current year
Ezequiel Tafoya Alvarado Academy - ETAA Updated FCMAT	NECESSARY SMALL SCHOOLS Grades K-3 Grades 7-8 Grades 9-12 P2 NSS ADA	Total NSS Allowances	Most funding is the greater of the sum of prior year Nos allowances or the sum of current year Nos allowances. The same measure must be used for all Necessary Small Schools will be funded, prior year or current year, is shown below. 2014-15 Funded Nos Funded Nos Funded Nos Funded Nos Funded Nos Funded Nos Funded Nos TOTAL Funded ADA TARGET Total Nos Allowance

Ezequiel Tafoya Alvarado Academy - ETAA Updated FCMAT	ıya Alvarado	Academy -	ETAA Updat	ed FCMAT			107938	6/20/14
NECESSARY SMALL SCHOOLS	VIL SCHOOLS							
Base and Grade Span to Exclude In the calculator, the base and grade spa an adjustment is subtracted for the base	oan to Exclude he base and grade ubtracted for the	e span amounts base and grade	are calculated fo span amount for	r all district ADA NSS ADA (funde	(LCFF ADA and f d NSS ADA x base	Base and Grade Span to Exclude In the calculator, the base and grade span amounts are calculated for all district ADA (LCFF ADA and funded NSS ADA), then an adjustment is subtracted for the base and grade span amount for NSS ADA (funded NSS ADA x base & grade span per ADA).		
2013-14	NSS ADA to exclude	Base	Base to Exclude	Grade Span	Grade Span to Exclude	Total To Exclude		
Grades K-3		6,952		723	1	*		
Grades 4-6	t	7,056	·		•	•		
Grades 7-8	1	7,266	,		1	•		
Grades 9-12	1	8,419	*	219	*	t physical de la company de la		
2013-14 EXCLUSION		11	-	ıı				
	NSS ADA to		Base to	Grade	Grade Span	Total		
2014-15	exclude	Base	Exclude	Span	to Exclude	To Exclude		
Grades K-3	ŧ	7,012	ŧ	729	1	1		
Grades 4-6	•	7,117	•		•	1		
Grades 7-8	•	7,328	•					
Grades 9-12	*	8,491	t i	221				
2014-15 EXCLUSION	-	l II				1		
2015-16	NSS ADA to	g o	Base to Exclude	Grade	Grade Span	To Evolude		
07-0707	פארומים	Dase	ראכוממט	nede	ים בארוממב	ים דארוממפ		
Grades K-3	•	7,161		745	1	•		
Grades 4-6	•	7,268			,	1		
Grades 7-8	•	7,483	ı		,	1		
Grades 9-12	-	8,671		225	1	3		
2015-16 EXCLUSION				. "	2			
	NSS ADA to		Base to	Grade	Grade Span	Total		
2016-17	exclude	Base	Exclude	Span	to Exclude	To Exclude		
Grades K-3	r	7,326	***************************************	762		d d		
Grades 4-6		7,435	·		•	•		
Grades 7-8		7,655			į			
Grades 9-12	•	8,870	•	231	1	ţ		
2016-17 EXCLUSION	£	1						
		li .						

D TOTAL NSS ALLOWANCE TO INCLUDE IN LCF	N LCFF FLOOR			
	2013-14	2014-15	2015-16	2016-17
Target NSS Allowances	ı	•	ı	1
Adjusted to 12-13 levels before deficit				1
Floor NSS Allowances		ı	:	•
NSS funded ADA		•	ı	1
12-13 NSS Add-on per ADA	F	1	ì	r

Ezequiel Tafoya Alvarado Academy - ETAA Updated FCMAT	my - ETAA Updated FC	MAT		107938 6/20/14	6/20/14
NECESSARY SMALL SCHOOLS					
NSS Add-on total before deficit	***				
Floor NSS Add-on total	•	ı			,
TOTAL FLOOR NSS BAND ALLOWANCE		•	•		,

	Ezequiel Tafoya Alva	rado Academy - ETAA Up	dated FCMAT	6/20/14
CHARTER IN-LIEU PROPERT	Y TAX TRANSFER	April 19 Charles (19 Charles 19 C		
In Lieu is calculated on the	lesser of property taxes per ADA	or the LCFF funding per ADA		
1. Property taxes per ADA	x Charter ADA	ACCUPATION OF THE PROPERTY OF	etin sekanyangan pemerinat ketakan dan pingunang akan sekan kepikan pengunang antan pinakan 1904. Sekan bakan Danis	The state of the s
	Enter property taxes excluding R	DA revenues		
	Enter Charter Name & P2 ADA fo			
Local Property Taxes	2013-14	2014-15	2015-16	2016-17
District LCFF ADA	_		-	-
Charter #1		-	-	-
Charter #2		-	<u>-</u>	<u>-</u>
Charter #3	-	-	-	-
Charter #4	-	-	-	-
Charter#S	-	-	-	-
Charter #6	-	-	-	-
Total All ADA		55 vone		
Property taxes per ADA	*	**		•
	Λ		***************************************	The state of the s
Taxes per ADA x Charter AD	•	-	_	
Upon implementation of LCI Until Charter has transitione For each charter, obtain a co From the Target calculation, From the Target calculation, From the LCFF Phase-In Enti	Charter ADA (Usually applicable FF the LCFF funding is the LCFF Tand to full LCFF funding, the 'Base Group of the Charter's LCFF calculation enter the Base grant plus the Graenter the Total target grant includitement calculation, enter the LCF	rget Base & grade span adjustment rant' used in 2a will be the CY LCFF on, or prepare one. de Span Adjustment grant(s) (Calc ding add-ons (Summary Tab; Sumn F Phase-In Entitlement (Summary	Transition Entitlement ulator Tab first section current row nary of Funding - Target) Tab; Summary of Funding - Total P	hase-In Entitlement)
and multiplies by the LCFF F	atio of LCFF Target Base Grant in Phase-In Entitlement	cluding grade-span adjustment (G	SA) to the Total LCFF Target Gran	t
	s calculation could provide the Ch overnor proposes clean-up legislat			excess
Charter #1	2013-14	2014-15	2015-16	2016-17
Target Base + GSA				
Total Target Grant				
Ratio of Base to Total Target	0%	0%	0%	0%
Floor + CY Gap				
Charter #1 In-Lieu Taxes	-			-
Charter #2	2013-14	2014-15	2015-16	2016-17
Target Base + GSA				
Total Target Grant			1947	
Ratio of Base to Total Target	0%	0%	0%	0%
Floor + CY Gap				
Charter #2 In-Lieu Taxes				
Charter #3	2013-14	2014-15	2015-16	2016-17
Target Base + GSA				
Total Target Grant				
Ratio of Base to Total Target	0%	0%	0%	0%

Floor + CY Gap Charter #3 In-Lieu Taxes

Charter #4	2013-14	2014-15	2015-16	2016-17
Target Base + GSA				
Total Target Grant				
Ratio of Base to Total Target	0%	0%	0%	0%
Floor + CY Gap				
Charter #4 In-Lieu Taxes	-	-		
Charter #5	2013-14	2014-15	2015-16	2016-17
Target Base + GSA				
Total Target Grant				
Ratio of Base to Total Target	0%	0%	0%	0%
Floor + CY Gap 🐪 🚣				
Charter #5 In-Lieu Taxes	<i>y</i> .	_	-	-
Charter #6	2013-14	2014-15	2015-16	2016-17
Target Base + GSA				
Total Target Grant				
Ratio of Base to Total Target	0%	0%	0%	0%
Floor + CY Gap				
Charter #6 In-Lieu Taxes	-	-	_	
Total Statewide Average all Charters	*	-	_	•
ESSER: PER/ADA or TARGET STATEWIDI	E AVG			
	2013-14	2014-15	2015-16	0
Target Base + GSA all charters	-	*	-	-
Target Grant all charters	-	•	-	-
Average Ratio Base to Target	0%	0%	0%	0%
Floor + CY Gap all Charters			-	-
Transition In-Lieu taxes	-			*
LESSER OF TAX PER ADA OR STATEWIDE	E AVG			
				4

LOCAL CONTROL FUNDING FORMULA	ווא					nbəz <u>ə</u>	el Tafoya Alv	Ezequiel Tafoya Alvarado Academy - ETAA Updated FCMAT ETAA Updated FCMAT	amy - ETAA U d FCMAT	pdated FCM	AT
CALCULATE LCFF TARGET											
				COLA	1.570%					COLA	0.860%
Unduplicated as % of Enrollment			97.38%	77.59%	2013-14		2 yr average		97.20%	75.82%	2014-15
	Ba	Gr Span	Supp	Concen	TARGET	ADA	Base	Gr Span	Supp	Concen	TARGET
		723	1,495	867	1,899,502	193,30	7,012	729	1,505	806	1.943.052
***			1,374	797	1,096,168	137.20	7,117		1,384	741	1.268.002
	59.05 7,266		1,415	821	561,093	64.96	7,328		1,425	763	618,159
Grades 9-12	- 8,419	219	1,682	926	1	1	8,491	221	1,694	200	
Subtract NSS NSS Allowance	, ,	1				ı		•			i i
TOTAL BASE 367.10	.10 2,582,976	136,828	529,716	307,244	3,556,763	395.46	2,807,899	140.916	573.370	307.029	3 879 213
Targeted Instructional Improvement Transportation					1 1						1
LOCAL CONTROL FUNDING FORMULA (LCFF) TARGET	(LCFF) TARGET				3,556,763					l	3,829,213
CALCULATE ECONOMIC RECOVERY TARGET	RGET		2013/14	2020/21							
Revenue Limit per ADA inflated to 2020/21	10/21		,	ı							
Charter General Purpose BG/ADA Inflated to 2020/21 Categorical Base per ADA	ated to 2020/21		6,760.00	7,733.20							
Total Economic Recovery Target per ADA	DA	1	8,315.53	9,288.73							enezározátá depópi
Statewide 90 th percentile rate		1	12,750.00	12,750.00							
2020-21 LCFF Target rate per ADA		1	9,688.81	11,083.65							
ECONOMIC RECOVERY TARGET per ADA)A			-		فاعداد إلساند					- Papaga (1994)
ECONOMIC RECOVERY LARGE! X 2012-13 ADA	2-13 AUA										MO WOOD WAR
ECONOMIC RECOVERY TARGET PAYMENT	ENT		1/	1/8						2/8	
CALCULATE LCFF FLOOR									***************************************		
Current year Funded ADA times Base per ADA Current year Funded ADA times Other RL per ADA Necessary Small School Allowance at 12-13 rates	per ADA • KL per ADA 12-13 rates		12-13 Rate 5,173.19	13-14 ADA 367.10 367.10	1,899,078				12-13 Rate 5,173.19	14-15 ADA 395.46 395.46	2,045,790
2012-13 Categoricals 2012-13 Charter Categorical & Supplemental BG/ 12-13 ADA * cy ADA	mental BG/ 12-13 Al	DA ⁴ cy ADA			183,196 342,358						183,196 368,807
Less rail sitale negaction New charter: District PY rate * CY ADA			٠	367.10	1 4				ı	395.46	ŧ 1
Beginning in 2014-15, prior year LCFF gap funding per ADA * cy ADA LOCAL CONTROL FUNDING FORMULA (LCFF) FLOOR	gap funding per ADA . (LCFF) FLOOR	۱ * cy ADA		Ĭ	2,424,632						143,668

LOCAL CONTROL FUNDING FORMULA					Ezeguiel Tafoya Alvarado Academy - ETAA Updated FCMAT ETAA Updated FCMAT	MAT
CALCULATE LCFF PHASE-IN ENTITLEMENT						
LOCAL CONTROL FUNDING FORMULA TARGET				2013/14	こうしょう ちゅうない はんしゅう しゅうしゅう しゅうしゅう しゅうしゅう アンドランド・アンド・アンド・アンド・アンド・アンド・アンド・アンド・アンド・アンド・ア	2014/15
LOCAL CONTROL FUNDING FORMULA FLOOR	i «			2,424,632		3,829,213
Difference or GAP (LCFF Target less LCFF Floor, if positive)	ssitive)			1,132,131		1.087.753
Multiply difference by funding rate			11	11.78% 133,365	28.05%	305,115
LCFF Entitlement before Minimum State Aid provision	d provision			2,557,997		3,046,575
CALCULATE STATE AID						
LCFF Funding before Minimum State Aid				2,557,997		3.046.575
Less Property Taxes including RDA LCFF state aid (before Min State Aid)				(337,440)		(337,440)
CALCULATE MINIMUM STATE AID				100,037,7	•	2,709,133
2012 12 Bl /Charter Gon BG adjusted for ADA		12	12-13 Rate 13-14 ADA	A ADA N/A	14-	A/N
2012-13 NSS Allowance					5,173.13	2,045,790
Less Current Year Property Taxes/In Lieu		(332,486)		(337,440)	·	(337,440)
Subtotal State Ald for Historical KL/Charter General BG Categorical funding from 2012-13	⊢ì	1,586,251 183,196		1,561,638 183,196		1,708,350
Charter Categorical Block Grant adjusted for ADA Minimum State Aid Prior to Officet	l	345,902		342,358		368,807
THE STATE OF THE S				2011,0012		2,200,333
Local Control Funding Formula Floor plus Funded Gap	rsz I <i>(effective 2014-15)</i> nded Gap					3.046.575
Minimum State Aid plus Property Taxes including RDA	uding RDA					2,597,793
Offiset Minimum State Aid Briog to Officet						, u
Total Minimin State Aid with Offset						2,260,353
TOTAL STATE AID				2,220,557		2,709,135
Addition to LCFF due to Minimum State Aid provision	i provision			•		1
LCFF Phase-In Entitlement (before COE transfer, Choice & Charter Supplemental)	sfer, Choice & Charte	er Suppleme	ental)	2,557,997		3,046,575
CHANGE OVER PRIOR YEAR		4.50%	110,162		19.10% 488,578	
LCFF Entitlement PER ADA			6,600	896′9		7,704
PER ADA CHANGE OVER PRIOR YEAR		5.58%	368		10.56% 736	
LCFF SOURCES INCLUDING EXCESS TAXES					, 1990年,	
	2012-13		Increase	2013-14	Increase	2014-15
State Aid Property Taxes net of in-lieu	646,611,2	0.00%		4,440,337		, (O), LO
Charter in-Lieu Taxes	332,486	1.49%	4,954	337,440		337,440
LCFF pre COE, Choice, Supp	2,447,835	4.50%	110,162	2,557,997	19.10% 488,578	3,046,575

6/20/14	2.300%	TARGET	2,015,732	641,155	r s		3,972,087) f	3,972,087			2,045,790	183,196	r	738,876 3,336,669
	COLA 74.04%	Concen	770	729	866	100.000	233,333			4/8		16-17 ADA 395.46 395.46		395.46	
	97.03%	Supp	1,570	1,486	1,766	507 003	766,166				***************************************	12-13 Rate 5,173.19		•	
May 12, 2014)		Gr Span	762		157	147 205	CC7'/+T								es de la company de la company de la company de la company de la company de la company de la company de la comp
v15.2 (released May 12, 2014)	3 yr average	Base	7,326 7,435	7,655	0/8/8	. 2 033 467	4,000,401								
v1		ADA	193.30 137.20	64.96	, ,	305.46	04:000								CHANCE OF THE CHICAGO STATE OF
	2.120% 2015-16	TARGET	1,979,585 1,291,738	629,722	ı ı	3 901 046	0.01	1 1	3,901,046			2,045,790	183,196 368,807	t	448,783 3,046,576
	COLA 75.22%	Concen	799 735	757		304.464		l				15-16 ADA 395.46 395.46		395.46	
	97.14%	Supp	1,536 1,412	1,454	07 /1,	585.087						12-13 Rate 5,173.19		,	
		Gr Span	745	225]	144.009									
	3 yr average	Base	7,161 7,268	7,483	,	2,867,487									
		ADA	193.30 137.20	64.96	•	395.46									

6/20/14 v15.2 (released May 12, 2014)	2016-17 3,972,087 3,336,669 635,418 21.67% 137,695	3,474,364 (337,440) 3,136,924 12-13 Rate 16-17 ADA N/A 5,173.19 395.46 2,045,790	(337,440) 1,708,350 183,196 368,807 2,260,353	3,474,364 2,597,793 2,260,353 2,260,353 3,136,924	3,474,364	8,786 4,14% 349	Increase 2016-17 4.59% 137,696 3,136,924 0.00% - 337,440 4.13% 137,696 3,474,364
	2015/16 3,901,046 3,046,576 854,470 33.95% 290,093	3,336,668 (337,440) 2,999,228 N/A 2,045,790	(337,440) 1,708,350 183,196 368,807 2,260,353	3,336,668 2,597,793 - 2,260,353 2,260,353 2,999,228	3,336,668	6,437	2015-16 2,999,228 337,440 3,336,668
		12-13 Rate 15-16 ADA 5,173.19 395.46			9.52% 290,093	9.51% 733	Increase 10.71% 290,093 0.00% - 0.00% - 9.52% 290,093

Ezequiel Tafoya Alvarado Academy	- ETAA Upda	ited FCMA	T		6/20/14
PROPOSITIO	ON 30 - EPA				
EPA Entitlement as % of statewide adjusted Revenue Limit	21.39%	18.19%	18.19%	18.19%	18.19%
CALCULATE APPLICATION OF EPA					
	2012-13	2013-14	2014-15	2015-16	2016-17
Adjusted Total Revenue Limit	1,918,737	1,899,078	2,045,790	2,045,790	2,045,790
CY Adjusted NSS Allowance		-	-	-	•
Total	1,918,737	1,899,078	2,045,790	2,045,790	2,045,790
Less Property Taxes/In-Lieu	332,486	337,440	337,440	337,440	337,440
Gross State Aid for Purposes of EPA	1,586,251	1,561,638	1,708,350	1,708,350	1,708,350
EPA Entitlement					
Proportionate Share*	410,399	345,448	372,135	372,135	372,135
Min EPA \$200/ADA	74,180	73,420	79,092	79,092	79,092
EPA Allocation	410,399	345,448	372,135	372,135	372,135
Application of EPA					
Phase-In Entitlement	1,918,737	2,557,997	3,046,575	3,336,668	3,474,364
Less Property Taxes/In-Lieu	332,486	337,440	337,440	337,440	337,440
Gross State Aid	1,586,251	2,220,557	2,709,135	2,999,228	3,136,924
Less EPA Allocation	410,399	345,448	372,135	372,135	372,135
Net State Aid	1,175,852	1,875,109	2,337,000	2,627,093	2,764,789
Minimum State Aid					
Adjusted Total Revenue Limit	1,918,737	1,899,078	2,045,790	2,045,790	2,045,790
2012-13 Deficited NSS Allowance	•	-	-	-	-
Less Property Taxes/In-Lieu	332,486	337,440	337,440	337,440	337,440
Less EPA Allocation	410,399	345,448	372,135	372,135	372,135
Revenue Limit Minimum State Aid	1,175,852	1,216,190	1,336,215	1,336,215	1,336,215
Categorical Minimum State Aid	529,098	525,554	552,003	552,003	552,003
Minimum State Aid Guarantee	1,704,950	1,741,744	1,888,218	1,888,218	1,888,218
Charter School Minimum State Aid Offset (effective 2014-15)	-	-	-	-	-
LCFF State Aid	1,704,950	1,875,109	2,337,000	2,627,093	2,764,789
EPA in Excess to LCFF Funding	-	-	0	0	

	Ezequiel Tafoya Alvarado Acaden			AT	6/20/14
***************************************	Minimum Proporti Summary Suppleme				
<u> مەرىبىدى بىر</u>		2013-14	2014-15	2015-16**	2016-17**
1.	LCFF Target Supplemental & Concentration Grant Funding from Colculator tab		880,399	889,551	891,327
2.	Prior Year (estimated) Expenditures for Unduplicated Pupils above what was spent on services for all pupils				
	Prior Year EIA expenditures 2014-15 py exp (2013-14 exp) must >= 2012-13 EIA exp				
3.	Difference [1] less [2]		880,399	889,551	891,327
4.	Estimated Additional Supplemental & Concentration Grant Funding [3] * GAP funding rate		246,952	302,003	193,151
	GAP funding rate		28.05%	33.95%	21.67%
5.	Estimated Supplemental and Concentration Grant Funding [2] plus [4] (unless [3]<0 then [1]) LCAP Section 3, Part C		246,952	302,003	193,151
5.	Base Funding LCFF Phase-In Entitlement less [5], excludes Targeted Instructional Improvement & Transportation		2,799,623	3,034,665	3,281,213
	LCFF Phase-In Entitlement		3,046,575	3,336,668	3,474,364
7/8.	Minimum Proportionality Percentage* [5] / [6] LCAP Section 3, Part D				
			8.82%	9.95%	5.899
If Stor	entage by which services for unduplicated students must be increased o 3a <=0, then calculate the minimum proportionality percentage at E lations only require an LEA to demonstrate how it is meeting the prop	stimated Suppleme portionality percent	ental & Concentration C tage in the LCAP year, n	or across all three years.	
	SUMMARY SUPPLEMENTAL	& CONCENTR			2016 17
·	nt year estimated supplemental and concentration gra	— nt funding in	2014-15	2015-16	2016-17
he LO	nt year estimated supplemental and concentration grad CAP year nt year Minimum Proportionality Percentage (MPP)	itt tuttuttig itt	246,952 8.82%	\$ 302,003 9.95%	\$ 193,15 5.89

LCFF Calculator Universal Assumptions Ezequiel Tafoya Alvarado Academy - ETAA Updated FCMAT 6/20/14

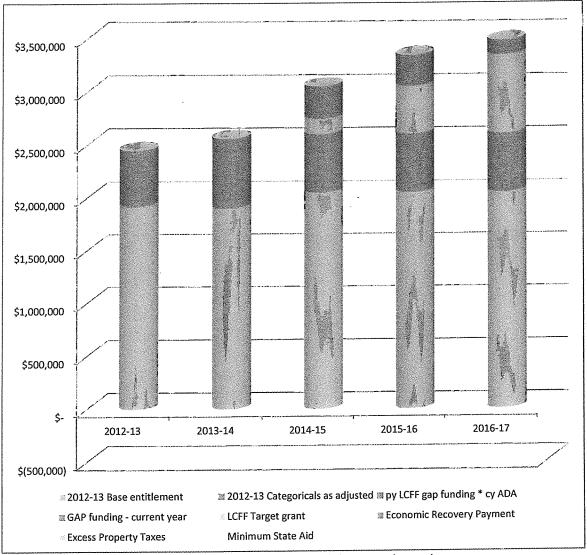
	Summary of Fund	ding				
	•	2013-14	201	4-15	2015-16	 2016-17
Target	\$	3,556,763	\$	3,829,213	\$ 3,901,046	\$ 3,972,087
Floor		2,424,632		2,741,461	 3,046,576	3,336,669
CY Gap Funding		133,365		305,115	290,093	137,695
ERT		-		•	-	-
Minimum State Aid		-			 -	 -
Total Phase-In Entitlement	\$	2,557,997	\$	3,046,575	\$ 3,336,668	\$ 3,474,364

	Compor	ents of LCFF	Ву О	bject Code			
		2012-13		2013-14	2014-15	 2015-16	 2016-17
8011 - State Aid	\$	1,175,852	\$	1,875,109	\$ 2,337,000	\$ 2,627,093	\$ 2,764,789
8011 - Fair Share		-		-	-	-	· · · · · · · · · · · · · · · · · · ·
8311 & 8590 - Categoricals		529,098		•	•	•	•
8012 - EPA		410,399		345,448	372,135	372,135	372,135
Local Revenue Sources:							
8021 to 8048 - Property Taxes				-	-	-	-
8096 - In-Lieu of Property Taxes				337,440	337,440	 337,440	 337,440
Property Taxes net of in-lieu		-		-	-	-	-
TOTAL FUNDING	\$	2,115,349	\$	2,557,997	\$ 3,046,575	\$ 3,336,668	\$ 3,474,364
Excess Taxes	\$	-	\$	0	\$ (0)	\$ (0)	\$ 0
EPA in excess to LCFF Funding	\$	(332,486)	\$	(0)	\$ 0	\$ 0	\$ (0)

Minimum Proportionality Percentage (N Summary Supplemental & Concentration				
2013-1		2014-15	 2015-16	 2016-17
Current year estimated supplemental and concentration grant funding in the LCAP ye Current year Minimum Proportionality Percentage (MPP)	ar \$	246,952 8.82%	\$ 302,003 9.95%	\$ 193,151 5.89%

Ezequiel Tafoya Alvarado Academy - ETAA Updated FCMAT	6/20/14
LOCAL CONTROL FUNDING FORMULA	

	2012-13	2013-14	2014-15	2015-16	2016-17
Excess Property Taxes	\$ <u> </u>	\$ 0	\$ (0)	\$ (0)	\$ 0
Minimum State Aid	\$ -	\$ -	\$ -	\$ -	\$ -
Economic Recovery Payment	\$ -	\$ -	\$ -	\$ -	\$ -
LCFF Target grant	\$ -	\$ -	\$ -	\$ -	\$ -
GAP funding - current year	\$ -	\$ 133,365	\$ 305,115	\$ 290,093	\$ 137,695
py LCFF gap funding * cy ADA	\$ _	\$ -	\$ 143,668	\$ 448,783	\$ 738,876
2012-13 Categoricals as adjusted	\$ 529,098	\$ 525,554	\$ 552,003	\$ 552,003	\$ 552,003
2012-13 Base entitlement	\$ 1,918,737	\$ 1,899,078	\$ 2,045,790	\$ 2,045,790	\$ 2,045,790
Total General Purpose Funding	\$ 2,447,835	\$ 2,557,997	\$ 3,046,575	\$ 3,336,668	\$ 3,474,364
Calculator tab: Recap total LCFF Proof	\$ 2,447,835 TRUE	\$ 2,557,997 TRUE	\$ 3,046,575 TRUE	\$ 3,336,668 TRUE	\$ 3,474,364 TRUE



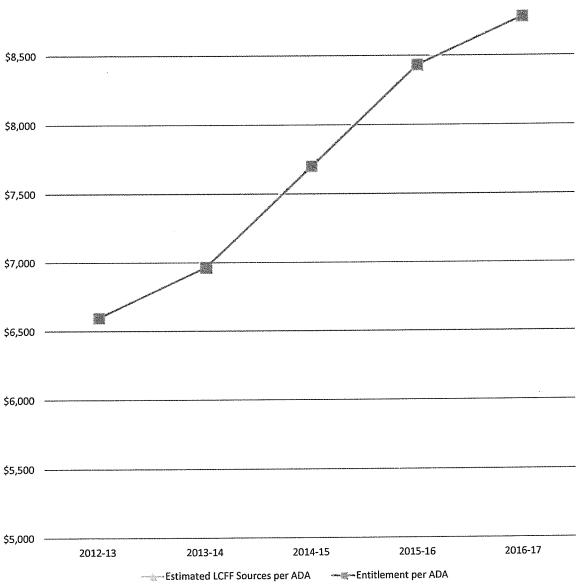
LCFF Entitlement and Funding Sources before COE Transfer, Choice and Charter Supplemental

Ezequiel Tafoya Alvarado Academy - ETAA Updated FCMAT	6/20/14
LOCAL CONTROL FUNDING FORMULA	

LCFF Entitlement per ADA

	 2012-13	 2013-14	 2014-15		2015-16	 2016-17
ADA	 370.90	 367.10	 395.46		395.46	395.46
Estimated LCFF Sources per ADA	\$ 6,599.72	\$ 6,968.12	\$ 7,703.88 \$;	8,437.43	\$ 8,785.63
Net Change per ADA		\$ 368.40	\$ 735.76 \$;	733.56	\$ 348.19
Net Percent Change		5.58%	10.56%		9.52%	4.13%
Estimated LCFF Entitlement per ADA	\$ 6,599.72	\$ 6,968.12	\$ 7,703.88 \$;	8,437.44	\$ 8,785.63
Net Change per ADA		\$ 368.40	\$ 735.76 \$		733.56	\$ 348.19
Net Percent Change		5.58%	10.56%		9.52%	4.13%





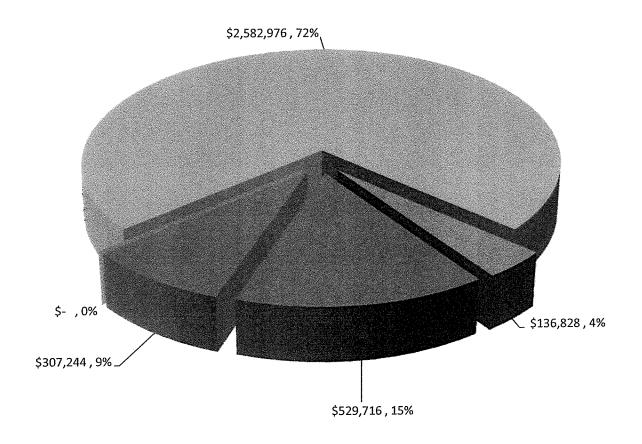
Ezequiel Tafoya Alvarado Academy - ETAA Updated FCMAT	
	-

6/20/14

LOCAL CONTROL FUNDING FORMULA

Components of LCFF Target Entitlement

Base Grant	\$ 2,582,976
Grade Span Adjustment	\$ 136,828
Supplemental Grant	\$ 529,716
Concentration Grant	\$ 307,244
Add-ons (TIIBG & Transportation)	\$ -
Total	\$ 3,556,764



■ Base Grant

■ Grade Span Adjustment

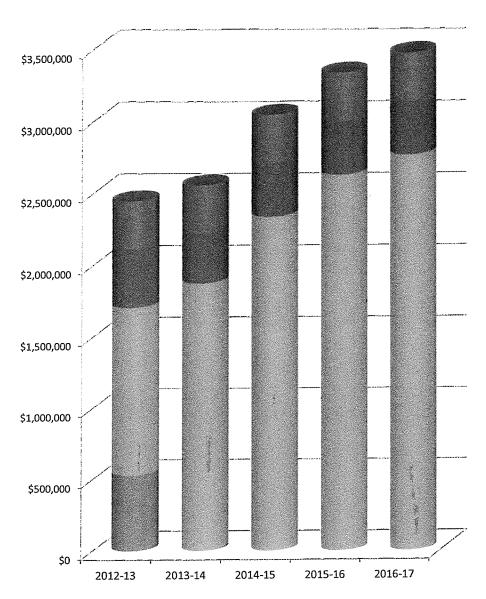
■ Supplemental Grant

Concentration Grant

Ezequiel Tafoya Alvarado Academy - ETAA Updated FCMAT											
LOCAL CONTROL FUNDING FORMULA											
Summary of Funding											
·	Ť		2013-14		2014-15		2015-16		2016-17		
Target		\$	3,556,763	\$	3,829,213	\$	3,901,046	\$	3,972,087		
Floor			2,424,632		2,741,461		3,046,576		3,336,669		
CY Gap Funding			133,365		305,115		290,093		137,695		
ERT			-		-		-		-		
Minimum State Aid			-		-		-				
Total Phase-In Entitlement		\$	2,557,997	\$	3,046,575	\$	3,336,668	\$	3,474,364		

C	omp	onents of LCFF	Ву	Object Code			
		2012-13		2013-14	2014-15	2015-16	 2016-17
8011 - State Aid	\$	1,175,852	\$	1,875,109	\$ 2,337,000	\$ 2,627,093	\$ 2,764,789
8011 - Fair Share		-		-	-		-
8311 & 8590 - Categoricals		529,098			7	•	•
8012 - EPA		410,399		345,448	372,135	372,135	372,135
Local Revenue Sources:							
8021 to 8048 - Property Taxes net of in-lieu		-		-	-	-	-
8096 - Charter's In-Lieu Taxes		332,486		337,440	337,440	337,440	 337,440
TOTAL FUNDING	\$	2,447,835	\$	2,557,997	\$ 3,046,575	\$ 3,336,668	\$ 3,474,364
Excess Taxes	\$	-	\$	0	\$ (0)	\$ (0)	\$ 0

	Ezequiel Tafoya Alvarado Academy - ETAA Updated FCMAT										
	LOCAL CONTROL FUNDING FORMULA										
EPA in excess to LCFF Funding	\$	- \$	(0) \$	0 \$	0 \$	(0)					



■ 8311 & 8590 - Categoricals

3 8011 - State Aid

≋ 8012 - EPA

38021 to 8048 - Property Taxes net of in-lieu

■ 8096 - Charter's In-Lieu Taxes

LCFF Entitlement Excess Taxes Minimum EPA Proof Total all Sources

\$	2,447,835	\$ 2,557,997	\$ 3,046,575	\$ 3,336,668 \$	3,474,364
•	· · ·	0	(0)	(0)	0
	-	-	0	0	-
\$	2,447,835	\$ 2,557,997	\$ 3,046,575	\$ 3,336,668 \$	3,474,364
	TRUE	TRUE	 TRUE	 TRUE	TRUE



AGENDA ITEM MADERA UNIFIED SCHOOL DISTRICT

Date: July 22, 2014

Subject: Approval of May 31, 2014 Student Body Statement of Club Trust

Accounts

Responsible Staff: Teri Bradshaw, Director of Fiscal Services

Agenda Placement: Consent

Background/ rationale:

Income and expenditures for the Student Body Statement of Club Trust Accounts for Madera High School, Madera South High School, Eastin Arcola High School, Thomas Jefferson Middle School, Martin Luther King Jr. Middle School, and Jack Desmond Middle School for May 1, 2014 through May 31, 2014.

The following information is being provided for each club:

- Beginning balance
- Income received
- Expenditures Posted
- Funds Transferred between Clubs
- Actual Ending Balance
- Encumbered (Reserved) Budget
- Ending Balance Net of Encumbrances

Financial impact:

None

Superintendent's recommendation:

Superintendent recommends approval of the May 31, 2014 Student Body Statement of Club Trust Accounts.

Supporting documents attached:

Account Analysis Report for May 1, 2014 through May 31, 2014 for:

- Madera High School
- Madera South High School
- Eastin Arcola High School
- Thomas Jefferson Middle School
- Martin Luther King Jr. Middle School
- Jack Desmond Middle School

Account Num	Account Name		Beg Balance	_	Inflows	_	Outflows		End Balance
Assets									
40-1203-00-00	Cash Sav-Wells Fargo TDC 2	\$	40,212.87	\$	0.00	\$	0.00	\$	40,212.87
40-1121-00-00	Cash, Checking		64,617.66		21,411.29		34,710.52		51,318.43
40-1201-00-00	Cash, Sav-CNTY BK (ASB)		43,943.30		7.22		0.00		43,950.52
40-1200-00-00	Cash, Savings-Wells Fargo Bank TDC		33,060.29		0.00		0.00		33,060.29
1201	Undeposited Funds	_	905.20		28,586.99	_	19,482.13	_	10,010.06
		\$	182,739.32	\$	50,005.50	\$	54,192.65	\$	178,552.17
Liabilities & Equ	uity								
40-2302-50-00	Academic Exploration	\$	231.06	\$	0.00	\$	0.00	\$	231.06
40-2355-50-00	Accapella Club		81.00		144.00		0.00		225.00
40-2391-40-00	Activities Pass Deposits		1,784.34		0.00		0.00		1,784.34
40-5102-10-00	Albonico Scholarship		9,100.00		0.00		0.00		9,100.00
40-2380-50-00	Anime Club		109.26		0.00		0.00		109.26
40-2370-50-00	Art Club		2,337.79		7.00		1,635.57		709.22
40-2301-50-00	Asian American Club		285.79		0.00		0.00		285.79
40-2310-30-00	Athletic Supplies		3,963.04		4,444.00		3,127.56		5,279.48
40-2242-50-00	B.F.F Bullying Forever Forgotten		334.00		0.00		0.00		334.00
40-2305-60-00	Band		204.63		0.00		0.00		204.63
40-2321-30-10	Basketball-Boys		85.20		0.00		0.00		85.20
40-2321-30-20	Basketball-Girls		12.73		0.00		0.00		12.73
40-2308-30-10	Block M- Boys & Girls		3,824.93		0.00		0.00		3,824.93
40-2309-50-00	Blue & White		1,628.06		9,391.00		3,732.95		7,286.11
40-2206-50-00	Blue Crew		572.39		0.00		399.00		173.39
40-2356-50-00	Book Club		131.30		0.00		0.00		131.30
40-2318-50-00	C.S.F.		1,226.17		0.00		0.00		1,226.17
40-2365-50-00	Chess Club		102.00		0.00		0.00		102.00
40-2319-60-00	Choir		1,052.14		835.25		362.82		1,524.57
40-2319-60-40	Choir-Musicals		723.00		0.00		0.00		723.00
40-2212-20-00	Class of 2012		1,001.93		0.00		0.00		1,001.93
40-2213-20-00	Class of 2013		2,113.97		0.00		0.00		2,113.97
40-2214-20-00	Class of 2014		4,587.74		130.00		1,971.00		2,746.74
40-2215-20-00	Class of 2015		5,028.59		0.00		421.85		4,606.74
40-2216-20-00	Class of 2016		1,729.90		1,886.65		772.70		2,843.85
40-2217-20-00	Class of 2017		0.00		223.20		0.00		223.20
40-2310-60-00	Colorguard		219.40		228.00		0.00		447.40
40-2320-30-00	Coyote Baseball		210.00		0.00		0.00		210.00
40-2338-50-00	Coyote Drama Productions		5,276.64		0.00		0.00		5,276.64
40-2324-30-00	Coyote Football		2,897.58		40.74		0.00		2,938.32
40-2247-50-00	Coyote PE		4.00		0.00		0.00		4.00
40-2327-30-00	Coyote Softball		80.08		0.00		0.00		80.08
40-2306-30-10	Coyote Tennis-Boys		0.00		58.84		58.84		0.00
40-2306-30-20	Coyote Tennis-Girls		885.00		0.00		0.00		885.00
40-2331-30-00	Coyote Track		3,604.20		220.00		704.60		3,119.60
40-2304-30-10	Coyote Water Sports-Boys		380.87		0.00		0.00		380.87
40-2304-30-20	Coyote Water Sports-Girls		721.89		0.00		0.00		721.89
40-2323-30-20	Cross Country-Boys & Girls		3,745.07		0.00		0.00		3,745.07
40-2201-20-00	Cyber High		746.00		625.00		0.00		1,371.00
40-5300-10-00	Dave Schoettler Memorial Schlr		1,040.00		0.00		0.00		1,040.00
90-1000-00-00	District Clearing		13,620.00		1,031.00		14,253.00		398.00
40-2392-40-00	E T Extravaganza		2,632.57		0.00		0.00		2,632.57
40-5103-10-00	E.L.L. Scholarship		125.00		0.00		0.00		125.00
40-2339-40-00	Executive Council		1,144.31		0.00		0.00		1,144.31

Account Num	Account Name	Beg Balance	Inflows	Outflows	End Balance
40-2341-50-00	F.B.L.A.	586.01	562.12	615.75	532.38
40-2371-50-00	Fashion Design Club	5,742.52	0.00	1,500.00	4,242.52
40-2343-50-00	FCCLA General Activities	1,199.44	0.00	0.00	1,199.44
40-2241-50-00	FCCLA Grant	1,250.00	0.00	0.00	1,250.00
40-5104-10-00	FCCLA Scholarship	295.88	0.00	0.00	295.88
40-2377-50-00	Fellowship of Christian Athlet	83.89	0.00	0.00	83.89
40-2340-50-00	Forensics	417.00	0.00	0.00	417.00
40-2337-50-00	Future Teachers	2,057.10	0.00	0.00	2,057.10
40-2350-50-00	Gay Straight Alliance	382.07	0.00	0.00	382.07
40-2320-50-00	Glee Club	1,140.92	0.00	0.00	1,140.92
40-2334-30-00	Golf	38.05	0.00	0.00	38.05
40-2207-30-00	Gymnastics	70.21	0.00	0.00	70.21
40-2369-50-00	Hinton's Historian's	46.80	0.00	0.00	46.80
40-2354-50-00	Impact Club	153.95	0.00	0.00	153.95
40-2342-50-00	Inclusion	374.72	280.00	0.00	654.72
40-2317-50-00	Indopak	1,329.40	0.00	0.00	1,329.40
40-5107-10-00	Jack Desmond Scholarship	120.00	0.00	0.00	120.00
40-5206-10-00	Joan Davis Memorial Scholarship	1,425.00	0.00	0.00	1,425.00
40-5114-10-00	Kelly Roberts Memorial	120.00	0.00	0.00	120.00
40-2221-50-00	Key Club	597.62	185.00	109.90	672.72
40-2209-40-00	Link Crew	26.65	0.00	0.00	26.65
40-2303-50-00	Literary Magazine	921.90	0.00	0.00	921.90
40-2349-50-00	M.A.Y.A. Club	3,796.75	0.00	272.22	3,524.53
40-2249-50-00	M.A.Y.A. Leadership Conference	1,093.14	2,500.00	625.00	2,968.14
40-2330-50-00	Madera High Bowling Club	1,418.16	80.00	36.00	1,462.16
40-2311-50-00	Maderan	2,058.40	0.00	0.00	2,058.40
40-2348-50-00	Mexican American Club	1,931.64	142.00	0.00	2,073.64
40-2314-40-00	MHS ASB-Transfers Only	1,083.45	0.00	0.00	1,083.45
40-2376-50-00	MHS Robotics	584.76	0.00	0.00	584.76
40-2204-40-00	MHS School Identification	1,006.32	0.00	0.00	1,006.32
40-2385-50-00	Opportunity Club	33.00	0.00	0.00	33.00
40-2345-30-00	P.E. Uniforms (Girls/Boys)	5,392.12	10.00	0.00	5,402.12
40-2315-70-00	Pep & Cheer Uniforms	475.55	0.00	0.00	475.55
40-2646-70-00	Pep & Cheer Winter Formal Only	8.67	0.00	0.00	8.67
40-2312-60-00	Piano/Guitar	377.83	0.00	0.00	377.83
40-5105-10-00	Ray Pool Scholarship	5,000.00	0.00	0.00	5,000.00
40-5314-10-00	Rodger Scott Memorial Schlrshp	600.00	0.00	0.00	600.00
40-5108-10-00	School of Business Scholarship	500.00	0.00	0.00	500.00
40-2352-50-00	Science Club	4,110.45	47.00	0.00	4,157.45
40-2367-50-00	Science Olympiad Club	46.85	0.00	0.00	46.85
40-2373-50-00	Snow/Ski Club	46.75	0.00	0.00	46.75
40-2358-50-00	Sober Graduation	1,736.24	0.00	0.00	1,736.24
40-2325-30-20	Soccer-Girls	383.47	0.00	0.00	383.47
40-2366-50-00	Special Ed/R.S.P.	661.62	0.00	0.00	661.62
40-2368-50-00	Sports Medicine Club	287.75	0.00	287.75	0.00
40-2313-40-00	Student Government General	31,057.16	6,402.82	3,757.63	33,702.35
40-5101-10-00	Student Govt Scholarship	2,569.59	0.00	0.00	2,569.59
40-2345-80-00	Student Store	9,736.93	1,108.75	346.91	10,498.77
40-2351-50-00	Teen Parent Club	846.58	224.20	0.00	1,070.78
40-2346-50-00	The Travel Club - Duncan Neddham (advisor)	302.80	50.00	345.24	7.56
40-2359-50-00	V.I.C.A.	45.88	0.00	0.00	45.88
40-2362-50-00	V.I.C.A. Architecture	2.26	0.00	0.00	2.26
40-2363-50-00	V.I.C.A. Auto Shop	1,156.79	0.00	0.00	1,156.79
40-2361-50-00	V.I.C.AMetal	1,306.80	0.00	0.00	1,306.80
40-2360-50-00	V.I.C.AWood	4,056.67	315.00	0.00	4,371.67

Transaction Summary

Account Num	Account Name	B	Beg Balance		Inflows	Outflows	 End Balance
40-2332-30-20	Volley-Girls		88.71		0.00	0.00	88.71
40-2332-30-10	Volleyball-Boys		359.89		0.00	0.00	359.89
40-2335-30-00	Wrestling		380.53		0.00	0.00	380.53
3001	Fund Balance		318.11	_	0.00	0.00	 318.11
		\$	182,824.32	\$	31,171.57	\$ 35,336.29	\$ 178,659.60
Revenue							
4001	Interest Income	\$	301.81	\$	8.98	\$ 0.00	\$ 310.79
		\$	301.81	\$	8.98	\$ 0.00	\$ 310.79
Expenses							
5001	Bank Charges	\$	386.81	\$	31.41	\$ 0.00	\$ 418.22
		\$	386.81	\$	31.41	\$ 0.00	\$ 418.22

Account Num	Account Name		Beg Balance	_	Inflows		Outflows	_E	nd Balance
Assets									
49-121-00-00	Cash, Checking	\$	202,942.02	\$	54,010.47	\$	54,412.23	\$	202,540.26
1201	Undeposited Funds		1,423.00		51,199.18		52,272.18		350.00
		\$	204,365.02	- -	105,209.65	\$	106,684.41	\$	202,890.26
		Ė		Ė		=	,	<u> </u>	
Liabilities & Equ	uity								
49-2387-50-00	Alfred Society Club	\$	213.10	\$	0.00	\$	0.00	\$	213.10
49-2370-50-00	Art Club		1,602.70		524.38		559.86		1,567.22
49-5210-10-00	Audrey Pool Scholarship		5,000.00		0.00		0.00		5,000.00
49-2376-50-00	AVID-College Club		730.67		1,314.42		0.00		2,045.09
49-2304-50-00	Awakening Club		698.37		260.33		158.40		800.30
49-2305-60-00	Band		199.75		0.00		0.00		199.75
49-2306-50-00	Black Student Union		2,004.60		67.50		0.00		2,072.10
49-2308-30-10	Block S Boys		2,493.24		272.00		360.45		2,404.79
49-2308-30-20	Block S Girls		164.89		0.00		132.98		31.91
49-2318-50-00	C.S.F.		5,581.63		291.00		100.24		5,772.39
49-2319-60-00	Choir		2,790.84		236.00		0.00		3,026.84
49-2214-20-00	Class of 2014		11,965.79		1,258.00		3,940.00		9,283.79
49-2215-20-00	Class of 2015		4,297.60		12,749.35		829.74		16,217.21
49-2216-20-00	Class of 2016		1,357.13		0.00		533.40		823.73
49-2217-20-00	Class of 2017		383.54		74.00		0.00		457.54
49-2310-60-00	Colorguard		821.76		0.00		0.00		821.76
49-2340-50-00	F.B.L.A.		1,303.32		711.28		667.67		1,346.93
49-2243-50-00	F.F.ANationals		2,693.25		300.00		0.00		2,993.25
49-2242-50-00	F.F.A. Activities		11,650.67		2,206.14		3,490.09		10,366.72
49-2249-50-00	F.F.A. Competitions		383.98		0.00		0.00		383.98
49-2246-50-00	F.F.A. Horse		289.60		120.42		48.81		361.21
49-2247-50-00	F.F.A. Materials		2,410.88		80.00		529.96		1,960.92
49-5225-10-00	F.F.A. Memorial Fund		2,332.00		0.00		0.00		2,332.00
49-2248-50-00	F.F.A. Ornamental Horticulture		17,279.33		1,472.00		4,354.18		14,397.15
49-2245-50-00	F.F.A. Plants		4,049.01		124.00		423.01		3,750.00
49-2244-50-00	F.F.A. Small Engine Equipment		4,578.09		0.00		431.96		4,146.13
49-2373-50-00	Fashion Club		2,734.09		2,325.00		1,754.08		3,305.01
49-2320-50-00	FCA Club		3.89		0.00		0.00		3.89
49-2250-50-00	FFA B.I.G.		965.26		0.00		0.00		965.26
49-2251-50-00	FFA West Fresno/Madera Section		5,090.01		0.00		248.75		4,841.26
49-2350-50-00	Friday Nite Live		537.87		110.99		465.77		183.09
49-2312-60-00	Guitar		440.24		515. <u>5</u> 5		280.30		675.49
49-2390-50-00	H.O.S.A.		4,767.04		5,280.37		4,791.24		5,256.17
49-2343-50-0	Hero		1,691.05		112.00		0.00		1,803.05
49-2369-50-00	History Club		829.32		0.00		0.00		829.32
49-2382-50-00	Indo Krew Club		712.23		45.50		688.97		68.76
49-2206-50-00	Key Club		354.00		442.75		0.00		796.75
49-2209-40-00	Link Crew		0.00		177.00		0.00		177.00
49-5230-10-00	M Wong Class of 85 Scholarship		3,000.00		0.00		0.00		3,000.00
49-2385-50-00	Opportunity Club		6,687.37		256.00		285.81		6,657.56
49-2316-70-00	Pep & Cheer Genl Fund Raiser		50.00		50.00		0.00		100.00
49-2378-50-00	Rainbow Alliance		1,773.70		0.00		0.00		1,773.70
49-2352-50-00	Science Club		1,444.58		20.00		225.00		1,239.58
49-2358-50-00	Sober Grad		1,530.00		325.00		1,021.68		833.32
49-2347-50-00	Spanish Club		1,551.97		235.90		538.96		1,248.91
49-2375-50-00	Stallion Club		971.93		0.00		0.00		971.93
49-2344-30-00	Stallion P.E. (Girls/Boys)		21,573.36		8,945.45		8,619.75		21,899.06
49-2327-30-00	Stallion Softball		57.01		0.00		0.00		57.01

Transaction Summary

Account Num	Account Name	B	Beg Balance	Inflows		Outflows	E	nd Balance
49-2336-50-00	Stallion Theatrical Company		25,524.67	0.00		4,927.65		20,597.02
49-2314-40-00	STDNT Government Parking Permits		1,920.60	624.00		66.00		2,478.60
49-2313-40-00	Student Government General		26,051.28	5,670.84		13,829.56		17,892.56
49-2208-30-00	Table Tennis		655.18	188.45		299.27		544.36
49-2309-50-00	The Spur (Yearbook)		4,291.74	6,558.00		3,300.00		7,549.74
49-2330-50-00	Yearbook Club		2,918.63	2,953.10		423.53		5,448.20
3001	Fund Balance		500.00	 0.00	_	0.00		500.00
		\$	205,902.76	\$ 56,896.72	\$	58,327.07	\$	204,472.41
Revenue								
4001	Interest Income	\$	47.60	\$ 5.59	\$	0.00	\$	53.19
		\$	47.60	\$ 5.59	\$	0.00	\$	53.19
Expenses								
5001	Bank Charges	\$	1,585.34	\$ 50.00	\$	0.00	\$	1,635.34
		\$	1,585.34	\$ 50.00	\$	0.00	\$	1,635.34

Account Num	Account Name	Be	Beg Balance		Inflows		Outflows	End Balance	
Assets									
57-1121-00-00 1201	Cash, Checking Undeposited Funds	\$	16,825.31 220.35	\$	1,996.68 1,956.03	\$	4,709.63 2,176.38	\$	14,112.36 0.00
		\$	17,045.66	\$	3,952.71	\$	6,886.01	\$	14,112.36
Liabilities & Equ	uity								
57-2352-50-00 57-2350-50-00 57-2340-50-00 57-2313-40-00	Biology Club Cal Safe Leadership Student Government General	\$	327.80 7,415.86 8,909.86 392.14 17,045.66	_	0.00 1,214.30 703.30 38.43 1,956.03	\$	327.80 2,005.99 2,375.84 0.00 4,709.63		0.00 6,624.17 7,237.32 430.57 14,292.06
Revenue									
		\$	0.00	\$	0.00	\$	0.00	\$	0.00
Expenses									
57-2314-40-00	Cash Over/Short Account	\$	0.00	\$	179.70	\$	0.00	\$	179.70
		\$	0.00	\$	179.70	\$	0.00	\$	179.70

Liabilities & Equit 56-5220-10-00 56-2376-50-00 56-2305-60-00 56-2320-30-00 56-2321-30-10 56-2308-30-10	Account Name CASH, CHECKING Undeposited Funds	\$ \$ \$	22,938.75 231.00	\$ 4,238.47	Outflows 4,534.01		nd Balance
56-1121-00-00 1201 Liabilities & Equit 56-5220-10-00 56-2376-50-00 56-2320-30-00 56-2321-30-10 56-2308-30-10	Undeposited Funds		231.00	\$ ***	\$ 4,534.01	\$	22 642 24
Liabilities & Equit 56-5220-10-00 56-2376-50-00 56-2305-60-00 56-2320-30-00 56-2321-30-10 56-2308-30-10	Undeposited Funds		231.00	\$ ***	\$ 4,534.01	\$	22 642 24
Liabilities & Equit 56-5220-10-00 56-2376-50-00 56-2305-60-00 56-2320-30-00 56-2321-30-10 56-2308-30-10		\$				7	22,643.21
56-5220-10-00 56-2376-50-00 56-2305-60-00 56-2320-30-00 56-2321-30-10 56-2308-30-10	b y	\$		4,007.47	4,238.47		0.00
56-5220-10-00 56-2376-50-00 56-2305-60-00 56-2320-30-00 56-2321-30-10 56-2308-30-10	tv		23,169.75	\$ 8,245.94	\$ 8,772.48	\$	22,643.21
56-2376-50-00 56-2305-60-00 56-2320-30-00 56-2321-30-10 56-2308-30-10	•						
56-2305-60-00 56-2320-30-00 56-2321-30-10 56-2308-30-10	Anderson Scholarship	\$	780.50	\$ 0.00	\$ 0.00	\$	780.50
56-2320-30-00 56-2321-30-10 56-2308-30-10	AVID		450.50	0.00	0.00		450.50
56-2321-30-10 56-2308-30-10	Band		3,011.99	0.00	0.00		3,011.99
56-2308-30-10	Baseball		1,550.00	0.00	1,190.01		359.99
56-2308-30-10	Basketball (Boys')		324.00	0.00	0.00		324.00
56-2318-50-00	Block J		237.00	652.45	889.45		0.00
	C.J.S.F.		154.68	0.00	0.00		154.68
56-2316-70-00	Cheer		704.34	0.00	0.00		704.34
56-2319-60-00	Choir		3,061.55	127.83	0.00		3,189.38
56-2336-50-00	Drama Club		248.33	0.00	0.00		248.33
56-2324-30-00	Football		0.00	50.14	50.14		0.00
56-2358-50-00	Girls Involvement		109.29	0.00	0.00		109.29
56-2304-50-00	Mission 2012		329.89	0.00	0.00		329.89
56-2344-30-00	PE		5,300.93	0.00	1,723.74		3,577.19
56-2385-50-00 I	Peer Helpers		286.35	212.00	0.00		498.35
	Softball		507.09	0.00	0.00		507.09
56-2313-40-00	Student Government General		2,617.88	3,520.78	1,236.40		4,902.26
56-2329-30-00	Tennis		795.93	0.00	0.00		795.93
56-2309-50.00	Yearbook - Class		2,699.50	0.00	 0.00		2,699.50
		\$	23,169.75	\$ 4,563.20	\$ 5,089.74	\$	22,643.21
Revenue							
		\$	0.00	\$ 0.00	\$ 0.00	\$	0.00
Expenses			_				

Transaction Summary

Account Num	Account Name	B	eg Balance		Inflows		Outflows		End Balance
Assets									
39-1121-00-00	CASH, CHECKING	\$	29,684.14	\$	5,878.42	\$	10,863.33	\$	24,699.23
1201	Undeposited Funds		0.00		5,756.00		5,756.00	_	0.00
		\$	29,684.14	\$	11,634.42	\$	16,619.33	\$	24,699.23
Liabilities & Equ	uity								
39-2310-30-00	Athletics	\$	4,177.08	\$	0.00	\$	66.00	\$	4,111.08
39-2376-50-00	AVID		2,080.42		0.00		1,440.00		640.42
39-2318-50-00	CJSF		1,181.69		1,318.42		1,005.99		1,494.12
39-2346-50-00	Intl Club		135.32		0.00		0.00		135.32
39-2385-50-00	Peer Helpers		1,796.20		0.00		629.58		1,166.62
39-2313-40-00	Student Council		18,305.08		3,930.00		5,297.76		16,937.32
39-2330-50- 00+	Yearbook Club		2,030.35		630.00		2,420.00		240.35
		\$	29,706.14	\$	5,878.42	\$	10,859.33	\$	24,725.23
Revenue									
		\$	0.00	\$	0.00	\$	0.00	\$	0.00
Expenses									
5001	Bank Charges	\$	23.00	\$	4.00	\$	0.00	\$	27.00
39-2314-40-00	Cash Over/Short Account		(1.00)	_	0.00	_	0.00	_	(1.00)
		\$	22.00	\$	4.00	\$	0.00	\$	26.00
								-	

Transaction Summary From May 1, 2014 to May 31, 2014

Account Num	Account Name	B	eg Balance	_	Inflows	_	Outflows	End Balance	
Assets									
60-1121-00-00	Checking	\$	14,914.94	\$	13,878.46	\$	15,737.58	\$	13,055.82
1201	Undeposited Funds		0.00		16,478.66		16,478.66		0.00
		\$	14,914.94	\$	30,357.12	\$	32,216.24	\$	13,055.82
Liabilities & Eq	uity								
2001	Accounts Payable	\$	0.00	\$	1,289.50	\$	0.00	\$	1,289.50
60-2313-40-00	ASB		4,373.80		11,198.78		11,146.92		4,425.66
60-2376-50-00	AVID-College Club		21.96		0.00		0.00		21.96
60-2305-60-00	Band		120.00		0.00		0.00		120.00
60-2330-50-00	Block D		6,878.94		2,014.00		6,950.00		1,942.94
60-2318-50-00	CJSF		68.00		0.00		0.00		68.00
60-2355-50-00	Gamers		177.26		0.00		0.00		177.26
60-2358-50-00	Girl Involvement		184.24		0.00		0.00		184.24
60-2385-50-00	Peer Helpers		444.63		960.00		630.86		773.77
60-2302-50-00	Principal's Incentive Account		248.08		31.38		0.00		279.46
60-2367-50-00	Science Club		776.03		0.00		0.00		776.03
60-2309-50-00	Yearbook		302.00		1,485.00		110.00		1,677.00
3001	Fund Balance		1,320.00		0.00		0.00		1,320.00
		\$	14,914.94	\$	16,978.66	\$	18,837.78	\$	13,055.82
Revenue									
		\$	0.00	\$	0.00	\$	0.00	\$	0.00
Expenses									
		\$	0.00	\$	0.00	\$	0.00	\$	0.00
				_		_		_	



AGENDA ITEM MADERA UNIFIED SCHOOL DISTRICT

Date: July 22, 2014

Subject: Approval of June 2014 Payroll Payment Order

Responsible Staff: Teri Bradshaw, Director of Fiscal Services

Agenda Placement: Consent

Background/ rationale:

Payroll warrants are processed monthly and subsequently sent to the Board for ratification. The payroll warrants processed are within the current Board Approved budget allocations.

Financial impact:

Financial impact of payroll warrants processed from 6/1/2014 through 6/30/2014:

	CURRENT YR	CURRENT YR	CURRENT YR
	6/5/2014	6/16/2014	6/30/2014
FOR ALL FUNDS:	\$25,505.14	\$1,553.92	\$9,658,955.79
CANCELLED WARRANTS:	\$0.00	\$0.00	\$0.00
TOTAL:	\$25,505.14	\$1,553.92	\$9,658,955.79

GRAND TOTAL \$9,686,014.85

Superintendent's recommendation:

Superintendent recommends approval of the Payroll Payment Order.

Supporting documents attached:

- Payment Orders for Checks Processed on:
 - 0 6/05/2014
 - 0 6/16/2014
 - 0 6/30/2014

PAYROLL PAYMENT ORDER TO THE COUNTY SUPERINTENDENT OF SCHOOLS AND COUNTY AUDITOR OF MADERA COUNTY, CALIFORNIA

SUBMIT	TED BY: MADERA UNIFIED S	CHOOL DISTRIC	Т					CHEC	K DATE:		6/5/2014
								BOAF	RD DATE:	-	//22/2014
PAYROL	L PRELIST IN REQUEST:	JUNE 20	14 SUPPLEMI	ENTAL							
TOTAL	REQUESTS BY FUND FOR PAY	VRAERIT.								TOTA	LS BY FUNDS:
83500	01 GENERAL FUND	Gross - \$	20,733.00	Ret H/W -	<u> </u>		PERS Red			1012	ILS BT FUNDS.
83300	OT GENERAL FORD	<u>Gross</u> - \$	875.59	H/W -			W/C		377.71		
		<u>Medi</u> - \$	300.66	PERS -		321.68	Ret H/W Adj		470.64		
		SUI - \$	10.36	STRS -		545.36	NCCTITIVE AND		470.04	\$	23,635.00
83510	11 ADULT ED	Gross -		Ret H/W -			PERS Red	-		<u> </u>	
	The second secon	Fica -		<u>H/W</u> -			W/C				
		Medi -		PERS -			Ret H/W Adj		-		
		SUI -		STRS -						\$	-
83550	12 CHILD DEVELOPMENT	Gross -		Ret H/W -		******	PERS Red	-			
		Fica -		H/W -			W/C				
		Medi -		PERS -			Ret H/W Adj		-		
		SUI -		STRS -						\$	-
83540	13 CAFETERIA	Gross - \$	1,517.55	Ret H/W -			PERS Red	•	***************************************		
	***************************************	Fica - \$	94.09	H/W -			W/C	- \$	27.65		
		Medi - \$	22.00	PERS -	\$	173.64	Ret H/W Adj	- \$	34.45		
		<u>SUI</u> - \$	0.76	STRS -				-		\$	1,870.14
83530	25 DEVELOPER FEES	Gross -		Ret H/W -			PERS Red	-			
		Fica -		<u>H/W</u> -			<u>w/c</u>	•			
		<u>Medi</u> -		PERS -			Ret H/W Adj	- \$	-		
		<u>SUI</u> -		<u>STRS</u> -				•		\$	-
<u>83730</u>	35 SCHOOL FACILITIES	Gross -		Ret H/W -			PERS Red	-			
		<u>Fica</u> -		<u>H/W</u> -			<u>w/c</u> -	-			
		<u>Medi</u> -		PERS -			Ret H/W Adj	- \$	-		
		<u>SUI</u> -		<u>STRS</u> -				.		\$	-
						G	RAND TOTAL	:		\$	25,505.14
BY ORD	ER OF THE GOVERNING BOA	RD THE COUNTY	/ SUPERINTEI	NDENT OF S	CHOOLS	& THE AUI	DITOR OF MA	DERA (COUNTY ARI	E HERE	ВҮ
AUTHOR	RIZED TO TRANSFER THE ABO	OVE LISTED FUN	DS TO THE SO	CHOOLS WA	RRANT C	HECKS TO	THE CLAIMA	NTS OF	SAID SCHO	OL DIS	TRICT AS PER
ATTACH	ED LISTING. PAYROLL REVO	LVING FUND (E.	C. 42546). TH	IEY ARE FUR	THER AU	THORIZED	TO DRAW				
	•	_									
APPROV	ED BY:	1. da	hell.)		DATE:	7-	8-1			
	July H			, 	-			0 /	7	•	
	TERI BRADSHAW,	DIRECTOR OF I	-ISCAL SERVI	CES							
PAYMEN	IT ORDER PREPARED BY:				CHAD \	WALLACE				-	
				PAYR	OLL ACCO	DUNTING "	rech v				
*	********	******	*****FOR CC	UNTY SCHO	OLS USE	ONLY***	******	*****	********	*****	*****
AUDITE	D BY:					DATE:					

			4	2			
Page 3 of 3		Σ	Docks		0.00		
			P/R Ben WComp Ben		405.36		
		ᅩ	P/R Ben		0.00		
07/02/2014	8:35 am	~~	Strs Ben		545.36		
	AM	-	Pers Ben		495.32		
Payroll Summary ny for Payroll Dated : 6/5/2014 8:33:00	6/5/2014 8:33:00	I	H/W Ben		0.00		
	Employer Summary for Payroll Dated : 6/5/2014 8:33:00 AM	for Payroll Dated :	9	Sui Ben		11.12	
g.		ᄔ	Sdi Ben	Oth4 Ben	0.00	0.00	SUI Wages: 22,250.55
	Empl	Ш	Medi Ben	Oth3 Ben	322.66	0.00	
		۵	Fica Ben	Oth2 Ben	969.68	0.00	
		၁	Alt. Ret Ben	Oth1 Ben	0.00	0.00	
		В	ext. Gross/Rate Alt. Ret Ben	Ret. Base	10,814.80	130,065.74	
		A	Ext.Gross		22,250.55		

Totals by type:		
\$ 22,250.55 Gross		
\$ 969.68 Fica		
\$ 322.66 Medi		
\$ 11.12 SUI		
\$ - Ret H/W		
 \$ 505.09 *Ret H/W 2.27% adj	7% adj	
M/H - \$		
\$ 495.32 PERS		
\$ 545.36 STRS		
\$ - PERS Red	•	
\$ 405.36 W/C		
\$ 25,505.14 Total	***************************************	
-		
\$ - Dock Recap		
*To be adjusted		
Not on Summary Report		

 District Totals:
 MADERA UNIFIED

 Number Of Employees:
 Number Of Employees:

 Nocumentation/FCOE\PayrollSummaryEmplyer_v1_1.rpt

8

Rev. 1.1

PAYROLL PAYMENT ORDER TO THE COUNTY SUPERINTENDENT OF SCHOOLS AND COUNTY AUDITOR OF MADERA COUNTY, CALIFORNIA

SUBMIT	TED BY: MADERA UNIFIED SC	HOOL DISTRICT					CHECK	DATE:	6	/16/2014	
								BOARD	DATE:	7	/22/2014
PAYROL	L PRELIST IN REQUEST:	JUNE 20	014 MID-MO	NTH							
TOTAL F	REQUESTS BY FUND FOR PAY	MENT:								TOTA	LS BY FUNDS:
83500	01 GENERAL FUND	Gross - \$	1,265.69	Ret H/W -			PERS Red -				
		Fica - \$	78.47	<u>H/W</u> -			<u>w/c</u> -	\$	23.06		
		<u>Medi</u> - \$	18.35	PERS -	. \$	138.99	Ret H/W Adj -	\$	28.73		and the same of th
		<u>SUI</u> - \$	0.63	STRS -			-			\$	1,553.92
83510	11 ADULT ED	Gross -		Ret H/W -	•		PERS Red -				-
		<u>Fica</u> -		<u>H/W</u> -			<u>w/c</u> -				
		<u>Medi</u> -		PERS -	•		Ret H/W Adj -	\$	=		
		<u>SUI</u> -		STRS -	-		-			\$	-
83550	12 CHILD DEVELOPMENT	<u>Gross</u> -		Ret H/W -	•		PERS Red -				
		<u>Fica</u> -		<u>H/W</u> -	•		<u>w/c</u> -				
		<u>Medi</u> -		PERS -	•		Ret H/W Adj -	\$	-		
		<u>SUI</u> -		<u>STRS</u> -			-			\$	-
83540	13 CAFETERIA	<u>Gross</u> -		Ret H/W -			PERS Red -				
		<u>Fica</u> -		<u>H/W</u> -			<u>W/C</u> -				
		<u>Medi</u> -		PERS -			Ret H/W Adj -	\$	-		
		<u>SUI</u> -		STRS -						\$	
83530	25 DEVELOPER FEES	<u>Gross</u> -		Ret H/W -			PERS Red -				
		Fica -		<u>H/W</u> -			<u>w/c</u> -				
		<u>Medi</u> -		PERS -			Ret H/W Adj -	\$	•		
		<u>SUI -</u>		STRS -				· · · · · · · · · · · · · · · · · · ·		\$	-
83730	35 SCHOOL FACILITIES	Gross -		Ret H/W -			PERS Red -				
Ì		<u>Fica</u> -		<u>H/W</u> -			<u>W/C</u> -				
		<u>Medi</u> -		PERS -			Ret H/W Adj -	\$	-	,	
L		<u>SUI</u> -		STRS -	-					\$	4 550.00
						Gi	RAND TOTAL:			\$	1,553.92
AUTHOR	ER OF THE GOVERNING BOAF RIZED TO TRANSFER THE ABO ED LISTING. PAYROLL REVOL	VE LISTED FUN	DS TO THE SO	CHOOLS WA	RRAN	T CHECKS TO	THE CLAIMAN				
APPROV	TERI BRADSHAW,	Pradse DIRECTOR OF F	· · · · · · · · · · · · · · · · · · ·	CES		DATE:	7-	8-	4	-	
PAYMEN	NT ORDER PREPARED BY:					D WALLACE				•	
				PAYR	OLL A	CCOUNTING	rech v				
×	********	*****	****FOR CC	OUNTY SCHO	OLS U	SE ONLY***	*****	*****	****	****	****
AUDITE	O BY:					DATE:					

District Totals: MADERA UNIFIED

Not on Summary Report

*To be adjusted

Dock Recap

\$ 23.06 W/C \$ 1,553.92 Total

_	
AULIDE	
\subseteq	2
Ē	
Oyee	2
ņ	?

c	ė
7	Ī

Rev. 1.1

						0000	2 - 1						
							0.00	0.00	0.00	0.00	4,441.15		
0.00	23.06	0.00	0.00	138.99	0.00	0.63	0.00	18.35	78.47	0.00	1,059.56	1,265.69	1
							Oth4 Ben	Oth3 Ben	Oth2 Ben	Oth1 Ben	Ret. Base		
Docks	P/R Ben WComp Ben	P/R Ben	Strs Ben	Pers Ben	H/W Ben	Sui Ben	Sdi Ben	Medi Ben	Fica Ben	Alt. Ret Ben	Gross/Rate	Ext.Gross	EMPR
M	_	7	<u>_</u>		ェ	G	711	æ	D	С	В	A	
Page 2 of 2			07/02/2014 9:19 am	0 AM	Y 1/16/2014 8:29:00	Payroll Summary Employer Summary for Payroll Dated : 6/16/2014 8:29:00 AN	Pa yer Summary for	Emplo					

07/02/2014

Page 2 of 2

1,265.69

Totals by type: \$ 1,265.69 Gross \$ 78.47 Fica

18.35 Medi 0.63 SUI

- Ret H/W 28.73 *Ret H/W 2.27% adj - H/W

138.99 PERS - STRS

PERS Red

PAYROLL PAYMENT ORDER TO THE COUNTY SUPERINTENDENT OF SCHOOLS

AND COUNTY AUDITOR OF MADERA COUNTY, CALIFORNIA

SUBMIT	ECK DATE:		6/30/2014								
								ВО	ARD DATE:		7/22/2014
									•		
PAYROL	PRELIST IN REQUEST:	JUNE	2014 REGULA	AR							
TOTAL 0	FOURTE DV FUND FOR DAY	NAENT.								TOT	ALS BY FUNDS:
83500	01 GENERAL FUND		7,958,654.78	Ret H/W -	Ś	181,032.71	PERS Red -				ALS OT TORROST
83300	OT GENERALT GND	Fica - \$	114,366.55	<u>H/W</u> -		6,660.85	W/C -		144,859.70		
		Medi - \$	111,120.95	PERS -		172,934.94	Ret H/W Adj -	\$	(371.25)		
		SUI - \$	3,974.09	STRS -		498,061.39				\$	9,191,294.71
83510	11 ADULT ED	Gross - \$	62,489.12	Ret H/W -	\$	1,418.51	PERS Red -				
		Fica - \$	1,751.86	<u>H/W</u> -			<u>w/c</u> -	\$	1,138.57		
		<u> Medi</u> - \$	906.11	PERS -	\$	2,321.45	Ret H/W Adj -				
		<u>SUI</u> - \$	31.22	<u>STRS</u> -	\$	2,509.77	-			\$	72,566.61
83550	12 CHILD DEVELOPMENT	<u>Gross</u> - \$	93,213.51	Ret H/W -	\$	2,116.00	PERS Red -				
		<u>Fica</u> - \$	3,466.25	<u>H/W</u> -			<u>w/c</u> -	\$	1,698.36		
		<u>Medi</u> - \$	1,351.59	PERS -	\$	3,920.60	Ret H/W Adj -				
		<u>SUI</u> - \$	46.58	<u>STRS</u> -	\$	3,077.61				\$	108,890.50
<u>83540</u>	13 CAFETERIA	Gross - \$	227,618.46	Ret H/W -	\$	5,201.32					
		<u>Fica</u> - \$	13,923.98	<u>H/W</u> -			<u>w/c</u> -		4,102.97		
		<u>Medi</u> - \$	3,256.43	PERS -	\$	21,595.07	Ret H/W Adj -	\$	(34.38)		
		<u>SUI</u> - \$	112.25	STRS -			-			\$	275,776.10
<u>83530</u>	25 DEVELOPER FEES	Gross - \$	8,178.84	Ret H/W -	\$	185.66	PERS Red -		140.03		
		Fica - \$	507.09	<u>H/W</u> -		025.02	<u>W/C</u> -		149.02		
		<u>Medi</u> - \$	118.60	PERS -	\$	935.82	Ret H/W Adj -			\$	10,079.12
	DE COLLOGI ELCUITIES	<u>SUI</u> - \$	4.09	STRS -		6.42	PERS Red -			\ <u>`</u>	10,073.12
<u>83730</u>	35 SCHOOL FACILITIES	Gross - \$	283.00 17.55	<u>Ret H/W</u> - H/W -	Ģ	0.42	W/C -		5.16		
		<u>Fica</u> - \$ <u>Medi</u> - \$	4.10	PERS -	¢	32.38	Ret H/W Adj ~		5.10		
		SUI - \$	0.14	STRS -	7	32.30	<u> </u>			\$	348.75
L		301 - 3	0.14	3110		GI	RAND TOTAL:			\$	9,658,955.79
						U.	MAID TOTAL			 -	3,000,000
BY ORDI	ER OF THE GOVERNING BOAF	RD THE COUNT	Y SUPERINTEN	IDENT OF SC	НОС	OLS & THE AU	DITOR OF MA	DER	A COUNTY AR	E HEF	REBY
ALITHOR	RIZED TO TRANSFER THE ABO	VE LISTED FUN	IDS TO THE SC	HOOLS WAR	RAN	NT CHECKS TO	THE CLAIMAI	NTS	OF SAID SCHO	OL D	ISTRICT AS PER
	ED LISTING. PAYROLL REVOL										
,,,,,,,,,,,,,,,,,,,,,,,,,,,,,,,,,,,,,,,		,	•								
		<i>a</i>									
APPROV	'ED BY: / ^ /	3. 1.				DATE:		0	11.1		
	~ lui	nausi	ran		-		7-	_	17	-	
	TERI BRADSHAW,	DIRECTOR OF	FISCAL SERVIO	CES							
PAYMEN	NT ORDER PREPARED BY:				CH.	AD WALLACE					
				PAYRO	LL A	ACCOUNTING .	TECH V				
,	*********	*******	*****FOR CO	UNTY SCHO	DLS I	USE ONLY***	*******	***	******	****	****
AUDITE	D BY:					DATE	:				
· · · ·											

===	
Ö	
×	
≃	
3	
₫	
⇉	
괊	
₫.	
Ξ.	
Ŧ	
C	
NECOEN	
LLJ	
₹7	
ρŢ	
⋍	
오	
$\overline{\alpha}$	
=	
3	
3	
<u>a</u>	
nary)	
m	
==	
ಕ	
₹	
Œ	
\Documentation\FCOE\PayrollSummary\Emplyer_v1	
≤.	
v1_1.rpt	
Ħ	
\approx	

Rev. 1.1

					2,13/	Or Employees:	Numbel			MADERA UNIFIED	JISTRICT FOTAIS:
					2,137	Number Of Employees:	Number	Jd;	V type: 50,437.71 Gross 34,033.28 Fica 16,757.78 Medi 4,168.37 SUI 89,960.62 Ret H/W (405.63) *2.27% Ret H/W adj. 6,660.85 H/W 01,740.26 PERS 03,648.77 STRS - PERS Red 51,953.78 W/C 58,955.79 Total 82,578.40 Dock recap djusted ummary Report UNIFIED	Totals by type: \$ 8,350,437.71 Gross \$ 134,033.28 Fica \$ 116,757.78 Medi \$ 4,168.37 SUI \$ 189,960.62 Ret H/W \$ (405.63) *2.27% Re \$ 6,660.85 H/W \$ 201,740.26 PERS \$ 201,740.26 PERS \$ 503,648.77 STRS \$ 503,648.77 STRS \$ 9,658,955.79 Total \$ 82,578.40 Dock rec: *To be adjusted Not on Summary Report MADERA UNIFIED	District Totals:
						8,345,764.63	SUI Wages :				
							0.00	189,960.62	0.00 0.00	52,496,863.28	
82,578.40	151,953.78	0.00	503,648.77	201,740.26	6,660.85	4,168.37	0.00	116,757.78	0.00 134,033.28	7,924,385.52	8,350,437.71
							0014	On o oci	סמיל ספוז	1,00 Dage Coll Dell	

EMPR

Ext.Gross

Gross/Rate Ret. Base

Alt. Ret Ben Oth1 Ben

Fica Ben Oth2 Ben

Medi Ben Oth3 Ben

Sdi Ben Oth4 Ben

Sui Ben

H/W Ben

Pers Ben

Strs Ben

P/R Ben

WComp Ben

Docks 4

5

≤

Payroll Summary Employer Summary for Payroll Dated: 6/30/2014 8:20:00 AM

07/02/2014 9:59 am

Page 7 of 7

œ



AGENDA ITEM MADERA UNIFIED SCHOOL DISTRICT

Date: July 22, 2014

Subject: Approval of May 31, 2014 Financial Report

Responsible Staff: Teri Bradshaw, Director of Fiscal Services

Agenda Placement: Consent

Background/ rationale:

The Financial Report is provided to the Board on a monthly basis to insure that the Board is aware of the current financial status of the District. It is comprised of a Combined Balance Sheet of all funds, General Fund Cash Flow Statement, and pie charts of the General Fund Revenue and Expenditure Budgets. The report is also used as a tool for the Board and Administrators to aid in making necessary financial decisions to meet the goals of the District.

The Combined Balance Sheet provides a snapshot of the District's current assets, liabilities, and ending fund balance for each Fund. In accordance with GASB 54 the ending fund balance is classified as follows: Nonspendable, Restricted, Committed, Assigned, and Unassigned.

In the General Fund the "Unassigned" fund balance, as defined by GASB 54, reflects the residual balance that has not been assigned to other funds and that is not restricted, committed, or assigned to specific purposes. The District's 3% required Reserve for Economic Uncertainty (REU) is included in the General Fund "Unassigned" ending fund balance classification.

The Cash Flow Statement is a statement of General Fund actual revenues, expenditures, and cash balance through May 31, 2014 and projected revenues, expenditures, and cash balance through June 30, 2014.

The pie charts represent the % General Fund Revenue by funding source and the % General Fund Expenditures salaries and benefits compared to the all other operating expenses.

Financial impact:

Net financial impact to General Fund = [\$529,932.95] decrease in projected fund balance and an increase to other funds of \$96,938.95.

Superintendent's recommendation:

Superintendent recommends approval of the May 31, 2014 Financial Report.

Supporting documents attached:

Combined Balance Sheet as of May 31, 2014 General Fund Cash Flow & Chart through May 31, 2014 Revenue Pie Chart by Funding Source Expenditure Chart by Object Code

Combined Balance Sheet - All Fund Types - May 31, 2014

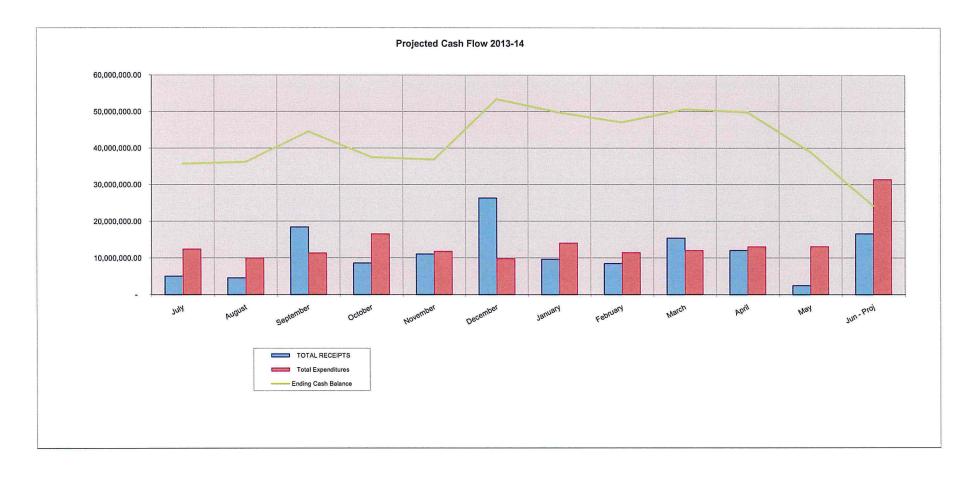
		Acct Code	Fund 01 General Fund	Fund 11 Adult Education	Fund 12 Child Development	Fund 13 Child Nutrition	Fund 14 Deferred Maintenance	Fund 21 Building Fund Bond Proceeds	Fund 25 Developer Fees	Fund 27 Redevelopment Agency
AS	SSETS:						manitorianos	Donarroocca	1 000	rigoloy
1.	Cash									
	a) in County Treasury	9110	\$ 38,948,388.40	\$ 736,544.86	\$ 74,000.34	\$ 3,926,868.19	9 \$ 212,292.02	2 \$ 13,625,519.63	\$ 4,851,399.06	\$ 521,240.64
	b) Fair Value Adj to Cash in Cnty Tres	9111								No.
	c) in Revolving Fund	9130	28,000.00	2,000.00		3,140.00	0			
	d) with Fiscal Agent	9135								
	e) Collections Awaiting/Clearing	9140-45								
2.	Investments	9150								
3.	Accounts Receivable	9200	-	-		933,742.93	3			
4.	Due from Other Funds	9310	100,000.00	-						
5.	Stores Accounts	9320-22	854,363.80			243,434.53	3			
6.	Prepaid Expenditures	9330	-							
7.	Other Current Assets	9340					-			
	Total Assets		\$ 39,930,752.20	\$ 738,544.86	\$ 74,000.34	\$ 5,107,185.6	5 \$ 212,292.0	2 \$ 13,625,519.63	\$ 4,851,399.06	\$ 521,240.64
	Revenue Budget		\$ 160,990,129.00	\$ 1,178,898.00	\$ 1,985,679.00	\$ 11,092,649.00	0 \$ 661,231.0	4,502,806.00	\$ 2,020,000.00	\$ 679,294.00
	Less: Revenue Received to Date		(122,547,436.05)	(828,900.49)	(1,344,354.24)	(9,367,055.1)	3) (661,355.1)	(44,461.65)	(1,760,089.15)	(599,423.40)
	Total Assets		\$ 78,373,445.15	\$ 1,088,542.37	\$ 715,325.10	\$ 6,832,779.5	2 \$ 212,167.9	\$ 18,083,863.98	\$ 5,111,309.91	\$ 601,111.24
LIA	ABILITIES AND FUND BALANCE:									
Lia	abilities:									
1.	Accounts Payable	9509-10	\$ -	\$ -	\$ -	\$ -	\$ -		\$ -	
2.	Holding Accounts - Benefits	9511-18	6,522,575.81	10,662.75	16,863.44	44,331.3	3		1,311.17	
3.	Federal Tax Holding	9542	-							
4.		9550	5,649.38			(129.8	4)			
5.	Other Current Liabilities	9551	11,749.86							
6.	Deferred Payroll	9577	3,315,073.75			-				
7.	Due to Other Funds/Current Loans	9610-40		¥.,	100,000.00				-	₩
8.	Deferred Revenue	9650		-			¥	-	4	
	Total Liabilities		\$ 9,855,048.80	\$ 10,662.75	\$ 116,863.44	\$ 44,201.4	9 \$ -	\$ -	\$ 1,311.17	\$ -
	Eunanaa Budaat		\$ 164,287,732.00	\$ 1,353,429.00	\$ 2,060,505.00	\$ 10,923,798.0	0 \$ 872,192.0	0 \$ 15,246,932.00	\$ 1,437,265.00	\$ 678,094.00
	Expense Budget Less: Expenditures to Date		(134,322,337.36)	(859,834.75)	(1,462,043.58)	(9,895,111.2				(378,094.00)
						-		-		
	Total Liabilities	1	\$ 39,820,443.44	\$ 504,257.00	\$ 715,324.86	\$ 1,072,888.2		-		\$ 300,000.00
	Adjustment for Restatements		\$ -	\$ -	\$ -	\$ -	\$ -	\$ -	\$ -	\$ -
	Projected Ending Balance		\$ 38,553,001.71	\$ 584,285.37	\$ 0.24	\$ 5,759,891.2	8 \$ 808.1	5 \$ 2,925,531.20	\$ 5,008,551.77	\$ 301,111.24
To	tal Liabilities and Fund Balance		\$ 78,373,445.15	\$ 1,088,542.37	\$ 715,325.10	\$ 6,832,779.5	2 \$ 212,167.9	0 \$ 18,083,863.98	\$ 5,111,309.91	\$ 601,111.24
No	onspendable: Revolving Cash, Stores, Pre	pd Exp.	882,364	2,000	-	246,57	5 -	-		
	estricted: C/O - Entitlements/Local Projects		-	-	0	5,513,31		2,925,531	5,008,552	301,111
	ommitted:			582,285	-	-	80		-	- 10 Mari
As	ssigned: C/O - Other/ Tier III/Equip Rplcmr	nt	5,739,571			-				
	G.A.S.B. 16		530,477						-	÷
	Reserve for Economic Uncertainities	3.0%		•		-	-	-	-	-
	Unassigned/Unapprpriated Amount		26,471,958	*	=		-		-	•

		Acct Code		Fund 35 County School Facilities Fund	Sp	Fund 40 pecial Reserve Capital		Fund 41 Special Reserve Building		Fund 56 Debt Service Fund	1	Fund 73 Foundation Trust Scholarship		Fund 75 oundation Trust em. Scholarship		Total All Funds
AS	SETS:					•						58737 A 175 7 A 200 3 A 200 4 1 B 22	1.594	22 BANK 1275 - 225 - 225 - 225 - 225 - 225 - 225 - 225 - 225 - 225 - 225 - 225 - 225 - 225 - 225 - 225 - 225 -		10-100-0-100-0-100-0-100-0-0-0-0-0-0-0-
1.	Cash															
	a) in County Treasury	9110	\$	3,821,871.19	\$	712,552.37	\$	274,505.29	\$	708,869.08	\$	62,957.78	\$	2,328.95	\$	68,479,337.80
	b) Fair Value Adj to Cash in Cnty Tres	9111														-1
	c) in Revolving Fund	9130														33,140.00
	d) with Fiscal Agent	9135														= 2
	e) Collections Awaiting/Clearing	9140-45														H 3
2.	Investments	9150														
3.	Accounts Receivable	9200														933,742.93
4.	Due from Other Funds	9310		9												100,000.00
5.	Stores Accounts	9320-22														1,097,798.33
6.	Prepaid Expenditures	9330														
7.	Other Current Assets	9340				=	_							-		= 0
	Total Assets	2	\$	3,821,871.19	\$	712,552.37	\$	274,505.29	\$	708,869.08	\$	62,957.78	\$	2,328.95	\$	70,644,019.06
	Revenue Budget		\$	15,292,008.00	\$	4,084,959.00	\$	1,500.00	\$	1,263,316.00	\$	400.00	\$	15.00	\$	203,752,884.00
	Less: Revenue Received to Date			(101,036.92)		(2,452.68)		(890.89)		(962,215.68)		(209.77)		(7.56)		(138,219,888.73)
	Total Assets		\$	19,012,842.27	\$	4,795,058.69	\$	275,114.40	\$	1,009,969.40	\$	63,148.01	\$	2,336.39	\$	136,177,014.33
LIA	BILITIES AND FUND BALANCE:								0				-			
Lia	bilities:															
1.	Accounts Payable	9509-10	\$	-											\$	-
2.	Holding Accounts - Benefits	9511-18		53.51											•	6,595,798.01
3.	Federal Tax Holding	9542		3,212,1												-
4.	Use Tax Liability	9550														5,519.54
5.	Other Current Liabilities	9551														11,749.86
6.	Deferred Payroll	9577														3,315,073.75
7.	Due to Other Funds/Current Loans	9610-40		_												100,000.00
8.	Deferred Revenue	9650		-												100,000.00
0.		3030	_	F0.F4	_		_		_		_		_		_	40.000.444.40
	Total Liabilities		\$	53.51	\$	•	\$		\$	· -	\$		\$	•	\$	10,028,141.16
	Expense Budget		\$	18,250,751.00	\$	1,577,843.00	\$	- 0	\$	1,260,816.00	\$	29,098.00	\$	-	\$	217,978,455.00
	Less: Expenditures to Date			(107,417.53)		(51,045.39)				(862,884.38)		(5,000.00)				(150,029,017.74)
	Total Liabilities		5	18,143,386.98	\$	1,526,797.61	\$		\$	397,931.62	\$	24,098.00	\$		\$	77,977,578.42
			\$	10,143,300.30	\$	1,320,737.01	\$		\$	391,931.02	\$		\$	-	<u> </u>	11,511,510.42
	Adjustment for Restatements		2.00	-		-	100	-		-		-			\$	
	Projected Ending Balance		\$	869,455.29	\$	3,268,261.08	\$	275,114.40	\$	612,037.78	\$	39,050.01	\$	2,336.39	\$	58,199,435.91
To	tal Liabilities and Fund Balance		\$	19,012,842.27	\$	4,795,058.69	\$	275,114.40	\$	1,009,969.40	\$	63,148.01	\$	2,336.39	\$	136,177,014.33
No	onspendable: Revolving Cash, Stores, Pre	nd Exp		-		-		-		_		-		_		1,130,938
	estricted: C/O - Entitlements/Local Projects			869,455		3,268,261		275,114		612,038		39,050		2,336		18,814,766
	ommitted:			-		-		,		-		-		-		583,094
-	signed: C/O - Other/ Tier III/Equip Rplcmr	nt		-		-		_		_		_		_		5,739,571
A	G.A.S.B. 16			-		-		-				-		-		530,477
	Reserve for Economic Uncertainities	3.0%								-		:=		-		4,928,632
	Unassigned/Unapprpriated Amount	3.070		le.				*		+				*		26,471,958
	The second seco															n 31

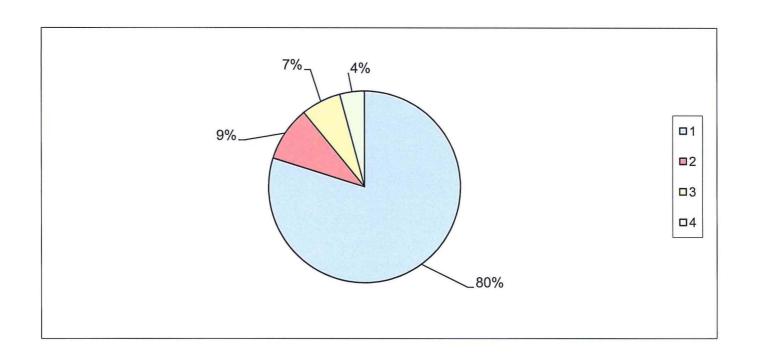
2013-14 Cash Flow Statement actuals through 5/31/2014

Column1	Column2	Column4	Column6	Column8	Column10	Column12	Column14	Column16	Column18	Column20	Column22	Column24	Column26	Column27
5/31/2014	July	August	September	October	November	December	January	February	March	April	May	Jun - Proj	Accruals	Total
Beginning Cash Balance	26,807,503.44	35,765,298.93	36,253,425.44	44,502,820.08	37,528,501.92	36,898,706.20	53,439,114.17	49,747,240.49	47,076,294.86	50,661,872.95	49,850,724.33	38,948,388.40	TO SECURE IN	
RECEIPTS														
Revenue Limit Sources														
Property Taxes			396,438.51	0.39	DED ANALS	10,638,285.24	2,485.50			5,693,268.46	Server Land	1,284,483.27	334,799.63	18,349,761.00
Principal Apportionment	4,411,135.00	4,411,135.00	12,344,566.00	8,094,908.00	7,940,043.00	12,344,565.00	7,940,043.00	8,121,767.00	12,918,575.09	4,545,811.27	4.00	7,265,522.56	20,814,624.91	111,152,699.83
Miscellaneous Funds	200.87	(53,662.38)	(107,324.75)	(71,750.67)	(71,549.80)	(71,549.80)	(71,667.80)	(70,650.80)	(132,954.35)	(66,535.91)	(66,535.91)	(195,485.70)		(979,467.00
Total Revenue Limit	4,411,335.87	4,357,472.62	12,633,679.76	8,023,157.72	7,868,493.20	22,911,300.44	7,870,860.70	8,051,116.20	12,785,620.74	10,172,543.82	(66,531.91)	8,354,520.13	21,149,424.54	128,522,993.83
Federal Income	124,380.70	882.77	2,403,538.72		199,155.42	2,694,034.24	21,645.00	30,500.74	1,761,245.05	553,019.47	2,289,786.66	4,819,737.23	0.00	14,897,926.00
State Income	166,906.86		3,090,502.80	21,517.59	2,607,092.00	310,863.00	1,349,472.43	6,397.00	445,078.00	1,035,289.45	46,049.18	1,142,703.20	628,750.49	10,850,622.00
Other Local Income	263,310.58	205,892.36	394,450.27	532,702.24	456,411.20	471,069.84	492,844.31	480,208.15	449,544.95	347,574.50	270,047.37	2,268,622.23		6,632,678.00
Interfund Transfers In			*					-		*			18,935.00	18,935.00
All Other Financing Sources		By Table St.	West Co.						6,974.04			59,999.96		66,974.00
Other Receipts/Non-Revenue	121,273.38	28,465.91	(42,982.88)	80,869.62	(10,909.10)	(21,801.51)	(37,716.38)	(28,452.80)	6,690.16	(11,868.69)	(32,305.51)		982,363.80	1,033,626.00
Current Year Tran Revenue										STATE OF THE REAL PROPERTY.				
Prior Year Tran Revenue														
C. TOTAL RECEIPTS DISBURSEMENTS	5,087,207.39	4,592,713.66	18,479,188.67	8,658,247.17	11,120,242.72	26,365,466.01	9,697,106.06	8,539,769.29	15,455,152.94	12,096,558.55	2,507,045.79	16,645,582.75	22,779,473.83	162,023,754.83
Certificated Salaries	854,469.19	5,778,994.88	6,221,502.38	6,283,190.88	6,377,294.39	6,124,847.74	6,159,849.18	6,178,844.15	6,219,087.95	6,249,621.06	6,285,024.04	7,205,841.80	0.00	69,938,567.64
Classified Salaries	697,057.12	1,453,138.21	1,531,332.80	1,514,113.38	1,744,187.87	1,963,737.04	1,731,742.85	1,621,874.20	1,688,339.32	1,661,335.67	1,741,760.31	2,032,495.95	0.00	19,381,114.72
Employee Benefits	1,351,525.37	3,059,856.88	3,172,382.34	3,167,243.18	3,311,901.04	3,325,490.03	3,293,976.97	3,276,361.66	3,319,226.16	3,328,283.72	3,372,695.96	1,803,896.90	(0.00)	35,782,840.2
Books & Supplies	66,226.01	637,148.11	388,647.49	875,769.98	429,623.59	323,874.53	347,644.95	314,492.14	398,809.49	1,314,685.69	1,178,621.20	11,930,090.80	0.00	18,205,633.98
Services	1,230,269.18	818,259.17	764,062.07	1,656,833.79	868,200.97	765,647.10	730,830.96	1,064,570.01	1,095,924.29	937,062.87	1,160,266.69	3,080,880.11	(0.00)	14,172,807.2
Capital Outlay		20,229.45	21,603.32	28,879.34	(13,420.02)	1,451.23	59,872.42	21,203.84	(4,725.02)	60,669.45	119,367.75	298,605.89		613,737.65
Other Outgo	102,434.14	2,712.81	109,501.42	140,606.03	193,769.42	131,326.45	143,722.47	21,019.43	120,828.09	124,169.52	225,351.62	(471,935.98)		843,505.42
Interfund Transfers Out				1,260,231.00								4,079,959.00		5,340,190.00
All Other Financing Uses	3,775.00					2323					i i i e s out i	5,560.00		9,335.00
Other Disbursements/Non Exp	5,835,387.57	(2,783,687.10)	(838,541.37)	1,619,789.62	(1,117,310.20)	(2,811,316.08)	1,605,730.94	(974,384.40)	(786,375.94)	(614,938.69)	(948,551.56)	1,422,155.88	8,432,892.92	8,040,851.59
Current Year Tran Expense	MAINE WITE			Venire Veni		TRANSPORT OF THE PARTY.			MENGE N					VINCES OF
Prior Year Tran Expense	2,340,000.00	1,050,000.00												3,390,000.00
D. Total Expenditures PRIOR YEAR TRANSACTIONS	12,481,143.58	10,036,652.41	11,370,490.45	16,546,657.20	11,794,247.06	9,825,058.04	14,073,370.74	11,523,981.03	12,051,114.34	13,060,889.29	13,134,536.01	31,387,550.35	8,432,892.92	175,718,583.4
Accounts Receivable	17,924,663.80	6,597,911.86	1,149,189.98	925,500.12	46,607.44	July 3	684,390.70	322,405.22	186,510.49	153,182.12		542140.5	TO COLD S	27,990,361.7
Accounts Payable	1,572,932.12	665,846.60	8,493.56	11,408.25	2,398.82		(0.30)	9,139.11	4,971.00		724.76			2,275,913.9
E. TOTAL PRIOR YEAR TRANS	16,351,731.68	5,932,065.26	1,140,696.42	914,091.87	44,208.62		684,391.00	313,266.11	181,539.49	153,182.12	(724.76)			25,714,447.8
F. NET INCREASE/DECREASE	8,957,795.49	488,126.51	8,249,394.64	(6,974,318.16)	(629,795.72)	16,540,407.97	(3,691,873.68)	(2,670,945.63)	3,585,578.09	(811,148.62)	(10,902,335.93)	(14,741,967.60)	14,346,580.91	12,019,619.2
G. Ending Cash Balance	35,765,298.93	36,253,425.44	44,502,820.08	37,528,501.92	36,898,706.20	53,439,114.17	49,747,240.49	47,076,294.86	50,661,872.95	49,850,724.33	38,948,388.40	24,206,420.80		

2013-14 Cash Flow Statement actuals through 5/31/2014

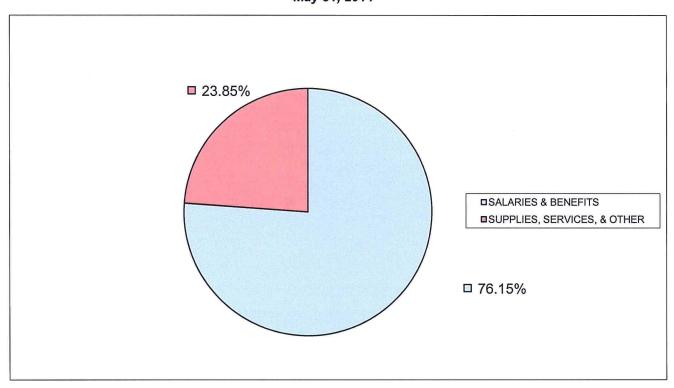


Madera Unified School District 2013-14 Budget, May 31, 2014 Total General Fund Revenues by Funding Source



LCFF/REVEN	(1) UE LIMIT SOURCES	FEDER	(2) RAL REVENUE	OTHER 7%	(3) STATE REVENUE	OTHER I	(4) LOCAL REVENUE
\$ 93,531,359 17,621,341 18,349,761 - (979,467) -	Principal Apportionment EPA - Ed Protection Actt Property & Local Taxes PERS Reduction Charter Schools In-Lieu Taxes State Aid Prior Year	\$ 8,279,196 - 265,503 201,893 536,920 1,184,745 2,309,878	resemble to the process of the second	\$ 2,617,617 657,181 711,148 1,780,312 292,039 38,941	Mandated Cost Reimb Lottery - Instructional Materials After School Ed Grant Prop 39 - CA Clean Enegery Jobs	\$ 140,000 1,024,149 3,795,419 1,673,110 85,909	Interest Interagency Revenue Trsfr Appor fr MCOE Sp Ed Sales/Other Local Other Sources & Trnsfrs
\$ 128,522,994	Total LCFF/Rev Limit	\$ 82,097 14,897,926	Other Federal Revenues Total Federal Revenue	\$ 50,908 10,850,622	Other State Revenues Total State Revenue	\$ 6,718,587 160,990,129	Total Local Revenue Total District Revenue

Madera Unified School District 2013-14 General Fund Expenditures Budget by object code May 31, 2014



(1)

SALARIES & BENEFITS

76.15%

\$ 69,938,567 Certificated Salaries 19,381,114 Classified Salaries 35,782,840 Employee Benefits

\$ 125,102,521

Total

(2)

SUPPLIES, SERVICES, & OTHER

23.85%

\$ 18,205,634 Books & Supplies

14,172,809 Services/Other Operating

613,737 Capital Outlay

843,506 Other Outgoing, Direct/Indirect Costs

5,340,190 Interfund Transfers

9,335 Other Uses

39,185,211 **Total**

\$ 164,287,732 Total District Expenses

HUMAN RESOURCES STAFFING LIST BOARD AGENDA – JULY 22, 2014

CERTIFICATED LEAVES OF ABSENCE

			Effective	
<u>Name</u>	Assignment	<u>Site</u>	Date(s)	Justification
 Whitney McEwen 	Teacher	MSHS	08/07/2014 - 10/04/2014	Personal Leave

CERTIFICATED SEPARATIONS

	SITTED OBT THE	1110110			
				Effective	
Na	<u>ıme</u>	Assignment	<u>Site</u>	Date(s)	Justification
1.	Derek Vander Velde	Teacher	MSHS	06/17/2014	Resignation
2.	Maribel Perez	Teacher	MLK	06/21/2014	Resignation
3.	Heather Burnett	Psychologist	District	06/21/2014	Resignation
4.	Richard Parris	Teacher	MSHS	07/08/2014	Resignation
5.	Karren Rector	Teacher	MLK	06/07/2014	Resignation
6.	Peter Chaney	Teacher	Thomas Jefferson	07/08/2014	Resignation
7.	Christopher Maldonado	Teacher	MSHS	06/07/2014	Resignation
8.	Reid Gromis	Teacher	MLK	07/11/2014	Resignation

CERTIFICATED NEW POSITION

		Effective	
<u>Name</u>	<u>Site</u>	Date(s)	Justification
1. TSA (RtI)	Monroe	2014/2015	New Position

CERTIFICATED EMPLOYMENT

	<u> </u>		Effective	
<u>Name</u>	<u>Assignment</u>	<u>Site</u>	Date(s)	Justification
1. Vicky Sims	Teacher (Academic Coach)	MSHS	2014/2015	New Position
2. Brad Krause	Teacher (Academic Coach)	MSHS	2014/2015	New Position
Erika Moran	Teacher	MSHS	2014/2015	Replacement
4. TBA	Principal	MHS	2014/2015	Replacement
5. TBA	Chief Academic Officer 7-12	District	2014/2015	Replacement
Marcheta Williams	Director of Visual & Performing Arts	District	2014/2015	New Position
7. Nora Guillen	Principal Summer School	Washington	Summer 2014	Replacement
8. Denise Munoz	Principal Summer School	Washington	Summer 2014	Replacement
9. TBA	Vice Principal	MSHS	2014/2015	Replacement
10. TBA	Vice Principal	MSHS	2014/2015	New Position
 Isabel Gil Olvera 	Intervention Specialist	MHS	2014/2015	Replacement

^{12.} Teachers (see attached list)

CLASSIFIED LEAVES OF ABSENCE

			Effective	
<u>Name</u>	<u>Assignment</u>	<u>Site</u>	Date(s)	Justification
None				

CLASSIFIED SEPARATIONS

			Litective	
<u>Name</u>	<u>Assignment</u>	<u>Site</u>	Date(s)	Justification
 Isabel Barreras 	Administrative Assistant	Special Services	07/08/2014	Resignation
2. Blanca Heredia	Library Media Technician	Millview	06/07/2014	Retirement (43 years)
Margaret Ogle	Paraprofessional	Monroe	06/07/2014	Retirement (40 years)
4. Connie Bryson	Accounting Technician V	Child Nutrition	09/01/2014	Retirement (21 years)

Effective

CLASSIFIED NEW POSITION

		Effective		
<u>Name</u>	<u>Site</u>	Date(s)	Hours	Justification
 Office Technician 	Adult Education	2014/2015	8.0	New Position
2. Office Assistant	Washington	2014/2015	3.5	New Position
3. Office Assistant	Washington	2014/2015	3.5	New Position

CLASSIFIED EMPLOYMENT

				Effective		
Nar	<u>ne</u>	<u>Assignment</u>	<u>Site</u>	Date(s)	Hours	Justification
1.	Elizabeth Provencio	Buyer	Purchasing	2014/2015	8.0	New Position
2.	Cynthia Lopez	CN Assistant I	Child Nutrition	2014/2015	3.0	New Position
3.	Ruth Magallanes	Administrative Assistant	Eastin Arcola	2014/2015	8.0	New Position
4.	Denise Anderson	Secretary - Attendance	Dixieland	2014/2015	6.0	New Position
5.	Carlos Velasquez	Relief Bus Driver	Transportation	2014/2015	4.0	Replacement
6.	Laura Edwards	CN Assistant I	Child Nutrition	2014/2015	3.0	New Position
7.	TBA	Admin. Asst. Dept/Program	District	2014/2015	8.0	New Position
8.	TBA	Admin. Asst. Dept/Program	District	2014/2015	8.0	New Position
9.	Monica Ochoa	Admin. Asst. Dept/Program	District	2014/2015	8.0	New Position
10.	Garrett Duke	Bus Driver	Transportation	2014/2015	6.5	Replacement
11.	Kemberly Brown	Relief Bus Driver	Transportation	2014/2015	4.0	Replacement
12.	Dolores Martinez	CN Assistant I	MLK	2014/2015	3.0	New Position
13.	Kathy Rodriguez	CN Cashier	Child Nutrition	2014/2015	8.0	Replacement
14.	Kimberly Pedroza	CN Cashier	Child Nutrition	2014/2015	5.0	Replacement
15.	Suzana Jauregui	CN Assistant II	Child Nutrition	2014/2015	8.0	Replacement
16.	Jose Montes	Relief Bus Driver	Transportation	2014/2015	4.0	Replacement
17.	Isabel Walter	CN Assistant I	Child Nutrition	2014/2015	3.5	Replacement
18.	Lupe Cabrera	Secretary – Attendance	Eastin Arcola	2014/2015	6.0	New Position
19.	TBA	Custodians (16)	M & O	2014/2015	8.0	New & Replacement

COACHES

1. See Attachment

	Madera Unified School District					
	2014	-15 Recruitment				
Last Name	First Name	Subject	Site	Justification		
Church	Cara	Special ED	Adams	Replacement		
Enos	Julia	Special ED	Adams	Replacement		
Hoff	Matthew	Special ED	Desmond	New		
Iniguez	Ruben	Math	Desmond	Replacement		
Martinez	Stefanie	Sped Math	Desmond	Replacement		
Morales	Yldelisa	Math	Desmond	Replacement		
Gomez	Guadalupe	Multiple Subject	Madison	Replacement		
Lozano	Carolyn	Multiple Subject	Madison	Replacement		
Vasquez	Amelia	Multiple Subject	Madison	Replacement		
Angulo	Mariela	Spanish	MHS	Replacement		
Brown	Stacy	Special ED	MHS	Replacement		
San Sebastian	Stephanie	Home Ec	MHS	Replacement		
Stetsko	Michelle	Home Ec	MHS	New		
Espinoza	Lili	Teacher	Millview	New		
Reynaga	Crystal	Multiple Subject	Millview	Replacement		
McCord	Andrea	Social Science	MLK	New		
Thomas	Pamela	ELA SpEd	MLK	New		
Biggert (Martin)	Stephanie	Multiple Subject	Monroe	Replacement		
Lemus	Victor	Multiple Subject	Monroe	Replacement		
Savage	Patrick	Multiple Subject	Monroe	Replacement		
Halstead	Andrew	Special ED	MSHS	Replacement		
Hanson	Patricia	Home Ec	MSHS	Replacement		
Holck	Brad	English	MSHS	Replacement		
Montoya	Richard	Math	MSHS	New		
Waits	Robert	ELA	MSHS	Replacement		
Benetiz	Rosa	Multiple Subject	Sierra Vista	Replacement		
Berst	Steve	Computer	TJ	Replacement		
Martinez	Joline	Math	TJ	Replacement		
Poteete	Jeannete	Multiple Subject	Washington	Replacement		

Last Name	First Name	Site	Sport/Level	Season	Year
TBA		Desmond	Cross Country Boys	Fall	2014/2015
TBA		Desmond	Cross Country Girls	Fall	2014/2015
TBA		Desmond	Football 8th	Fall	2014/2015
Amyx	Dave	Desmond	Football 8th	Fall	2014/2015
TBA		Desmond	Football 8th	Fall	2014/2015
TBA		Desmond	Football 8th	Fall	2014/2015
Martinez	Anthony	Desmond	Football 7th	Fall	2014/2015
TBA		Desmond	Football 7th	Fall	2014/2015
TBA		Desmond	Football 7th	Fall	2014/2015
TBA		Desmond	Football 7th	Fall	2014/2015
Rigby	Charles	Desmond	Golf-Girls 7th/8th	Fall	2014/2015
TBA		Desmond	Tennis-Girls 7th/8th	Fall	2014/2015
Martinez	Steve	Desmond	Tennis-Boys 7th/8th	Fall	2014/2015
TBA		Desmond	Volleyball-Girls 8th	Fall	2014/2015
TBA		Desmond	Volleyball-Girls 7th	Fall	2014/2015
TBA		Desmond	Cheer 7th/8th	Fall	2014/2015
Quintero	Crystal	Desmond	Cheer 7th/8th	Fall	2014/2015
TBA		Desmond	Basketball-Girls 7th	Winter	2014/2015
Rigby	Charles	Desmond	Basketball-Boys 8th	Winter	2014/2015
Villar	Javier	Desmond	Basketball-Boys 7th	Winter	2014/2015
TBA		Desmond	Basketball-Girls 8th	Winter	2014/2015
Britton	Tammi	Desmond	Gymnastics 7th/8th	Winter	2014/2015
Burns	Nick	Desmond	Soccer-Boys 7th/8th	Winter	2014/2015
TBA		Desmond	Soccer-Girls 7th/8th	Winter	2014/2015
TBA		Desmond	Wrestling 7th/8th	Winter	2014/2015
TBA		Desmond	Wrestling7th/8th	Winter	2014/2015
TBA		Desmond	Baseball 8th	Spring	2014/2015
TBA		Desmond	Baseball 7th	Spring	2014/2015
TBA		Desmond	Softball 8th	Spring	2014/2015
TBA		Desmond	Softball 7th	Spring	2014/2015
TBA		Desmond	Track Boys	Spring	2014/2015
Bowden	Isaiah	Desmond	Track Girls	Spring	2014/2015
Fierro	Sky	Desmond	Track Girls	Spring	2014/2015
Villar	Javier	Desmond	Track Boys	Spring	2014/2015
Rigby	Charles	Desmond	Golf-Boys 7th/8th	Spring	2014/2015
Gomez	Adrian	Desmond	Volleyball-Boys 7th	Spring	2014/2015
TBA		Desmond	Volleyball-Boys 7th	Spring	2014/2015
TBA		Desmond	Volleyball-Boys 8th	Spring	2014/2015
Fierros	Alex	MLK	Cross Country 8th	Fall	2014/2015
Quintana Montoya	Eloy Daniel	MLK	Cross Country 7th	Fall	2014/2015
TBA		MLK	Football 8th	Fall	2014/2015
TBA		MLK	Football 8th	Fall	2014/2015

Last Name	First Name	Site	Sport/Level	Season	Year
TBA		MLK	Football 8th	Fall	2014/2015
TBA		MLK	Football 8th	Fall	2014/2015
TBA		MLK	Football 7th	Fall	2014/2015
TBA		MLK	Football 7th	Fall	2014/2015
Martinez	Analberto	MLK	Football 7th	Fall	2014/2015
Martinez- CamaCho	Jesus	MLK	Football 7th	Fall	2014/2015
Mortier	Jacob	MLK	Golf-Girls 7th/8th	Fall	2014/2015
TBA		MLK	Tennis-Girls 7th/8th	Fall	2014/2015
TBA		MLK	Tennis-Boys 7th/8th	Fall	2014/2015
TBA		MLK	Volleyball-Girls 8th	Fall	2014/2015
Ayala	Heliodoro	MLK	Volleyball-Girls 7th	Fall	2014/2015
Mass	Charena	MLK	Cheer 7th/8th	Fall	2014/2015
Hefner	Kirsten	MLK	Gymnastics 7th/8th	Winter	2014/2015
TBA		MLK	Basketball-Boys 8th	Winter	2014/2015
Curran	Robert	MLK	Basketball-Boys 7th	Winter	2014/2015
Lewis-String	Chamelle	MLK	Basketball-Girls 7th	Winter	2014/2015
Cook	Amanda	MLK	Basketball-Girls 8th	Winter	2014/2015
TBA		MLK	Soccer-Boys 7th/8th	Winter	2014/2015
Reyes	Victor	MLK	Soccer-Boys 7th/8th	Winter	2014/2015
Huizar-Hernandez	Jair	MLK	Soccer-Girls 7th/8th	Winter	2014/2015
TBA		MLK	Wrestling 7th/8th	Winter	2014/2015
Avila	Michael	MLK	Wrestling 7th/8th	Winter	2014/2015
TBA		MLK	Wrestling 7th/8th	Winter	2014/2015
TBA		MLK	Baseball 8th	Spring	2014/2015
Valle	Anthony	MLK	Baseball 7th	Spring	2014/2015
TBA	j	MLK	Baseball 7th	Spring	2014/2015
TBA		MLK	Softball 8th	Spring	2014/2015
TBA		MLK	Softball 7th	Spring	2014/2015
TBA		MLK	Track Girls	Spring	2014/2015
Cook	Amanda	MLK	Track Girls	Spring	2014/2015
Fierros	Alex	MLK	Track Girls	Spring	2014/2015
Lorenzo	Jordan	MLK	Track Boys	Spring	2014/2015
Mortier	Jacob	MLK	Golf-Boys 7th/8th	Spring	2014/2015
Martinez- CamaCho	Jesus	MLK	Volleyball-Boys 7th	Spring	2014/2015
Lewis-String	Chamelle	MLK	Volleyball-Boys 7th	Spring	2014/2015
Garcia	Jose	MLK	Volleyball-Boys 8th	Spring	2014/2015
Velarde	Ernest	MHS	Cross Country Varsity	Fall	2014/2015
Stanford	Maricela	MHS	Cross Country Varsity	Fall	2014/2015
TBA	TVIAITCCIA	MHS	Cross Country Varsity	Fall	2014/2015
Cunnings	Bonner	MHS	Football Varsity	Fall Fall	2014/2015
TBA	DOME	MHS	Football Varsity	Fall	2014/2015
	Ducc		•		
Stanford TBA	Russ	MHS MHS	Football Varsity Football Varsity	Fall Fall	2014/2015 2014/2015

Last Name	First Name	Site	Sport/Level	Season	Year
TBA		MHS	Football Varsity	Fall	2014/2015
TBA		MHS	Football Varsity	Fall	2014/2015
		MHS	Football Varsity	Fall	2014/2015
TBA		MHS	Football Varsity	Fall	2014/2015
Cordero	Dion	MHS	Football Varsity	Fall	2014/2015
TBA	2.1011	MHS	Football Varsity	Fall	2014/2015
Contreras	Steve	MHS	Football J.V.	Fall	2014/2015
Desmond	Ryan	MHS	Football J.V.	Fall	2014/2015
Contreras	Chris	MHS	Football J.V.	Fall	2014/2015
Ocegueda	Gerardo	MHS	Football J.V.	Fall	2014/2015
Gallegos	Richard	MHS	Football J.V.	Fall	2014/2015
Smith	Joe	MHS	Football Frosh	Fall	2014/2015
Soto	Steve	MHS	Football Frosh	Fall	2014/2015
Gutierrez	Louie	MHS	Football Frosh	Fall	2014/2015
Powell	Douglas	MHS	Football Frosh	Fall	2014/2015
Armiento-Van	Douglas	THIS	1 ootouri 1 rosii	1 411	2011/2013
loon	Melissa	MHS	Football Frosh	Fall	2014/2015
Encinas	Chris	MHS	Football Frosh	Fall	2014/2015
TBA		MHS	Gymnastics Varsity	Fall	2014/2015
TBA		MHS	Gymnastics Varsity	Fall	2014/2015
TBA		MHS	Waterpolo-Boys Varsity	Fall	2014/2015
Ruggeberg	Austin	MHS	Waterpolo-Boys J.V.	Fall	2014/2015
Baymiller	Eric	MHS	Waterpolo-Girls Varsity	Fall	2014/2015
TBA		MHS	Waterpolo-Girls J.V.	Fall	2014/2015
McKinney	Scott	MHS	Golf-Girls Varsity	Fall	2014/2015
TBA		MHS	Golf-Girls Varsity	Fall	2014/2015
TBA		MHS	Tennis-Boys Varsity	Fall	2014/2015
TBA		MHS	Tennis-Boys J.V.	Fall	2014/2015
Royston	Robyn	MHS	Volleyball-Girls Varsity	Fall	2014/2015
Salinas	Erica	MHS	Volleyball-Girls Varsity	Fall	2014/2015
Ash	Micheal	MHS	Volleyball-Girls J.V.	Fall	2014/2015
Zarate	Julia	MHS	Volleyball-Girls J.V.	Fall	2014/2015
Sanchez	Nicole	MHS	Volleyball-Girls Frosh	Fall	2014/2015
Giersch	Bernadette	MHS	Cheer Varsity	Fall	2014/2015
Spraggins	Colleen	MHS	Cheer J.V.	Fall	2014/2015
Beakes	Courtney	MHS	Cheer Frosh	Fall	2014/2015
Diaz	Sami	MHS	Dance Varsity	Fall	2014/2015
Gonzales	Danielle	MHS	Dance J.V.	Fall	2014/2015
Rice	Kelsi	MHS	Dance Frosh	Fall	2014/2015
Hawkins	Mike	MHS	Basketball-Boys Varsity	Winter	2014/2015
TBA		MHS	Basketball-Boys Varsity	Winter	2014/2015
Villalobos	Jose	MHS	Basketball-Boys J.V.	Winter	2014/2015
Cantu	Armando	MHS	Basketball-Boys Frosh	Winter	2014/2015
DeLaCerda	Greg	MHS	Basketball-Boys Frosh	Winter	2014/2015

Last Name	First Name	Site	Sport/Level	Season	Year
TBA		MHS	Basketball-Boys Frosh	Winter	2014/2015
TBA		MHS	Basketball-Boys Frosh	Winter	2014/2015
Smith	Jason	MHS	Basketball-Girls	Winter	2014/2015
TBA		MHS	Basketball-Girls Varsity	Winter	2014/2015
TBA		MHS	Basketball-Girls Varsity	Winter	2014/2015
Murphy	Eddie	MHS	Basketball-Girls Varsity	Winter	2014/2015
Vukovich	Jennifer	MHS	Basketball-Girls J.V.	Winter	2014/2015
TBA		MHS	Basketball-Girls J.V.	Winter	2014/2015
TBA		MHS	Basketball-Girls Frosh	Winter	2014/2015
Harshaw	Craig	MHS	Basketball-Girls Frosh	Winter	2014/2015
Baca	Chris	MHS	Soccer-Boys Varsity	Winter	2014/2015
Landeros	Nic	MHS	Soccer-Boys Varsity	Winter	2014/2015
Ultreras	Artemio	MHS	Soccer-Boys J.V.	Winter	2014/2015
Saldanas	Ricardo	MHS	Soccer-Boys Frosh	Winter	2014/2015
TBD		MHS	Soccer-Girls Varsity	Winter	2014/2015
TBD		MHS	Soccer-Girls Varsity	Winter	2014/2015
TBD		MHS	Soccer-Girls J.V.	Winter	2014/2015
TBD		MHS	Soccer-Girls Frosh	Winter	2014/2015
Romine	Joe	MHS	Wrestling Varsity	Winter	2014/2015
TBD		MHS	Wrestling Varsity	Winter	2014/2015
TBD		MHS	Wrestling J.V.	Winter	2014/2015
TBD		MHS	Wrestling J.V.	Winter	2014/2015
Gomez	Lupe	MHS	Wrestling Frosh	Winter	2014/2015
Gutierrez	Luis	MHS	Wrestling Frosh	Winter	2014/2015
TBA		MHS	Wrestling Frosh	Winter	2014/2015
TBA		MHS	Cheer Varsity	Winter	2014/2015
TBA		MHS	Cheer J.V.	Winter	2014/2015
TBA		MHS	Cheer Frosh	Winter	2014/2015
TBA		MHS	Dance Varsity	Winter	2014/2015
TBA		MHS	Dance J.V.	Winter	2014/2015
TBA		MHS	Dance Frosh	Winter	2014/2015
TBA		MHS	Baseball Varsity	Spring	2014/2015
Rothford	Chad	MHS	Baseball Varsity	Spring	2014/2015
Rodriguez	Chris	MHS	Baseball	Spring	2014/2015
TBD		MHS	Baseball	Spring	2014/2015
TBD		MHS	Baseball Varsity	Spring	2014/2015
TBD		MHS	Baseball J.V.	Spring	2014/2015
TBD		MHS	Baseball J.V.	Spring	2014/2015
Pasma	Curtis	MHS	Baseball Frosh	Spring	2014/2015
Harland	Kyle	MHS	Baseball Frosh	Spring	2014/2015
TBD		MHS	Diving Varsity	Spring	2014/2015
TBD		MHS	Golf-Boys Varsity	Spring	2014/2015
TBA		MHS	Golf-Boys Varsity	Spring	2014/2015

Last Name	First Name	Site	Sport/Level	Season	Year
TBD	riistivame	MHS	Diving Varsity	Spring	2014/2015
TBD		MHS	Golf-Boys Varsity	Spring	2014/2015
TBA		MHS	Golf-Boys Varsity	Spring	2014/2015
TBD		MHS	Softball Varsity	Spring	2014/2015
Revilla	Alan	MHS	Softball Varsity	Spring	2014/2015
TBD		MHS	Softball Varsity	Spring	2014/2015
Sally	Beth	MHS	Softball	Spring	2014/2015
TBD		MHS	Softball	Spring	2014/2015
Artmiento	Melissa	MHS	Softball J.V.	Spring	2014/2015
Garcia	Marissa	MHS	Softball J.V.	Spring	2014/2015
TBA		MHS	Softball Frosh	Spring	2014/2015
Perez	Brianna	MHS	Softball Frosh	Spring	2014/2015
Sanchez	Jerika	MHS	Softball	Spring	2014/2015
Medina	Jocelyn	MHS	Softball	Spring	2014/2015
TBA		MHS	Swimming Varsity	Spring	2014/2015
Baymiller	Eric	MHS	Swimming Varsity	Spring	2014/2015
Ruggeberg	Austin	MHS	Swimming J.V.	Spring	2014/2015
TBA		MHS	Swimming J.V.	Spring	2014/2015
ТВА		MHS	Tennis-Girls Varsity	Spring	2014/2015
Perez	James	MHS	Tennis-Girls J.V.	Spring	2014/2015
Stanford	Russ	MHS	Track Varsity	Spring	2014/2015
TBA		MHS	Track Varsity	Spring	2014/2015
Stanford	Maricela	MHS	Track Varsity	Spring	2014/2015
Ford	Aliza	MHS	Track Varsity	Spring	2014/2015
Whitlock	Evan	MHS	Track Varsity	Spring	2014/2015
Velarde	Ernest	MHS	Track Varsity	Spring	2014/2015
Alverez	German Jr.	MHS	Track Varsity	Spring	2014/2015
Jefferson	Rhonda	MHS	Volleyball-Boys Varsity	Spring	2014/2015
Ash	Michael	MHS	Volleyball-Boys Varsity	Spring	2014/2015
St. Lucia	Brandon	MHS	Volleyball-Boys J.V.	Spring	2014/2015
Pineda	Jesus	MHS	Volleyball-Boys J.V.	Spring	2014/2015
Barker	Jonathon	MHS	Volleyball-Boys	Spring	2014/2015
TBA	Jonathon	MHS	Volleyball-Boys Frosh	Spring	2014/2015
TBA		MSHS	Cross Country Varsity	Fall	2014/2015
Quintana		MSHS	Closs Country Varsity	ran	2014/2013
(Montoya)	Eloy	MSHS	Cross Country Varsity	Fall	2014/2015
Valmonte	Kelly	MSHS	Cross Country Varsity	Fall	2014/2015
Cook	Dane	MSHS	Football Varsity	Fall	2014/2015
Henderson	Brandon	MSHS	Football Varsity	Fall	2014/2015
Hardcastle	Geoff	MSHS	Football Varsity	Fall	2014/2015
Eller	Dave	MSHS	Football Varsity	Fall	2014/2015
Murphy	Jordan	MSHS	Football Varsity	Fall	2014/2015
Rodriguez	Chris	MSHS	Football Varsity	Fall	2014/2015
	CIIIIS	MISTIS	1 Ootour varsity	ı anı	2017/2013

4/2015 4/2015 4/2015 4/2015 4/2015 4/2015 4/2015 4/2015 4/2015 4/2015 4/2015 4/2015 4/2015 4/2015 4/2015
4/2015 4/2015 4/2015 4/2015 4/2015 4/2015 4/2015 4/2015 4/2015 4/2015 4/2015
4/2015 4/2015 4/2015 4/2015 4/2015 4/2015 4/2015 4/2015 4/2015 4/2015 4/2015
4/2015 4/2015 4/2015 4/2015 4/2015 4/2015 4/2015 4/2015 4/2015 4/2015
4/2015 4/2015 4/2015 4/2015 4/2015 4/2015 4/2015 4/2015 4/2015
4/2015 4/2015 4/2015 4/2015 4/2015 4/2015 4/2015 4/2015
4/2015 4/2015 4/2015 4/2015 4/2015 4/2015 4/2015
4/2015 4/2015 4/2015 4/2015 4/2015 4/2015
4/2015 4/2015 4/2015 4/2015 4/2015
4/2015 4/2015 4/2015 4/2015
4/2015 4/2015 4/2015
4/2015 4/2015
4/2015
4/2015
4/2013
4/2015
4/2015
4/2015
4/2015
4/2015
4/2015
4/2015
4/2015
4/2015
4/2015
4/2015
4/2015
4/2015
4/2015
4/2015
4/2015
4/2015
4/2015
4/2015
4/2015
4/2015
4/2015
4/2015
4/2015
4/2015
4/2015
4/2015
4/2015
4/2015
4 4 4 4 4 4 4 4 4 4 4 4 4 4 4 4 4 4 4

Last Name	First Name	Site	Sport/Level	Season	Year
TBA		MSHS	Basketball-Girls Frosh	Winter	2014/2015
TBA		MSHS	Soccer-Boys Varsity	Winter	2014/2015
Delgadillo	Fernando	MSHS	Soccer-Boys Varsity	Winter	2014/2015
Garcia	Enrique	MSHS	Soccer-Boys J.V.	Winter	2014/2015
TBA	Zmrque	MSHS	Soccer-Boys Frosh	Winter	2014/2015
TBA		MSHS	Soccer-Girls Varsity	Winter	2014/2015
TBA		MSHS	Soccer-Girls Varsity	Winter	2014/2015
Vander Velde	Derek	MSHS	Soccer-Girls J.V.	Winter	2014/2015
Delgadillo	Ramon	MSHS	Soccer-Girls Frosh	Winter	2014/2015
Gaeth-Pearce	Jason	MSHS	Wrestling Varsity	Winter	2014/2015
TBA	o disori	MSHS	Wrestling Varsity	Winter	2014/2015
Lopez	Alvaro	MSHS	Wrestling J.V.	Winter	2014/2015
Arballo	Robert	MSHS	Wrestling J.V.	Winter	2014/2015
TBA	Robert	MSHS	Wrestling Frosh	Winter	2014/2015
Perez	Joshua	MSHS	Wrestling Frosh	Winter	2014/2015
Garibay	Laura	MSHS	Cheer Varsity	Winter	2014/2015
Avila	Raquel	MSHS	Cheer J.V.	Winter	2014/2015
Retton	Tamera	MSHS	Cheer Frosh	Winter	2014/2015
Gastelum	Thalea	MSHS	Dance Varsity	Winter	2014/2015
Rivera	Cynthia	MSHS	Dance J.V.	Winter	2014/2015
TBA	Cynama	MSHS	Dance Frosh	Winter	2014/2015
TBA		MSHS	Baseball Varsity	Spring	2014/2015
Lohuis	Mark	MSHS	Baseball Varsity	Spring	2014/2015
Brown	Dan	MSHS	Baseball Varsity	Spring	2014/2015
Riddle	Brian	MSHS	Baseball J.V.	Spring	2014/2015
Hernandez	Michael	MSHS	Baseball J.V.	Spring	2014/2015
Galindo	Devan	MSHS	Baseball Frosh	Spring	2014/2015
TBA		MSHS	Baseball Frosh	Spring	2014/2015
TBA	Coleen	MSHS	Diving	Spring	2014/2015
TBA		MSHS	Golf-Boys Varsity	Spring	2014/2015
TBA		MSHS	Golf-Boys Varsity	Spring	2014/2015
TBA		MSHS	Softball Varsity	Spring	2014/2015
TBA	Richard	MSHS	Softball Varsity	Spring	2014/2015
Gibson					
(Delgado)	Christina	MSHS	Softball Varsity	Spring	2014/2015
Serros	Giovanna	MSHS	Softball J.V.	Spring	2014/2015
McEwen	Whitney	MSHS	Softball J.V.	Spring	2014/2015
Gallegos	Gabrielle	MSHS	Softball Frosh	Spring	2014/2015
TBA		MSHS	Softball Frosh	Spring	2014/2015
Petzinger	Richard	MSHS	Swimming Varsity	Spring	2014/2015
Wood	Megan	MSHS	Swimming J.V.	Spring	2014/2015
Noblett	Clint	MSHS	Swimming J.V.	Spring	2014/2015

Last Name	First Name		Site	Sport/Level	Season	Year
TBA			MSHS	Tennis-Boys Varsity	Spring	2014/2015
TBA			MSHS	Tennis-Boys J.V.	Spring	2014/2015
TBA			MSHS	Track Varsity	Spring	2014/2015
Quintana- Montoya	Eloy		MSHS	Track Varsity	Spring	2014/2015
TBA			MSHS	Track Varsity	Spring	2014/2015
TBA			MSHS	Track Varsity	Spring	2014/2015
TBA			MSHS	Track Varsity	Spring	2014/2015
TBA			MSHS	Track Varsity	Spring	2014/2015
TBA			MSHS	Track Varsity	Spring	2014/2015
TBA			MSHS	Volleyball-Boys Varsity	Spring	2014/2015
Perez	Nathan		MSHS	Volleyball-Boys Varsity	Spring	2014/2015
St. Lucia	Brandon		MSHS	Volleyball-Boys J.V.	Spring	2014/2015
TBA			MSHS	Volleyball-Boys J.V.	Spring	2014/2015
Stairs	Wayman		MSHS	Volleyball-Boys Frosh	Spring	2014/2015
Moreno	Cynthia	(V)	MSHS	Soccer - Boys	Winter	2014/2015
Durbin	Randy	(V)	MSHS	Water Polo - Boys J.V.	Fall	2014/2015
Delgadillo	Esther	(V)	MSHS	Soccer - Girls J.V.	Winter	2014/2015
Maya	Luis	(V)	MSHS	Soccer-Girls Frosh	Winter	2014/2015
Rosel	Paul	(V)	MSHS	Softball J.V.	Spring	2014/2015
Garcia	Angel	(V)	MSHS	Softball J.V.	Spring	2014/2015
Garcia	Angel	(V)	MSHS	Softball J.V.	Spring	2014/2015
Raymond	Jerry	(V)	MSHS	Basketball-Boys J.V.	Winter	2014/2015
Murillo	Pedro	(V)	MSHS	Wrestling J.V.	Winter	2014/2015
Mendoza	Pedro	(V)	MSHS	Wrestling Varsity	Winter	2014/2015
Valladares	Juan	(V)	MSHS	Wrestling J.V.	Winter	2014/2015

⁽v) Volunteer

Summer Recreation 2014-2015

Last Name	First Name	Site	Sport	Year
Cummings	Trevon	MSHS	Lifeguard	2014/2015



AGENDA ITEM MADERA UNIFIED SCHOOL DISTRICT

Date: July 22, 2014

Subject: Request Approval of Job Description for Vice Principal

Responsible Staff: Edward Gonzalez, Superintendent

Kent Albertson, Chief Human Resources Officer

Agenda Placement: Consent

Background/ rationale:

This item provides for a revision to the current Vice Principal job description for K-6, K-8 and Secondary levels. This will combine the duties and responsibilities of the Vice Principals into one job description.

Financial impact: None

Superintendent's recommendation:

The Superintendent recommends the Board approve the job description for Vice Principal.

Supporting documents attached:

Job Description: Vice Principal

MADERA UNIFIED SCHOOL DISTRICT CERTIFICATED JOB DESCRIPTION

VICE PRINCIPAL

Overall Responsibilities

Organize, coordinate and administer assigned programs and activities related to student discipline, attendance and instruction. Assist the principal with administrative duties involving student conduct, curriculum development and school plant operations; supervise and evaluate the performance of assigned personnel. Support the principal in the overall administration of the school site as ascribed by federal and state laws, district policies and regulations.

Specific Responsibilities:

- 1. Coordinate all services within the assigned academic team(s)/school including: curriculum, scheduling, counseling and guidance, testing, records, discipline and staff evaluation.
- 2. Develop and administer disciplinary procedures in accordance with District policies; confer with students, parents, teachers and community agencies; respond to and resolve parent, student and staff complaints; suspend or recommend expulsion of students as appropriate; attend expulsion hearings as needed.
- 3. Compile, analyze and interpret test data to evaluate the effectiveness of instructional programs and testing processes; direct and participate in the collection, compilation and recording of required data.
- 4. Coordinate Parent/Student conferences, Student Study Teams for at-risk students.
- 5. Supervise the curriculum and instructional programs as assigned.
- 6. Maintain and monitor budgets for assigned curriculum areas.
- 7. Design and administer in-service programs for the professional development of the instructional personnel to include needs of at risk and English Learner students.
- 8. Establish, coordinate and maintain communication with community and parent groups; attend a variety of meetings and events to represent the school; develop correspondence, publicity and other public relations media to promote school activities, special events and achievements.
- 9. Supervise and evaluate the performance of designated certificated and classified personnel; assign duties to faculty and staff as appropriate to meet school objectives.
- 10. Direct the preparation and maintenance of a variety of District, State and federally mandated records and reports regarding student attendance, test scores, cumulative records and academic achievement.
- 11. Supervise and organize student activities and athletic events; schedule extra-curricular programs and monitor budgets; attend a variety of school events including athletic events, dances, meetings and others.
- 12. Participate in School Site Council, English Learner Advisory Committee meetings as assigned. Participate in IEP meetings as necessary.
- 13. Substitute for the principal in their absence.
- 14. Other related duties as assigned.

MADERA UNIFIED SCHOOL DISTRICT

Page 2 of 3

Vice Principal - Job Description con't

Qualifications:

Specific Knowledge of:

- 1. Counseling, guidance, academic and career education programs
- 2. Required courses meeting state curriculum guidelines
- 3. Facilitate meetings
- 4. Contribute to the successful fulfillment of the District Mission
- 5. Conduct responsibilities of the position based on information and instructions provided in English
- 6. Learn and appropriately apply district policies, procedures and other regulations related to the position
- 7. Maintain appropriate confidentiality about the status of students, staff, and school activities
- 8. Resolve conflict in a manner that promotes goodwill toward the staff, the school, and the District
- 9. Work cooperatively with others
- 10. Operate computer and data entry terminals
- 11. Learn and apply current technology to assigned tasks

Ability to:

- 1. Communicate clearly to diverse audiences; providing routine transfer of information, assisting others in need, resolving conflicts under stress, representing the District to the media, and other settings as required
- 2. Organize, coordinate and administer assigned programs and activities related to students discipline, attendance, curriculum and instruction at high school or middle school
- 3. Work harmoniously with people
- 4. Complete work with many interruptions
- 5. Analyze situations accurately and adopt an effective course of action
- 6. Work effectively with wide variety of organizations and with people of all socioeconomic and cultural backgrounds
- 7. Compose clear, complete, and concise correspondence and reports independently
- 8. Prepare and deliver oral presentations

Education and Experience:

Any combination equivalent to: Bachelor's degree and three years of classroom teaching experience or experience in pupil personnel services. Masters degree and teaching experience preferred.

License:

Valid California Administrative Services Credential or currently enrolled in an Administrative Program

Valid California Driver's License

MADERA UNIFIED SCHOOL DISTRICT Vice Principal - Job Description con't Page 3 of 3

EMPLOYMENT INFORMATION

Supervisors Title: Principal

Unit Membership: Certificated Management

Salary Schedule: VP Elementary Range 21

VP Middle School Range 22
VP Alternative Ed Range 22
VP Adult Ed/Furman Range 23
VP High School Range 24

PHYSICAL DEMANDS IN THE WORK ENVIRONMENT

These physical characteristics are representative of those that must be met by an employee to successfully perform the essential functions of this job safely.

- 1. Mobility sufficient to move about, stand and/or sit for extended periods, and access all locations in the work environment.
- 2. Manual skill to appropriately control and manipulate objects, tools, materials, and equipment used on the job, including a telephone and a computer.
- 3. Flexibility and strength to reach with hands and arms, bend and stoop.
- 4. Ability to hear and understand speech at normal room levels, and to hear and understand speech on the telephone.
- 5. Ability to speak in audible tones so that others may understand clearly in normal conversations and on the telephone.
- 6. Ability to see, read, and distinguishes colors, with or without vision aids: computer screen, equipment used in the work environment, instructional materials, training materials, directions, rules, policies, calendars, agendas, manuals, and other printed matter.
- 7. Physical strength and agility to push, pull, squat, twist, turn and lift and carry bulky objects of up to 25 lbs. with or without assistance.
- 8. Mental acuity to perform the essential functions of this position in a safe, accurate, neat, and timely fashion and to make and evaluate the results of judgments and decisions.
- 9. Ability to drive all district vehicles.
- 10. High tolerance for continuing stressful situations.

Reasonable accommodations may be made to enable individuals with disabilities to perform the essential functions in the work environment. This environment may be expected to include: moderate noise level that is occasionally very noisy, frequent interruptions, and frequent movement from inside to outside with exposure to elements, exposure to toxic substances, stairs, children, and duty hours before sunrise or after sunset.

Revised 6/24/2014

6/24/2014



AGENDA ITEM MADERA UNIFIED SCHOOL DISTRICT

Date: July 22, 2014

Subject: Request Approval of the revised job description for:

Software Developer

Responsible Staff: Edward Gonzalez, Superintendent

Kent Albertson, Chief Human Resources Officer

Agenda Placement: Consent

Background/ rationale:

This job description was approved at the June 26, 2014 Board Meeting and was placed on the Classified Supervisor Salary Schedule. This revision reflects a change to the Classified Salary Schedule and no change in salary.

Financial impact: None

Superintendent's recommendation:

The Superintendent recommends the board approve the revised job description for Software Developer.

Supporting documents attached:

Software Developer Job Description.

MADERA UNIFIED SCHOOL DISTRICT PERSONNEL COMMISSION APPROVED MOTION NO. 54-2013/14 DATED: 6/19/14 DOCUMENT NO. 24-2013/14

Madera Unified School District Classified Job Description

Software Developer

Purpose Statement

Under general supervision, perform a variety of specialized duties in the development, implementation and maintenance of district developed or manufacturer developed system software packages to provide timely delivery of IT related services to District customers. Additionally engage in research, design, development and implementation of new system applications and features as appropriate.

This job reports to Director of Performance Management.

Essential Functions

- Analyze the feasibility of software development and integration projects; analyze request for application additions and revisions; confer with users to determine application requirements and desired functionality; resolve problems and provide support and assistance..
- Communicate with Madera Unified School District personnel and outside agencies to exchange information, coordinate activities and resolve issues or concerns.
- Design test plans; develop test data; execute test scenarios; analyze new and revised applications for
 effectiveness and compliance with established goals, standards, and procedures; run test data in actual
 computer operations; diagnose, document, and resolve programming defects and erroneous data.
- Facilitate the collection, management, manipulation, reporting, and distribution of computerized data
 used for analysis; design, upgrade and configure software applications to assure smooth running of
 assigned computer systems; develop and modify existing applications and procedures to improve and
 resolve problems with computerized reporting and record maintenance.
- Perform a variety of specialized duties in the development, maintenance, and analysis of complex business applications and databases to resolve software defects, meet district needs, enhance system and job performance and provide for system enhancements; develop and maintain source code for new and existing systems and applications.
- Provide technical support to users and other support staff; assure support team and user understanding
 of new and modified system applications; receive, troubleshoot, and provide feedback to user requests
 and inquiries regarding system performance, defects, and usability; assist users with maintaining
 automated records and generating computerized reports as directed.
- Reengineer existing business applications; develop software in a multi-tiered, multi-platform, client-server environment. Develop and maintain legacy software.
- Develop web and database applications.
- Develop and use reporting software tools; write and execute database queries; develop and maintain data and performance dashboards.

Research, design, develop and implement new system applications and features as appropriate; modify
existing software to enchance database operations and functions; integrate new software and revise
existing appplications and features as necessary to assure compatibility with existing computer
systems.

Other Functions

• Performs other related duties as assigned for the purpose of ensuring the efficient and effective functioning of the work unit.

Job Requirements:

Knowledge and Abilities

KNOWLEDGE of: Principles, practices and techniques of computer programming and system design; software programming systems, applications and languages, policies and procedures utilized by Madera Unified School District; modern development languages and tools such as Visual Studio, NET, C#, ASP, SQL, Java, EJB, Python, C++ and/or other comparable technologies; policies and objectives of assigned tasks, stories, and applications; principles, practices and techniques in the development, maintenance and analysis of computer systems, databases and applications; multi-platform, client-server applications; webbased application development; Microsoft Office Suite, (Word, Excel, Power Point & Access) techniques for testing and debugging software applications; database structures, web-based applications and system capabilities of the district office's computer systems; record-keeping and report preparation techniques; applicable sections of the State Education Code, Local, State and Federal laws, codes, regulations and requirements as related to assigned activities and/or instructional area; correct English usage, grammar, spelling, punctuation and vocabulary in all forms of communication; district operations, policies and objectives; interpersonal skills such as tact, patience, flexibility, and courtesy; operation of a variety of office equipment, including but not limited to a computer and assigned software applications; theoretical and technical aspects of field of specialty; create iinnovative solutions; apply knowledge of fundamental computer programming concepts; write and maintain documentation for systems and applications.

ABILITY to; Perform a variety of specialized duties in programming, development, maintenance and analysis of computer applications, databases, and systems in support of assigned systems, programs and functions; prepare organize, document, and control source code revisions to new and existing applications and features using standard source control systems such as Team Foundation; research, design, develop and implement new system applications as appropriate; design applications to meet district needs, enhance job performance and provide for system enhancements; develop and maintain source code for new and existing software applications; understand legacy code sufficiently to reengineer new applications; modify existing programs to enhance database operations and functions; design programming solutions for application defects; facilitate the computerized collection, management, manipulation, and distribution of data used for analysis; design programming solutions, troubleshoot, and resolve application defects; meet schedules and time lines; establish and maintain cooperative and effective working relationships with others; maintain and prepare reports; interpret, apply, and explain rules, regulations, policies and procedures; maintain consistent, punctual and regular attendance; serve as a liaison between the assigned department, administrators, district personnel, outside organizations and/ or the public concerning assigned program.

Working Environment

The usual and customary methods of performing the job's functions require the following physical demands: some lifting, carrying, pushing, and/or pulling; and significant fine finger dexterity. Generally the job requires 70% sitting, 10% walking, and 20% standing. This job is performed in a generally clean and healthy environment.

Minimum Qualifications

<u>Experience</u>: Five years of increasingly responsible experience in software development and system implementation, preferably in an educational environment. Experience using SQL relational databases; experience with Microsoft SQL Server preferred; experience with multiple programming languages and tools such as Visual Studio, NET, C#, ASP, SQL, Java, EJB, Python, C++ and/or other comparable technologies.

<u>Education:</u> Bachelors degree from an accredited college or university in Computer Science, or related field.

Required Testing

Pre-employment Proficiency Test

Certificates

Valid CDL

Continuing Educ./Training Clearances

None Specified Criminal Justice Fingerprint/Background

Clearance TB Clearance

FLSA Status Approval Date

Non Exempt

Salary Range

Classified Employee Salary Schedule – Range 65



AGENDA ITEM MADERA UNIFIED SCHOOL DISTRICT

Date: July 22, 2014

Subject: Request Approval of the revised Classified Salary Schedule

Responsible Staff: Edward Gonzalez, Superintendent

Kent Albertson, Chief Human Resources Officer

Agenda Placement: Consent

Background/ rationale:

This item provides for a revision to the Classified Salary Schedule, Range 65 - Software Developer. This salary range has been added to the existing Classified Salary Schedule.

Financial impact: None

Superintendent's recommendation:

The Superintendent recommends the Board approve the revised Classified Salary Schedule.

Supporting documents attached:

Classified Salary Schedule 2014/15.

Madera Unified School District 2014/2015 Classified Salary Schedule (Based on 2012/2013 with 2% Increase)

STEP 2 STEP 3 STEP 4 STEP 5 ST	3 STEP 4 STEP 5	4 STEP 5	20	S	STEP 6	STEP 7	POSITION
43,212.00 45,168.00 47,268.00 49,512.00 5 3,601.00 3,764.00 3,939.00 4,126.00	45,168.00 47,268.00 49,512.00 5 3,764.00 3,939.00 4,126.00	00 49,512.00 5 00 4,126.00	2	ro .	4,317.00	54,168.00	Budget/Accounting Analyst Mechanic - Lead;
158.16 165.56 173.06 181.10 189.70 19.77 20.70 21.63 22.64 23.71	173.06 181.10 21.63 22.64	04 94	23.71		198.48	207.54	
43,872.00 45,984.00 48,132.00 50,448.00	48,132.00 50,448.00	00 50,448.00		2	52,836.00	55,224.00	Database Administrator;
4,011.00 4,204.00	4,011.00 4,204.00	4,204.00		- 21	4,403.00	4,602.00	Network Specialist;
21.01 22.02 23.05	23.05		24.16		25.30	26.45	
52,152.00 54,504.00 56,952.00 59,520.00 62,208.00 6	59,520.00 62,208.00	00 62,208.00		ဖ	64,992.00	67,920.00	Facilities Planning Analyst;
4,542.00 4,746.00 4,960.00 5,184.00	4,960.00 5,184.00	5,184.00			5,416.00	2,660.00	Network Administrator
208.83 218.21 228.05 2	218.21 228.05 2	N	238.34		249.01	260.23	Community Support Specialist (CSS)
24.98 26.10 27.28 28.51 29.79	27.28 28.51	21	29.79		31.13	32.53	
66,600.00 69,264.00 72,034.00 74,916.00 78,299.00 8	74,916.00 78,299.00	00 78,299.00		ω	81,803.00	85,000.00	Software Developer
5,772.00 6,003.00 6,243.00 6,	6,243.00		6,525.00		6,817.00	7,083.00	
265.38 275.99 287.03 3	275.99 287.03 3	(7)	300.00		313.42	325.67	
31.90 33.17 34.50 35.88 37.50	34.50 35.88		37.50		39.18	40.71	
Noon Aide							
Effective 7/1/14 \$9.00							
(This category not included in bargaining unit. On Schedule for information only)	ő	ő	nedule for inform	F	nation only)		
Completion of:							
10 Years 022 of the employees annual salary for completion of 10 years in MUSD			completion of 10	10	years in I	IUSD	
15 Years .032 of the employees annual salary for completion of 15 years in MUSD			completion of 15	15	years in N	IUSD	
20 Years 042 of the employees annual salary for completion of 20 years in MUSD	mployees annual salary for completion of 20	ual salary for completion of 20	completion of 20	20	years in I	IUSD	
25 Years 052 of the employees annual salary for completion of 25 years in MUSD	mployees annual salary for completion of 25	ual salary for completion of 25	completion of 25	25	years in I	IUSD	
30 Years . 062 of the employees annual salary for completion of 30 years in MUSD	mployees annual salary for completion of 30	ual salary for completion of 30	completion of 30	30	years in N	1USD	

MUSD Board Approval: Motion #: Date:

Document #: Effective: July 1, 2014



AGENDA ITEM MADERA UNIFIED SCHOOL DISTRICT

Date: July 22, 2014

Subject: Request Approval of the Consultant Services Agreement between

Madera Unified School District and Carles Beckett

Responsible Staff: Edward Gonzalez, Superintendent

Kent Albertson, Chief Human Resources Officer

Agenda Placement: Consent

Background/ rationale:

This item provides for Carles Beckett to continue his services to assist with administrative coaching.

Financial impact: \$65.00 per hour

Superintendent's recommendation:

The Superintendent recommends the Board approve the Consultant Service Agreement Between Madera Unified School District and Carles Beckett

Supporting documents attached:

Consultant Service Agreement for Carles Beckett



MADERA UNIFIED SCHOOL DISTRICT

CONSULTANT SERVICES AGREEMENT

This agreement is made and entered into this 22nd day of July 2014, by and between Madera Unified School District ("District") and Carles Beckett ("Consultant").

- 1. Consultant agrees to provide the following specified services: Administrative coaching.
- 2. <u>Term.</u> The Consultant's services described in Paragraph 1 shall commence on <u>July 23, 2014</u> and shall end on <u>June 30, 2015</u> unless earlier terminated pursuant to Paragraph 8.
- 3. Payment. District agrees to pay Consultant as follows: \$65.00 per hour
- 4. <u>Payroll Forms.</u> Consultant agrees to complete the District's consultant payroll form. Consultant agrees that failure to properly complete this form in a timely manner may result in nonpayment to consultant.
- 5. <u>Independent Contractor Status.</u> Consultant and any and all agents and employees of Consultant are agreed to be independent contractors in their performance under this Agreement and are not officers, employees, or agents of the District. Consultant shall retain the right to perform services for others during the term of this Agreement.
- 6. <u>Indemnity.</u> Consultant shall indemnify, defend, and save and hold harmless the District, its Board of Trustees, officers, agents, and employees from any and all claims, damages, losses, causes of actions, and demands, including reasonable attorney's fees and costs, incurred in connection with the processing or defense of any matter, claim, lawsuit or contest arising out of Consultant's performance of or failure to perform the work required by this Agreement.
- 7. <u>Insurance.</u> Consultant agrees to purchase and maintain throughout the term of this Agreement a comprehensive general liability insurance policy to protect Consultant from damages because of bodily injury, including death, and from claims for damages to property which may arise out of or result from Consultant's responsibilities under this Agreement, whether such acts or omissions be by Consultant or anyone directly or indirectly employed by Consultant. This insurance shall name the District as additional insured and shall be written for not less than One Million Dollars (\$1,000,000) per occurrence and One Million Dollars (\$1,000,000) for property damage. A certificate of insurance shall be filed with the District and shall provide that no changes shall be made to such insurance without thirty (30) days prior written notice to the District.
- 8. <u>Termination of Agreement.</u> District may terminate this Agreement for any reason upon written notice to Consultant. In the event of early termination, Consultant shall be paid for satisfactory work performed to the date of termination. The District may then proceed with the work in any manner the district deems proper.
- 9. <u>No Entitlement.</u> Consultant agrees that it has no entitlement to any future contracts or work from District or to any employment or fringe benefits from the District.
- 10. <u>Taxes.</u> Payment to Consultant pursuant to this Agreement will be reported to federal and state taxing authorities as required on the IRS Form 1099. District will not withhold any money from compensation payable to Consultant. In particular, District will not withhold FICA (social security); state or federal unemployment insurance contributions; and/or state or federal income tax or disability insurance. Consultant is independently responsible for the payment of all applicable taxes.
- 11. Governing Law and Venue. This Agreement shall be governed by and construed only in accordance with the laws of the State of California. If any action is initiated involving the application or interpretation of this Agreement, venue shall only lie in the appropriate state court in Madera County or federal court in Fresno County, California.
- 12. <u>Binding Effect.</u> This Agreement shall inure to the benefit of and shall be binding upon the Consultant, the District and their respective successors and assignees.

- 13. <u>Severability.</u> If any provision of this Agreement shall be held invalid or unenforceable by a Court of competent jurisdiction, such holdings shall not invalidate or render unenforceable any other provision of this Agreement.
- 14. <u>Amendment.</u> The terms of this Agreement shall not be amended in any manner whatsoever except by written agreements signed by the parties.
- 15. <u>Entire Agreement.</u> This Agreement constitutes the entire agreement between the parties. There are no oral understandings, side agreements, representation or warranties, expressed or implied, not specified in this Agreement.
- 16. <u>Licenses.</u> Consultant represents that Consultant and all agents and employees of Consultant are licensed by the state of California to perform all the services required by this Agreement. Consultant will maintain all licenses in full force and effect during the term of this Agreement.
- 17. <u>Compliance with Law.</u> Consultant agrees to perform the services contemplated by this Agreement in a professional and a competent manner and in compliance with all local, state and federal laws, and regulations governing the service to be rendered pursuant to this Agreement.
- 18. <u>Board Approval.</u> The parties agree that the effectiveness of the Agreement is contingent upon approval by the District's Board of Trustees.
- 19. <u>Equipment and Materials.</u> Consultant shall provide all equipment, materials, and supplies necessary for the performance of this Agreement. This provision may be negotiable as to the needs of specific children.
- 20. <u>Non-discrimination</u>. Consultant shall not engage in unlawful discrimination in the employment of persons because of race, color national origin, age, ancestry, religion, sex, marital status, medical condition, physical handicap, or other bias prohibited by state or federal law.
- 21. <u>Copyright.</u> Any product, whether in writing or maintained in any other form produced under this Agreement shall be the property of District. District shall have the right to secure a patent, trademark or copyright and the product or information may not be used in any manner without District's written permission.
- 22. In accordance with Education Code Section 39656, this contract is not valid or an enforceable obligation against the District until approved or ratified by motion of the Governing Board duly passed and adopted.

Madera Unified School District	Consultant:
by: Kent Albertson Chief Human Resources Officer	(print name or agency)
(signature)	(signature)
Date:	Date:
	Federal ID # or SSN

Madera Unified School District Board of Trustees Meeting Student Overnight or Out of State Field Trip Request July 22, 2014

Date	School	Name	Field Trip - # of Students	Location	Cost	Funding	Vehicle Type
7/28/14			Cross Country Altitude		\$1228 Transportation	MSHS Boosters	Vans
to			Training Camp	Mammoth			
8/2/14	MSHS	Quintana	35 student - 5 adult	Lakes, CA	\$2625 Lodging	MSHS Boosters	
11/8/14			MHS Band to Band		\$4500 Transportation	MHS	Charton
to			Competition	Riverside,		Transportation	Charter
11/9/14	MHS	Cappelluti	100 students - 15 adults	CA	\$3500 Lodging	MHS Boosters	Bus

Madera Unified School District Board of Trustees Meeting Employee Conference Request July 22, 2014

Date	Site	Name	Trip Purpose -# Employees	Location	Cost	Vehicle Type
08/04/14	District	Steven	BSides LV & Password	Las Vegas,	\$2550- MUSD	Personal Car
to		Alexander	Conference	NV		
08/07/14		/ Michael	3 –Employees			
		Valdez/				
		Kee Vang				
11/15/14	District	Steven	2014 RTM CIO Congress	Dallas, TX	\$529-MUSD	Airplane/Rental
to		Alexander	Į			
11/18/14			1- Employee			
11/16/14	District	Ed	2014 RTM Educational Congress	Dallas, TX	\$529-MUSD	Airplane/Rental
to		Gonzalez				
11/18/14			1-Employee			



AGENDA ITEM MADERA UNIFIED SCHOOL DISTRICT

Date: July 22, 2014

Subject: Second Reading and Request Approval of New Course Proposal

for Grade 8: Family Health and Wellness

Responsible Staff: Victor Villar, Associate Superintendent of Educational Services

Janet Grossnicklaus, Director of Curriculum, Instruction, & Assessment

Agenda Placement: Old Business

Background/ rationale:

This is the second reading of the new course proposal for Family Health and Wellness. Prior to the 2013-2014 school year, each middle school offered a 9-week Family Life course for all 8th grade students that covered sexual health, HIV/AIDS prevention, and substance abuse. Due to staff reductions this year, 8th grade students were only offered the state mandated 2-week unit of study on HIV/AIDS prevention.

With additional staffing available through LCFF funding, there is a desire to offer a new course that reflects the same content as offered in the previous Family Life course as well as information that guides students through the basics of healthy living that includes nutrition, personal health, emotional health, and family/relationships.

The course has been reviewed and approved by the Secondary Curriculum Council and is moving forward for Board consideration. Upon board approval, the course will be included in the middle school course offerings for the 2014-2015 school year.

Financial impact: Projected Course Implementation Costs and Funding Sources:

- Family Health and Wellness Total \$12,000.00
 - Instructional Materials \$4,000.00/school
 Funding Source: District Instructional Materials Fund

Superintendent's recommendation:

The Superintendent recommends approval of the new course proposal for Grade 8: Family Health and Wellness.

Supporting documents attached:

• Family Health and Wellness Description

MUSD Course Description

A. COVER PAGE

1.0 100			
Course Title Family Health and Wellness	9. Subject Area		
2. Transcript Title / Abbreviation	☐ History/Social Science		
2. Transcript True/Additional	English		
3. Transcript Course Code / Number	☐ Mathematics		
4. School All MUSD Middle Schools	Laboratory Science		
5. District	Language other than English		
Madera Unified School District	☐Visual & Performing Arts		
	XElective		
6. City Madera	10. Grade Level(s) Grade 8		
7. School / District Web Site	11. Seeking "Honors" Distinction?		
www.madera.k12.ca.us	Yes X No		
8. School Course List Contact	12. Unit Value		
Name: Nicole Torres	0.5 (half year or semester		
Title/Position: Teacher	equivalent)		
·	1.0 (one year equivalent)		
Phone:	2.0 (two year equivalent)		
E-mail: nicoletorres@maderausd.org	X Other: <u>.25 (9 weeks = 1 quarter)</u>		
13. Date of School Board Approval			
14. Is this an Internet-based course? Yes X No If "Yes", who is the provider? UCCP PASS/Cyber High Other			
15. Was this course previously approved by UC? ? Yes X	No If so, year removed from list?		
Under what course title?			
16. Is this course modeled after an UC-approved course from another school? Yes X No If so, which school(s)?			
17. Pre-Requisites None			
18. Co-Requisites None			
19. Brief Course Description			
The course will meet the state mandated HIV/AIDs prevention requirement for middle schools and well as guide the students through the basics of healthy living that includes nutrition, personal health, emotional health, family/relationships, drug use & abuse, and sexual health (sex education).			

B. Course Content

20. Context for Course

- a. How does it fit into, replace, or augment existing curriculum? In addition to the content that was previously offered in the Family Life course, the course will provide students with information that guides students through the basics of healthy living that includes nutrition, personal health, emotional health, and family/relationships.
- b. How does it fit into the dept. or program in which it will be included?
 It will be included in the Physical Education Dept. in which the students will have three qtrs. PE and one qtr. Family Health and Wellness.

21. Course Goal

The course goal is to provide the students with a strong foundation of information to create healthy active lifestyles that will help them in learning and in the rest of their lives.

22. Course Objective

The objective of the course is for students to acquire the knowledge/tools they need to guide them through healthy decision making for the present and the future.

23. Course Outline

Week 1

Unit 1- Health Basics

Ch.1 L1 (What is Health and Wellness)

The students will define health, identify the three sides of the health triangle and explain how health habits affect wellness.

Ch.1 L3 (Taking Responsibility for your Health)

The students will explain the role of lifestyle factors in a person's health, identify ways to reduce risk, tells how abstinence benefits the three sides of the health triangle, and explain how to evaluate a source of health information.

Ch.2 L1 (Making Decisions and Setting Goals)

The students will describe how decisions affect personal health and the health of others, explain how to develop decision-making skills to make healthful choices, identify the benefits of goal setting, and explain how to practice the goal setting process to work toward an accomplishment.

Ch. 2 L2 (Building your Character)

The students will identify the traits of good character, explain the role of tolerance in social health, describe qualities found in a good citizen, and explain how to practice the six main traits of good character.

Unit 2- Nutrition

Ch 10. L1 (The Importance of Nutrition)

The students explain what nutrients do to the body, identify factors that influence which foods students choose, and describe how emotions can have an effect on which foods students choose.

Ch. 10 L2 (Nutrients for Wellness)

The students identify the six major classes of nutrients and explain specific ways the body uses the nutrients.

Ch10. L3 (Following Nutrition Guidelines)

The students will explain how to use the MyPyramid food guidance system, identify the names of the five main food groups in MyPyramid, and describe recommendations from the *Dietary Guidelines for Americans*.

Ch11 L2 (Eating Disorders)

The students explain the symptoms of various eating disorders, the health risks associated with eating disorders, and the kinds of help available for a person with an eating disorder.

Week 3

Unit 3-Personal Health

Ch. 18 L1/2 (Preventing the Spread of Disease, The Bodies Defense against Infection)

The students will list some causes of communicable diseases, explains how germs are spread, and describes how to protect yourself against pathogens. The students identify the main line of defense against pathogens, describes how the immune system functions, and explains how antibodies protect the body.

Ch.19 L1 (Causes of Non-communicable Disease)

The students will identify various types of non-communicable diseases and how lifestyle choices affect disease.

Ch.19 L2 (Cancer)

The students will identify common types of cancers and some causes of cancer, explain how cancer can be treated, and describe how to reduce the risk of developing cancer.

Ch.19 L3 (Heart and Circulatory Problems)

The students will identify and describe different types of heart disease, describe how to treat heart disease, and explain ways to reduce the risk of heart disease.

Ch19 L4 (Diabetes and Arthritis)

The students will describe different types of diabetes, explains how to manage diabetes, and explains how to manage arthritis.

Unit 4- Emotional Health

Ch.3 L1/2 (Your Mental and Emotional Health and Understanding your Emotions)

The students will explain traits of good mental and emotional health, explain skills that build self-esteem, and provide practice in good communication skills to improve students' mental and emotional health. The students identify common human emotions, explain how to express emotions in positive and healthy ways, recognize healthy ways to meet emotional needs, and provide practice in healthful behaviors to manage anger.

Ch.3 L3 (Managing Stress)

The students identify the causes of stress, describe how the body responds to stress, and explain how to develop skills to manage stress.

Ch.3 L4 (Coping with Loss)

The students identify stage in the grief reaction, describe strategies for coping with personal loss, and explain how to provide emotional support for someone who is grieving.

Ch.4 L1 (Mental and Emotional Disorders)

The students will identify types of anxiety disorders, describe two mood disorders, and identify signs of major depression.

Ch, 4 L2/3 (Suicide Prevention and Help for Mental and Emotional Disorders)

The students will identify warning signs of suicide, and demonstrate ways that effective communication skills can be used to help someone with mental and emotional problems. The students explain how to determine if someone needs professional help, describe kinds of therapies used to treaty mental and emotional disorders, and identify kinds of professionals who help people with mental health problems.

Week 5

Unit 5- Family/Relationships

Ch.5 L2 (Practicing Communication Skills)

The students will describe types of nonverbal communication, explain how to be an effective speaker, identify ways to be an effective listener, and explain how to communicate effectively with the use of "I" messages.

Ch.7 L2/3 (Preventing Conflicts & Resolving Conflicts)

The students will give factors that escalate conflicts, recommendations for preventing conflicts from building, and identify stress-managing techniques. The students describe strategies for resolving conflicts, the mediation process, and traits of a good mediator.

Ch. 8 L3 (Bullying and Harassment)

The students describe ways of dealing with bullies and identify different forms of harassment.

Ch.8 L4/5 (Abuse and Preventing and Coping with Abuse)

The students explain forms of abuse and describe the effects of abuse on its victims. The students describe the cycle of abuse, develop a plan to stop the cycle of abuse, and identify where to get help if you are abused.

Unit 6- Drug Use and Abuse

Alcohol

Ch.12 L1/2 (Why Alcohol is Harmful & Short-Term Effects of Alcohol Use)

He students explain how alcohol causes harm, reasons teens should not drink, and alternatives to drinking. The students identify myths about alcohol, short-term effects of alcohol use, and factors that determine how alcohol affects different people.

Ch.12 L3/4 (Long-Term Effects of Alcohol Use & Alcoholism and Alcohol Abuse)

The students state long-term effects of alcohol use on the body and on the fetus of a mother that drinks, and describe effects of driving while intoxicated. The students identify symptoms of alcoholism, stages of alcoholism, and effects of alcoholism on families and society.

Ch 13 1/2 (Facts about Tobacco & Health Risk of Tobacco Use)

The students will identify the various forms of tobacco, identify some of the harmful substances in tobacco, and describe forms in which it is used. The students will explain the short and long term damage to the body caused by tobacco use.

Ch. 13 3/4 (Tobacco Addiction & Tobacco's Cost to Society)

The students will explain tolerance to nicotine, different types of drug dependence, and describe withdrawal from a drug. The students will identify ways tobacco use harms nonsmokers and describe the cost tobacco use has on society.

Ch 14 L 1 /2 (Drug Misuse and Abuse & Marijuana and Other Illegal Drugs)

The students explain the difference drug misuse and drug abuse, and identify ways drug abuse negatively affects all sides of the health triangle. The students describe the effects and risks of marijuana use, club drugs and anabolic steroids.

Ch. 14 L3 /4 (Narcotics, Stimulants, and Depressants & Hallucinogens and Inhalants)

The students explain the relationship between narcotic abuse and drug tolerance, and identify specific stimulants and depressants. The students identify the health risks of hallucinogens and inhalants.

Ch. 14 L5/ 6 (Getting Help & Staying Drug Free)

The students identify ways to access reliable information on drug use, and describe different treatment options for drug abuse. The students explain the health benefits of staying drug free and demonstrate alternative behaviors to drug use.

Week 7

Sex Education - Positive Prevention +

PP+ - Intro

The students will describe physical and psychosocial changes that occur during puberty, identify teen sex-related issues and concerns, and distinguish between male, female, masculinity, femininity, HIV/AIDS, and other STD's.

PP+ - Lesson 1 (Exploring Friendships and Other Relationships)

The students will differentiate between "liking" and "loving" something or someone, identify and describe opportunities for building friendships.

Sex Education - Positive Prevention +

PP+- Lesson 2 (Preventing Unplanned Pregnancies)

The students will identify ways to avoid an unplanned pregnancy, describe a range of contraception methods including their effectiveness against pregnancy and STD's, identify community family planning and contraction services, and identify and demonstrate refusal skills.

PP+ - Lesson 3 (Making Informed Decisions)

The students will demonstrate how to make an important decision if facing an unplanned pregnancy and identify key components of the California Safe Surrender Law, including how to safely surrender a newborn child.

Teen Health

Ch 17 L1

The students will identify the difference between an organ and a system, explain how a single cell develops into a baby, describe the stages of birth, and explain how to access information about the physical and emotional changes a pregnant female experience.

Ch. 17 L2

The students will explain how characteristics are passed from parent to child, identify factors that could cause birth defects, and explain the importance of prenatal; care.

PP-Getting Started/Lesson 1

The students will describe the impact of AIDS, identify myths and stereotypes regarding AIDS as well as expressing compassion for persons with disabilities or illnesses including those with AIDS.

Week 9

Sex Education

Lesson 2

The students will describe the magnitude of the AIDS epidemic, acknowledge that AIDS/HIV impact a broad variety of people, describe routes and identify behaviors that lead to HIV transmission.

Lesson 3

The students will identify STD's as well as describe symptoms and ways to transmit common STD's. The students will also identify ways to reduce transmission, get tested and consequences of not being treated for a STD.

Lesson 4

The students will identify abstinence from sexual involvement and drug use as an effective way to reduce HIV/AIDS. They will describe situations that put people at risk, what the universal precautions are and identify the failure/success rates of latex condoms.

Lesson 5

The students will identify media's part in promoting high-risk behaviors and recognize that not all students engage in those behaviors. They will also acquire and practice refusal skills.

Lesson 6

The students will describe how HIV infection can spread through a population and identify resources for testing and counseling. The students will sign a personal contract for staying healthy.

24. Texts & Supplemental Instructional Materials

Textbook & Supplemental Materials:

Title: Teen Health Course 3, Glencoe McGraw-Hill, 2009

Cleary, Bronson, & Hubbard

Title: Positive Prevention Plus, Level A: For Middle School Setting (1st Edition), 2014 A collaborative project of American Red Cross of Orange County, California

Department of Education, & California Department of Public Heath

Kim Robert Clark, DrPH & Christine Janet Ridley, RN MEd.

25. Key Assignments

The key assignments will be Quickwrites, Foldables, vocabulary sheets, and project based assessments.

26. Instructional Methods and/or strategies

Multimodality lessons Cooperative learning strategies Assessments

27. Assessment Methods and/or Tools

Multimodality project based assessments.

a. Grade Scale

90%-100% A 80%-89% B 70%-79% C 60%-69% D 0-59% F

28. Financial Implications-Estimated Budget Required/Start Up Costs

Funding Source: Instructional Materials Funds

Cost of Textbooks, Supplemental Materials, Supplies and Equipment necessary to initiate the course as presented.

Textbooks & Teacher Resources:

Estimated \$4,000.00 per school

Total: \$12,000.00



AGENDA ITEM MADERA UNIFIED SCHOOL DISTRICT

Date: July 22, 2014

Subject: Second Reading and Request Approval of New Course Proposals for

Grade 9-12: Culinary Arts I, Culinary Arts II, and Advanced Culinary Arts

Responsible Staff: Victor Villar, Associate Superintendent of Educational Services

Janet Grossnicklaus, Director of Curriculum, Instruction, & Assessment

Agenda Placement: Old Business

Background/ rationale:

This is the second reading of the new course proposal for grades 9-12: Culinary Arts I, Culinary Arts II, and Advanced Culinary Arts. The courses were reviewed and approved by the Secondary Curriculum Council and are moving forward for Board consideration.

Upon recommendation from the career school advisory committee, the proposed three elective courses are designed to enhance the Human Services Career School course offerings in the Food Service and Hospitality Pathway. The three career technical education (CTE) courses have been developed to meet MUSD graduation requirements and provide students with college and career readiness skills for the food service and hospitality industry.

A brief description of each course is outlined as follows:

- Culinary Arts I: This course will replace the Foods II course as the introductory course in the Culinary Arts pathway. The goal of the course is to provide students with basic skills and knowledge in the culinary arts, which include basic cookery, knife skills, simple sauces, nutrition, safety, and sanitation.
- Culinary Arts II: This course will replace Beginning Restaurant Management as the
 concentrator course in the Culinary Arts pathway. The goal of the course is to provide
 students with intermediary skills and knowledge in the culinary arts, which include
 cookery, food storage and handling, meat cutting and identification, seafood identification
 and fabrication, baking, and introductory garde manger.
- Advanced Culinary Arts: This course will replace ROP Advanced Restaurant Management
 as the capstone course in the Culinary Arts pathway. The goal of the course is to provide
 students with advanced skills and knowledge in the culinary arts, which include cookery,
 food storage and handling, kitchen management, stocks and sauces, plate presentation,
 meat and seafood identification/fabrication, baking, safety, and sanitation. Upon
 mastery of the course competencies, students will be eligible to take the Food Handler
 certification exam.

Upon board approval, these courses will be included in the high school course offerings. The number of sections allocated for each course will be dependent upon the number of students who register for the respective courses.

Financial impact: Projected Course Implementation Costs and Funding Sources:

- Culinary Arts I \$8,500.00
 - Instructional Materials \$3,000.00
 Funding Source: District Instructional Material Funds & Site Department Funds
 - Equipment \$5,500.00
 Funding Source: Site Department Funds & Site Perkins Funds
- Culinary Arts II Total \$11,000.00
 - o Instructional Materials \$6,100.00 Funding Source: District Instructional Material Funds & Site Department Funds
 - Equipment \$4,900.00
 Funding Source: Site Department Funds & Site Perkins Funds
- Advanced Culinary Arts Total \$5,750.00
 - Instructional Materials and Food Handler exams \$2,700.00
 Funding Source: District Instructional Material Funds & Site Perkins Funds
 - Equipment \$3,050.00
 Funding Source: Site Department Funds & Site Perkins Funds

Superintendent's recommendation:

The Superintendent recommends approval of new course proposals for grades 9-12: Culinary Arts I, Culinary Arts II, and Advanced Culinary Arts

Supporting documents attached:

- Culinary Arts I Course Description
- Culinary Arts II Course Description
- Advanced Culinary Arts Course Description

A. COVER PAGE

Date of Submission (Please include Month, Day, & Year):

1. Course Title Culinary Arts I	9. Subject Area		
2. Transcript Title / Abbreviation	History/Social Science		
	English		
3. Transcript Course Code / Number			
4. School	Mathematics		
Madera High Schools	Laboratory Science		
5. District Madera Unified School District	☐ Visual & Performing Arts		
	X Elective		
6. City Madera	10. Grade Level(s) for which this course is designed 9 X 10 11 12		
7. School / District Web Site	11. Seeking "Honors" Distinction		
www.madera.k12.ca.us	Yes X No		
8. School Course List Contact	12. Unit Value		
Name: Kristi Castillo Title/Position: Vice Principal	0.5 (half year or semester equivalent)		
Phone: 675-4444 Ext.: 1117	U.5 (nan year of semester equivalent)		
	X 1.0 (one year equivalent)		
E-mail: kristicastillo@maderausd.org			
	2.0 (two year equivalent)		
	Other:		
13. Is this an Internet-based course?	X No		
If "Yes", who is the provider?	PASS/Cyber High Other		
14. Was this course previously approved by UC?? Yes X No If so, year removed from list?			
Under what course title?			
15. Is this course modeled after an UC-approved course from another school? Yes X No If so, which school(s)?			
16. Pre-Requisites			
Introduction to Human Services and Business or Contemporary Living Skills			
17. Co-Requisites			
None			
18. Brief Course Description: An introduction to the application and development of fundamental cooking theories and techniques, cooking methods which include, but are not limited to, blanching, poaching, grilling, frying, boiling, and baking. Topics of study include tasting, kitchen equipment, knife skills, classical vegetable cuts, stock production, thickening agents, soup preparation, simple sauces, timing and multi-tasking, station organization, palate development, culinary French terms, food costing, the basics of sanitation and safety and nutrition (food labeling, nutritional principles). The course will also introduce the student to fundamental concepts and techniques of basic protein, starch and vegetable cookery.			

Rev.10.29.13 jsg

1

B. COURSE CONTENT

19. Context for Course

How does it fit into, replace, or augment existing curriculum? This course is the first of a three-course pathway for career technical education and would be the introductory or level I course. It replaces the current Foods II course.

• How does if fit into the department or program in which it will be included? This fits into the Home Economics department and CTE program.

20. Course Goals and/or Major Student Outcomes

The goal of the course is to provide students with a basic skills and knowledge base regarding culinary arts, including but not limited to, basic cookery, knife skills, simple sauces, nutrition and safety and sanitation.

21. Course Objectives

To have all students achieve mastery in the following concepts and skills: safety and sanitation of kitchen and kitchen equipment, basic cooking methods, knife skills, stock and simple sauce production, soup preparation, culinary French terms, timing and multi-tasking, station organization and baking.

22. Course Outline

Unit 1: Safety and Sanitation

Unit 2: Kitchen Equipment

Unit 3: Station Organization

Unit 4: Cooking Methods/Culinary Terms

Unit 5: Timing and Multi Tasking

Unit 6: Fruits, Vegetables and Legumes

Unit 7: Seasonings and Flavorings

Unit 8: Stocks and Soup Production

Unit 9: Mother Sauces/Production

Unit 10: Introductory Baking Skills

23. Texts & Supplemental Instructional Materials

Introduction to Culinary Arts by Culinary Institute of America

24. Key Assignments

The instructor, prior to the start of the academic year, will identify key assignments.

25. Instructional Methods and/or Strategies

A variety of instructional strategies and techniques will be utilized in this course. They include: direct instruction, collaborative learning and student presentations.

26. Assessment Methods and/or Tools

Students will be assessed with lab practicums based on each unit of study, as well as unit exams and quizzes.

• Include Grading Scale

MUSD Academic grading scale will be utilized.

27. Financial Implications – Estimated Budget Required/Start-up Costs (Be Specific)

• Funding Source

Site, District and Perkins funds.

• Cost of Textbooks, Supplemental Materials, Supplies & Equipment necessary to initiate the course as presented.

Textbooks:

Introduction to Culinary Arts-Pearson $$59.97 \times 40 = 2398.80 Teacher's Resource Binder-Pearson $$103.97 \times 1 = 103.97

Equipment:

Cooking Set $$209.50 \times 12 = 2514.00 Prep Bowl Set $$49.95 \times 12 = 599.40 Knife Set $$109.95 \times 12 = 1319.40 Apron $$7.25 \times 36 = 261.00

Estimated Cost (includes tax & shipping): \$8,500.00

A. COVER PAGE

Date of Submission (Please include Month, Day	y, & Year):			
1. Course Title Culinary Arts II	9. Subject Area			
2. Transcript Title / Abbreviation	History/Social Science			
	☐ English			
3. Transcript Course Code / Number	☐ Mathematics			
4. School Madera High Schools	Laboratory Science			
5. District Madera Unified School District	☐ Visual & Performing Arts X Elective			
6. City Madera	10. Grade Level(s) for which this course is designed			
5. City 1.120012	☐ 9 ☐ 10 X 11 ☐ 12			
7. School / District Web Site	11. Seeking "Honors" Distinction			
www.madera.k12.ca.us	Yes X No			
8. School Course List Contact Name: Kristi Castillo	12. Unit Value			
Title/Position: Vice Principal	0.5 (half year or semester equivalent)			
Phone: 675-4444 Ext.: 1117	X 1.0 (one year equivalent)			
E-mail: kristicastillo@maderausd.org	2.0 (two year equivalent)			
	Other:			
	No SS/Cyber High Other			
14. Was this course previously approved by UC?? Yes X No If so, year removed from list?				
Under what course title?				
15. Is this course modeled after an UC-approved course from another school? Yes X No If so, which school(s)?				
16. Pre-Requisites Introduction to Human Services and Business, Contemporary Living Skills, Culinary Arts I				
17. Co-Requisites				
none				
18. Brief Course Description:				
Safety and sanitation (preventing food spoilage, proper food storage and handling, maintaining safe food temperatures, thaw, reheat and serve foods safely), baking essentials (preparing pastry and bread dough, quick breads, pastries, cakes fritters, crepes, cobblers, cookies, buttercream and fondant icings), grand sauces, sauce pairing, meat cutting and identification, seafood identification and fabrication, and an introduction to garde manger.				

Rev.10.29.13 jsg

1

B. COURSE CONTENT

19. Context for Course

How does it fit into, replace, or augment existing curriculum?

This course is the second of a three-course pathway for career technical education and would be secondary or level II course. This replaces Beginning Restaurant Management.

• How does if fit into the department or program in which it will be included?

This fits into the Home Economics department and CTE program.

20. Course Goals and/or Major Student Outcomes

The goal of the course is to provide students with an intermediary skills and knowledge base regarding culinary arts, including but not limited to, cookery, food storage and handling, meat and seafood identification and fabrication, baking, and safety and sanitation.

21. Course Objectives

To have all students achieve mastery in the following concepts and skills: Safety and sanitation to prevent food spoilage and maintain safe food temperatures, baking essentials i.e. creating and using buttercream, whipped cream and fondant icings, quick breads, pastries, cakes, cookies, grand sauces, meat and seafood identification and fabrication, and introductory garde manger.

22. Course Outline

The following outlines the major units of study for the course:

Unit 1: Safety and Sanitation-HACCP Guidelines, Kitchen Protocols

Unit 2: Cooking Techniques

Unit 3: Stocks and Sauces

Unit 4: Baking Formulas and Ingredients

Unit 5: Quick Breads

Unit 6: Yeast Breads and Rolls

Unit 7: Desserts

Unit 8: Icings

Unit 9: Meat Identification and Fabrication

Unit 10: Seafood Identification and Fabrication

Unit 11: Introductory Garde Manger

23. Texts & Supplemental Instructional Materials

Baking and Pastry-Mastering the Art and Craft

Guide to Meat Identification, Fabrication and Utilization

Kitchen Pro Series-Student and Instructor Manuals

24. Key Assignments

The instructor, prior to the start of the academic year, will identify key assignments.

25. Instructional Methods and/or Strategies

A variety of instructional strategies and techniques will be utilized in this course. They include: direct instruction, collaborative learning and student presentations.

26. Assessment Methods and/or Tools

Students will be assessed with lab practicums based on each unit of study, as well as unit exams and quizzes.

• Include Grading Scale

MUSD Academic grading scale will be utilized.

27. Financial Implications – Estimated Budget Required/Start-up Costs (Be Specific)

Funding Source

Site, District and Perkins funds.

• Cost of Textbooks, Supplemental Materials, Supplies & Equipment necessary to initiate the course as presented.

Textbooks:

Baking and Pastry-Mastering the Art and Craft \$70.00 x 40 = \$2800.00 Guide to Meat Identification, Fabrication and Utilization \$58.99 x 40 = \$2359.60

Equipment:

Mixer $$305.50 \times 12 = 3666.00 Baking Set $$31.25 \times 12 = 375.00

Estimated Cost (includes tax & shipping): \$11,000.00

A. COVER PAGE

Date of Submission (Please include Month, Da	y, & Year):
1. Course Title Advanced Culinary Arts	9. Subject Area
2. Transcript Title / Abbreviation	History/Social Science
	☐ English
3. Transcript Course Code / Number	☐ Mathematics
4. School Madera High Schools	☐ Laboratory Science
5. District	☐ Visual & Performing Arts
Madera Unified School District	X Elective
6. City Madera	10. Grade Level(s) for which this course is designed
	9 10 X 11 12
7. School / District Web Site	11. Seeking "Honors" Distinction
www.madera.k12.ca.us	Yes X No
8. School Course List Contact	12. Unit Value
Name: Kristi Castillo	0.5 (1-16
Title/Position: Vice Principal	0.5 (half year or semester equivalent)
Discour. C75 4444	X 1.0 (one year equivalent)
Phone: 675-4444 Ext.: 1117	2.0 (two year equivalent)
E-mail: kristicastillo@maderausd.org	
13. Is this an Internet-based course? Yes X	Other:No
	ASS/Cyber High Other
14. Was this course previously approved by UC??	Yes X No If so, year removed from list?
Under what course title?	
15. Is this course modeled after an UC-approved cours	se from another school? Yes X No
If so, which school(s)?	
16. Pre-Requisites	
Culinary Arts I, and Culinary Arts II	
17. Co-Requisites	
none	
18. Brief Course Description:	Lleina
the essential skills learned in entry level and mid-level products. Further skill development with safety and baking skills (preparation of high quality baked goods production techniques and evaluation of quality char of spices and herbs, preparation of stocks, marinade presentations.	sanitation, garde manger, grilling, breads, advanced and pastries with an emphasis on fundamental acteristics), kitchen management, concentrated use

Rev.10.29.13 jsg

B. COURSE CONTENT

19. Context for Course

• How does it fit into, replace, or augment existing curriculum?

This course is the third and final course of a three-course pathway for career technical education and would be advanced course. This replaces ROP Advanced Restaurant Management.

• How does if fit into the department or program in which it will be included? This fits into the Home Economics department and CTE program.

20. Course Goals and/or Major Student Outcomes

The goal of the course is to provide students with advanced skills and knowledge base regarding culinary arts, including but not limited to, cookery, food storage and handling, kitchen management, stocks and sauces, plate presentation, meat and seafood identification/fabrication, baking, and safety and sanitation.

21. Course Objectives

To have all students achieve mastery in the following concepts and skills: Advanced cookery, plate presentation, baking, meat and seafood identification and fabrication, fundamental food production, customer service, preparation of stocks, marinades and grand sauces, and quality control and characteristics. Students will receive the Food Handlers Certification.

22. Course Outline

The following outlines the major units of study for the course:

- Unit 1: Safety and Sanitation-HACCP Guidelines, Kitchen Protocols (Restaurant Kitchen)
- Unit 2: Advanced Cookery
- Unit 3: Seafood and Meat Identification/Fabrication
- Unit 4: Stocks, Marinades and Grand Sauces
- Unit 5: Baking
- Unit 6: Artisan Breads
- Unit 7: Quality Control and Characteristics
- Unit 8: Plate Presentation-Garde Manger
- Unit 9: Customer Service and Front of the House Elements
- Unit 10: Advanced Food Production

23. Texts & Supplemental Instructional Materials

ServSafe Manager 6th Edition with exam-case of 16\$1124.80 x 2

24. Key Assignments

The instructor, prior to the start of the academic year, will identify key assignments.

25. Instructional Methods and/or Strategies

A variety of instructional strategies and techniques will be utilized in this course. They include: direct instruction, collaborative learning and student presentations.

26. Assessment Methods and/or Tools

Students will be assessed with lab practicums based on each unit of study, as well as unit exams and quizzes.

• Include Grading Scale

MUSD Academic grading scale will be utilized.

27. Financial Implications – Estimated Budget Required/Start-up Costs (Be Specific)

Funding Source

Site, District and Perkins Funds

• Cost of Textbooks, Supplemental Materials, Supplies & Equipment necessary to initiate the course as presented.

ServSafe Manager 6th Edition with exam-case of 16 \$1124.80 x 2 = \$2249.60

Equipment:

Food Processor \$161.75 X 12 = \$1941.00 Chafer \$69.95 X 8 = \$559.60

Estimated Cost (includes tax & shipping): \$5750.00



AGENDA ITEM MADERA UNIFIED SCHOOL DISTRICT

Date: July 22, 2014

Subject: Request Adoption of Resolution No. 1 -2014/15 -Classified

Layoff/Reductions

Responsible Staff: Edward Gonzalez, Superintendent

Kent Albertson, Chief Human Resources Officer

Agenda Placement: New Business

Background/ rationale:

This item allows for the elimination/reduction of positions due to lack of work and/or lack of funds.

Financial impact: To Be Determined

Superintendent's recommendation:

The Superintendent recommends the Board approve Resolution No. 1-2014/15, Classified Layoff/Reductions.

Supporting documents attached:

Resolution No. 1-2014/15

RESOLUTION OF THE GOVERNING BOARD OF THE MADERA UNIFIED SCHOOL DISTRICT REGARDING CLASSIFIED LAYOFF/REDUCTION

Resolution No. 1-2014/15

WHEREAS, in the opinion of this Board, certain services performed by classified employees should be eliminated/reduced due to lack of work and/or lack of funds; and,

WHEREAS, the Governing Board finds it necessary to reduce classified staff of the District.

NOW, THEREFORE, BE IT RESOLVED that the services performed by classified employees be reduced by elimination/reduction of the following positions:

Eight (8) 3.0 Hour – Classroom Aides, Preschool

BE IT ALSO RESOLVED that the Superintendent or designee give notice of layoff to the affected employees as required by Education Code sections 45114, 45117, 45298, and 45308.

BE IT ALSO RESOLVED that the elimination of services set forth above shall be effective sixty (60) calendar days following service of a notice of layoff to affected employees.

PASSED AND ADOPTED by the following vote of the members of the Governing Board of the Madera Unified School District of Madera County, State of California, this 22nd day of July 2014.

AYES:	
NOES:	
ABSENTIONS:	
ABSENT:	
Dated:	
	President
	Board of Education
Dated:	
	Clerk
	Board of Education
certify that the foregoing is a full, true, and	1 ,
District's Board of Education at a duly sched	duled meeting thereof.
Dated:	

Superintendent



AGENDA ITEM MADERA UNIFIED SCHOOL DISTRICT

Date: July 22, 2014

Subject: Request Adoption of Resolution No. 2-2014/15 authorizing placement

of a General Obligation Bond on the November 4, 2014 Ballot

Responsible Staff: Sandon Schwartz, Asst. Supt. of Administrative & Support Services

Rosalind Cox, Facilities Planning & Construction Mgmt./Purchasing

Agenda Placement: New Business

Background/ rationale:

By approving this item, the Board of Education will allow staff to move forward with the proposed local General Obligation Bond scheduled to be placed on the November 4, 2014 ballot.

The attached resolution outlines the scope, cost and process necessary to place a school bond on the November ballot.

Financial impact: To be determined.

Superintendent's recommendation:

The Superintendent recommends approval of this Resolution authorizing placement of a General Obligation Bond on the November 4, 2014 Ballot.

Supporting documents attached:

Resolution No. 2-2014/15.

RESOLUTION NO. 2-2014/15

RESOLUTION OF THE BOARD OF EDUCATION OF MADERA UNIFIED SCHOOL DISTRICT ORDERING AN ELECTION ON THE QUESTION OF WHETHER THE DISTRICT SHOULD INCUR GENERAL OBLIGATION BONDED INDEBTEDNESS, ESTABLISHING SPECIFI-**CATIONS** OF THE ELECTION **ORDER** AND REQUESTING CONSOLIDATION WITH **OTHER** ELECTIONS OCCURRING IN THE DISTRICT ON **NOVEMBER 4, 2014**

WHEREAS, the Board of Education (the "Board of Education") of Madera Unified School District (the "District") is authorized by Section 15266 of the Education Code to pursue the authorization of bonded indebtedness and the issuance of bonds pursuant to paragraph (3) of subdivision (b) of Section 1 of Article XIII A of the California Constitution and subdivision (b) of Section 18 of Article XVI of the California Constitution by ordering an election on the question of whether the District shall incur bonded indebtedness in the form of general obligation bonds pursuant to subdivision (b) of Section 18 of Article XVI of the California Constitution at a regularly scheduled local election within the District and, if 55 percent or more of the voters of the District voting on the proposition of incurring such bonded indebtedness vote in favor thereof, to incur bonded indebtedness and issue and sell bonds for the construction, repair and renovation of school facilities, including the furnishing and equipping of school facilities, or the acquisition or lease of real property for school facilities; and

WHEREAS, growth in student enrollment in the District has increased resulting in the immediate need for additional facilities and renovation of existing facilities; and

WHEREAS, facilities planning teams, including parents, community members, District facilities and maintenance staff, school site personnel and design professionals with expertise in school construction have assessed the District's aging school facilities, overcrowded conditions and safety issues and have recommended that the District place a general obligation bond measure on the ballot at the regularly scheduled local election to be held within the District on November 4, 2014; and

WHEREAS, the Board of Education has determined that in order to increase instructional space and to modernize and renovate existing facilities, it is necessary that the Board of Education order an election at the November 4, 2014 regularly scheduled local election on the question of whether the District should incur general obligation bonded indebtedness in an amount not to exceed Seventy Million Dollars (\$70,000,000) for the purpose of constructing, repairing and renovating school facilities, including the furnishing and equipping of school facilities, or the acquisition of real property for school facilities, as authorized by paragraph (3) of subdivision (b) of Section 1 of Article XIII A of the California Constitution and subdivision (b) of Section 18 of Article XVI of the California Constitution; and

WHEREAS, on November 7, 2000 the voters of California approved the Smaller Classes, Safer Schools and Financial Accountability Act ("Proposition 39") which, as of its effective date, reduced the voter threshold for *ad valorem* tax levies used to pay for debt service or bonded indebtedness to 55% of the votes cast on a local school district general obligation bond; and

09960.00000\8801703. 3

WHEREAS, concurrent with the passage of Proposition 39, Chapter 1.5, Part 10, Division 1, Title 1 (commencing with Section 15264) of the Education Code ("A.B. 1908" and "A.B. 2659") became operative and established requirements associated with the implementation of Proposition 39; and

WHEREAS, pursuant to Education Code Section 15268, based upon a projection of assessed property valuation, the Board of Education has determined that, if approved by voters, the tax rate levied to meet the debt service requirements of the bonds proposed to be issued will not exceed \$60 per year per \$100,000 of assessed valuation of taxable property; and

WHEREAS, the Board of Education desires to make certain findings hereto to be applicable to this election order and to establish certain performance audits, standards of financial accountability and citizen oversight which are contained in Proposition 39, A.B. 1908 and A.B. 2659; and

WHEREAS, the District expects to incur certain expenditures relating to the proposed facilities and to pay for such expenditures from the District's moneys on hand prior to the execution and delivery of the proposed bonds (the "Reimbursement Expenditures"); and

WHEREAS, the District reasonably expects to use a portion of the proceeds of the proposed bonds to reimburse the District for expenditures made prior to the date the proposed bonds are issued:

WHEREAS, pursuant to Sections 5342 and 15121 of the Education Code and Section 10400 of the Elections Code, the District may request the Board of Supervisors and the Registrar of Voters of the County of Madera to consolidate the election with other elections to be held in the District on November 4, 2014;

NOW, THEREFORE, BE IT RESOLVED, DETERMINED AND ORDERED BY THE BOARD OF EDUCATION OF MADERA UNIFIED SCHOOL DISTRICT AS FOLLOWS:

Section 1. <u>Election</u>. The Board of Education orders an election and submits to the voters of the District the question of whether the District shall incur bonded indebtedness and issue general obligation bonds of the District in an aggregate principal amount not to exceed Seventy Million Dollars (\$70,000,000) for the purpose of constructing, repairing and renovating school facilities, including the furnishing and equipping of school facilities, and the acquisition of real property for school facilities, as authorized by paragraph (3) of subdivision (b) of Section 1 of Article XIII A of the California Constitution and subdivision (b) of Section 18 of Article XVI of the California Constitution, and paying costs incidental thereto. This resolution constitutes the order of the District to call such election and the specifications of the election order.

09960.00000\8801703. 3

Section 2. <u>Election Date; Conduct of Election</u>. The date of the election shall be November 4, 2014, and the election shall be held solely within the boundaries of the District. As provided in Section 15120 of the Education Code, the election shall be conducted as provided in Chapter 3 (commencing with Section 5300) of Part 4 of Division 1 of Title 1 of the Education Code, except as otherwise provided in said Section 15120, Chapter 1.5 (commencing with Section 15264) Part 10 of Division 1 of Title 1 of the Education Code and Chapter 6 (commencing with Section 9500) of Division 9 of the Elections Code.

Section 3. Purpose of Election; Ballot Measure. The purpose of the election shall be for the voters of the District to vote on a proposition or measure, a copy of which is attached hereto as Exhibit "A," presenting the question of whether the District shall incur indebtedness and issue general obligation bonds for the purposes specified in Section 1 hereof, subject to the accountability requirements of paragraph (3) of subdivision (b) of Section 1 of Article XIII A of the California Constitution and Section 15272 of the Education Code. As required by Section 13247 of the Elections Code, the abbreviated statement of the measure to be submitted to the voters as it will appear on the ballot is attached hereto as Exhibit "B." The Superintendent, or his designee, is authorized to make any changes in the text of the measure included in Exhibit "A" hereto or in the text of the measure included in Exhibit "B" hereto which may be necessary to satisfy the requirements of paragraph (3) of subdivision (b) of Section 1 of Article XIII A of the California Constitution or subdivision (b) of Section 18 of Article XVI of the California Constitution or the Registrar of Voters of the County of Madera.

Section 4. Sample Ballot. Pursuant to Section 15122.5 of the Education Code, the following words shall appear in the sample ballot: "Approval of Measure ____ does not guarantee that the proposed projects in the Madera Unified School District that are the subject of bonds under Measure ____ will be funded beyond the local revenues generated by Measure ____. The school district's proposal for the projects may assume the receipt of matching state funds, which could be subject to appropriation by the legislature or approval of a statewide bond measure."

Section 5. Authority for Election; Authorized Officer. The authority for ordering the election and the authority for the specifications of the election order is Section 5322 and Sections 15264 through 15276 of the Education Code, paragraph (3) of subdivision (b) of Section 1 of Article XIII A of the California Constitution and subdivision (b) of Section 18 of Article XVI of the California Constitution. The Clerk of the Board of Education is the officer of the District who is lawfully authorized to make designations for the purposes of Section 5322 of the Education Code.

Section 6. School Facilities Improvement Projects. As required by subparagraph (B) of paragraph (3) of subdivision (b) of Section 1 of Article XIII A of the California Constitution, the Board of Education hereby certifies that it has evaluated safety and information technology needs in developing a list of specific school facilities projects to be funded with the proceeds from the sale of the bonds which is attached hereto in the full ballot measure set forth in Exhibit "A". The facilities list in the form attached hereto in Exhibit "A" is hereby approved and adopted as the list of specific school facilities projects to be funded with the proceeds of the sale of the bonds. A copy of the facilities list shall be made available for review and copying by voters at the District office and at the offices of the principals of all of the District's schools.

09960.00000\8801703. 3 332

- **Section 7.** <u>Accountability Requirements</u>. Pursuant to paragraph (3) of subdivision (b) of Section 1 of Article XIII A of the California Constitution and Section 15272 of the Education Code, the Board of Education covenants and certifies that if 55 percent or more of the votes cast in the election are in favor of the proposed bonded indebtedness:
- (a) the proceeds from the sale of the bonds will be used only for the purposes specified in paragraph (3) of subdivision (b) of Section 1 of Article XIII A of the California Constitution, and not for any other purpose, including teacher and administrator salaries and other school operating expenses;
- (b) the Board of Education will conduct annual, independent performance audits to ensure that the funds have been expended only on the specific projects listed;
- (c) the Board of Education will conduct annual, independent financial audits of the proceeds from the sale of the bonds until all of those proceeds have been expended for the specific school facilities projects; and
- (d) the Board of Education will establish and appoint an independent citizens' oversight committee as required by Section 15278 of the Education Code and conduct annual, independent audits to assure that funds are spent only on school and classroom improvements and for no other purposes. The Board has established an oversight committee with respect to existing general obligation bonds of the District and will continue to use the existing oversight committee for any additional general obligation bonds.
- **Section 8.** Terms of Bonds. The Board of Education determines that if 55 percent or more of the votes cast in the election are in favor of the proposed bonded indebtedness, the amount of the bonds to be issued will not exceed Seventy Million Dollars (\$70,000,000), the maximum interest rate on the bonds will not exceed the maximum interest rate permitted by the applicable laws of the State of California and the maximum number of years which the bonds or any series thereof will run or be outstanding will be 25 years if the bonds are issued pursuant to Section 15100 of the Education Code, and 40 years if the bonds are issued pursuant to Section 53506 of the Government Code.
- **Section 9. Declaration of Official Intent**. The District hereby declares its official intent, subject to the further approval of this Board of Education, to use up to \$70,000,000 of the proceeds of the proposed bonds to reimburse itself for the Reimbursement Expenditures. It is intended that this Resolution shall, among other things, constitute a declaration of "official intent" within the meaning of Section 1.150-2 of the Treasury Regulations promulgated under Section 150 of the Internal Revenue Code of 1986, as amended.
- **Section 10. Delivery of Resolution**. The Clerk of the Board of Education is directed to deliver a copy of this resolution to the Registrar of Voters and the Clerk of the Board of Supervisors of the County of Madera.
- **Section 11.** Consolidation of Election. The Registrar of Voters and the Board of Supervisors are requested to consolidate the election ordered hereby with any other elections to be held in the District on November 4, 2014.
- Section 12. <u>Ballot Arguments and Tax Rate Statement</u>. The Superintendent or his designee or any Board Member is authorized to author and sign any ballot argument on behalf of the Board of Education or the District in connection with the election, including, if

09960.00000\8801703. 3 433

there are arguments in opposition to the ballot measure, a rebuttal argument. The Superintendent of the District, the President of the Board of Education or the Clerk of the Board of Education, or their designee, is authorized to direct the preparation of and sign a tax rate statement pursuant to Section 9401 of the Elections Code and to prepare and sign all other documents and perform all acts that are necessary to cause the bond measure to be included on the ballot for the November 4, 2014 election.

09960.00000\8801703. 3 5334

PASSED AND ADOPTED b District at its regular meeting held on the 22 nd	y the Board of Education of Madera Unified School day of July, 2014 by the following vote:
AYES:	
NOES:	
ABSENT:	
ABSTAINED:	
	Clade of the Decord of Education
•	Clerk of the Board of Education

of Madera Unified School District

09960.00000\8801703. 3

STATE OF CALIFORNIA)
) ss.
COUNTY OF MADERA)

I, Jose Rodriguez, Clerk of the Board of Education of Madera Unified School District, do hereby certify that the above and foregoing is a full, true and correct copy of Resolution No. 2-2014/15 of said Board, and that the same has not been amended or repealed.

Dated: July 22, 2014.

Clerk of the Board of Education of Madera Unified School District

09960.00000\8801703. 3

EXHIBIT "A"

BALLOT MEASURE (FULL TEXT)

"To improve the quality of education with funding that cannot be taken by the State; construct a new high school to reduce student overcrowding and ensure small class sizes; provide updated Career Technical education opportunities for job readiness, improve student access to computers and modern technology; and make health and safety improvements; shall the Madera Unified School District issue \$70 million of bonds at legal rates, have an independent citizens' oversight committee and NO money for administrative salaries?"

As required by the California Constitution, the proceeds from the sale of bonds will be used only for constructing, reconstructing, upgrading or replacing school facilities, including the furnishing and equipping of school facilities, or the acquisition or lease of real property for school facilities, and *not for any other purposes, including teacher and administrator salaries or other school operating expenses*.

Priority Project – New High School

The District intends to complete the new high school project to reduce student overcrowding before any other project is to be started with the \$70.0 million in bond funds.

Generating said dollars from bond proceeds would qualify the district to receive millions from matching state funds for additional K-12 classroom facilities.

Other projects on the list of needs are:

- Provide updated Career Technical Education opportunities for job readiness
- Federal and State-mandated Americans with Disabilities Act (ADA) accessibility upgrades including site access, parking, staff and student restrooms, relocation of some existing electrical devices, drinking fountains, playground equipment, etc.
- Improve technology infrastructure and increase student access to computers and modern technology
- Repair or replace outdated heating, ventilation and air conditioning systems with building code compliant, energy efficient systems
- Modernize/renovate/or construct classrooms, restrooms and school facilities
- Replace temporary portables with permanent classrooms
- Upgrade, renovate and equip performing arts/multipurpose rooms, P.E. fields and other facilities for school and community use
- Acquire additional land
- Make health and security improvements throughout the District, such as installing security fencing, cameras, lighting, and fire alarm and security systems
- Repair/replace leaky roofs and upgrade walls, and floors
- Upgrade school site parking, utilities and grounds

09960.00000\8801703.3 A**337**

 Repair, replace and/or upgrade paved surfaces, turf, and other grounds to eliminate safety hazards and improve outside instructional areas

Each project includes the expenses of furnishing and equipping, architectural, engineering, design and planning costs, program/project management expenses (including project management performed by District personnel) and a customary contingency for unforeseen design and construction costs. In the event a project has been financed on an interim basis, including through the issuance of certificates of participation or other financing vehicle, the bond project includes the payment of such interim financing. Each bond project described above includes all work incidental to such projects, including but not limited to, demolition, rental or construction of storage facilities and other space on an interim basis and interim classrooms for students and school functions or other storage for classroom materials displaced during construction, addressing unforeseen conditions revealed by construction/modernization and other necessary improvements required to comply with existing building codes, including the Field Act and access requirements of the Americans with Disabilities Act, installation of irrigation and utility lines, governmental fees and permit costs, and all costs relating to the issuance of the bonds authorized hereunder and the costs of preparing the performance and financial audits required by this measure. Some projects may be undertaken as joint use projects in cooperation with other local public or non-profit agencies.

Specific projects and facilities and the priority of completion will be established by the Board of Education in a separate list which is included herein by this reference, after the new high school.

The District's Board of Education has certified that it has evaluated safety, class size reduction and information technology needs in developing the foregoing list.

The District's Board of Education will conduct an annual, independent performance audit to ensure that the funds have been expended only on the project list set forth above.

The District's Board of Education will conduct an annual, independent financial audit of the proceeds from the sale of the Bonds until all of those proceeds have been expended for the school facilities projects.

Pursuant to Section 15272 of the Education Code, the District's Board of Education will appoint an independent citizens' oversight committee and conduct annual independent audits to assure that funds are spent only on school and classroom improvements and for no other purposes.

Pursuant to Section 15122.5 of the Education Code, approval of Measure ____ does not guarantee that the proposed projects in the Madera Unified School District that are the subject of bonds under Measure ____ will be funded beyond the local revenues generated by Measure ____. The school district's proposal for the projects may assume the receipt of matching state funds, which could be subject to appropriation by the legislature or approval of a statewide bond measure.

09960.00000\8801703.3 A**3**38

EXHIBIT "B"

BALLOT MEASURE (ABBREVIATED STATEMENT)

"To improve the quality of education with funding that cannot be taken by the State; construct a new high school to reduce student overcrowding and ensure small class sizes; provide updated Career Technical education opportunities for job readiness, improve student access to computers and modern technology; and make health and safety improvements; shall the Madera Unified School District issue \$70 million of bonds at legal rates, have an independent citizens' oversight committee and NO money for administrative salaries?"

09960.00000\8801703.3 B**-339**



AGENDA ITEM MADERA UNIFIED SCHOOL DISTRICT

Date:

July 22, 2014

Subject:

Approval of Commercial Warrant List

Responsible Staff: Teri Bradshaw, Director of Fiscal Services

Agenda Placement: New Business

Background/ rationale:

Commercial warrants are processed weekly and subsequently sent to the Board for ratification. The commercial warrants processed are within the current Board Approved budget allocations.

Financial impact:

Financial impact of commercial warrants processed from 06/18/14 through 06/30/14:

	CURRENT YR	CURRENT YR	CURRENT YR	
	6/18/2014	6/25/2014	6/27/2014	
FOR ALL FUNDS:	\$360,219.11	\$735,540.80	\$73,148.04	
CANCELLED WARRANTS:	-\$146.08	-\$700.00	-\$2,166.05	
TOTAL:	\$360,073.03	\$734,840.80	\$70,981.99	\$0.00
	CURRENT YR			
	6/30/2014			
FOR ALL FUNDS:	\$2,601,359.90			
CANCELLED WARRANTS:	\$0.00			
TOTAL:	\$2,601,359.90	\$0.00	\$0.00	\$0.00
GRAND TOTAL	\$3,767,255.72			

Superintendent's recommendation:

Superintendent recommends approval of the Commercial Warrant List.

Supporting documents attached:

- Payment Orders for Checks Processed on:
 - 0 06/18/14
 - 0 06/25/14
 - 0 06/27/14
 - 0 06/30/14

COMMERCIAL PAYMENT ORDER TO THE

COUNTY SUPERINTENDENT OF SCHOOLS AND

COUNTY AUDITOR OF MADERA COUNTY, CALIFORNIA

SUBMITTED BY: MADERA UNIFIED SCHOOL DISTRICT

CHECK DATE: -

6/18/2014 7/22/2014

REGISTER NUMBERS IN REQUEST:

R: 511 512 513 514 515

R: 516 517 518 519 520

					R:						
									The transfer of the second second second second second second second second second second second second second		
TOTA	AL REQUESTS BY FUND FOR				·					TOTAL	S BY FUNDS:
83500	01 GENERAL FUND	<u>511</u>	-	\$	78,637.82	<u>515</u>	-	\$	33,331.35		
		-	-	\$	7,811.38	516	-	\$	80,821.16		
		-	-	\$	20,519.20	<u>517</u>	-	\$	12,065.13		
		<u>514</u>	-	\$	27,870.83	<u>518</u>	_	\$	52,477.66		
			-				-				
			-				-				
			-				-				
			-				-				
	CANCELLED WARRANT 6	51084	_	\$	(146.08)		_				
			_		` /		_				
			_				_				
			_				_				
			_				_				
			_				_				
			2							\$	313,388.45
83510	11 ADULT ED	513	_	\$	440.00	516		\$	750.00	Ψ	313,300.43
00010	TINDELLED	515	_	\$	4,205.41	518		\$	84.31		
		515	_	Ψ	4,205.41	510	_	Ψ	04.51		
			_				-				
=			-				-				
			-				-				
			-				-				
00550	10 CHILD DEVELOPMENT	F40	_	Φ.	220.00		_			\$	5,479.72
83550	12 CHILD DEVELOPMENT		-	\$	330.00	<u>517</u>	-	\$	175.70		
		<u>516</u>	-	\$	3,365.82		-				
0.000			-							\$	3,871.52
83540	13 CAFETERIA		-	\$	2,808.02	<u>520</u>	-	\$	19,082.32		
		<u>519</u>	-	\$	3,391.80		-				
			-				-			\$	25,282.14
83560	14 DEFERRED MAINT.	<u>514</u>	-	\$	400.80	<u>516</u>	-	\$	3,650.40		
			-				-			\$	4,051.20
83680	15 PUPIL TRANS. EQUIP.		-				-				
			-				-			\$	-
83590	17 STONE SCHOLARSHIP		-				-				
	TRUST		-				-			\$	_
83530	25 DEVELOPER FEES	<u>516</u>	-	\$	82.50		-				
			_				_				
			-				_				
			_				_				
			_				_,				
			_				_				
			_				_				
			_				_				
			_							\$	82.50
	V		-							Ψ	62.30

COMMERCIAL PAYMENT ORDER TO THE

COUNTY SUPERINTENDENT OF SCHOOLS

COUNTY AUDITOR OF MADERA COUNTY, CALIFORNIA

83630 26 PRISON MITIGATION -								
83620 30 STATE SCHOOL BLDG.	83630	26 PRISON MITIGATION		-	***************************************	-		
LEASE PURCHASE				_			\$	-
83600 31 REFURBISHMENT	83620			-		=		
Safot 32 ROOF REPLACEMENT		LEASE PURCHASE		-		-	\$	-
Safot 32 ROOF REPLACEMENT								
Safor 32 ROOF REPLACEMENT -	83600	31 REFURBISHMENT		-		-		4
Sarage Signature Signatu				-		-	\$	-
83730 35 SCHOOL FACILITIES 515 - \$ 6,700.00 -	83670	32 ROOF REPLACEMENT		-		-		
Section Sect				-			\$	-
Saction 40 SPECIAL RESERVE 514 \$ 217.50 -	83730	35 SCHOOL FACILITIES	<u>515</u> -	- \$	6,700.00	-		
S		A CONTROLLY DESCRIPTION		-	0.15.50	-	\$	6,700.00
83660 41 BUILDING FUND -	83610	40 SPECIAL RESERVE	<u>514</u> -	- \$	217.50	-		
Sa690 42 AG FARM BLDG. FUND -				-			\$	217.50
83690 42 AG FARM BLDG. FUND -	83660	41 BUILDING FUND		-		-		
Saction Sact				-		-	\$	-
83650 43 C.O.P. PROCEEDS -	83690	42 AG FARM BLDG. FUND		-		-		
SPECIAL RESERVE - - \$ - 83710 49 REDEVELOPMENT - - - SPECIAL RESERVE - - \$ - 88510 53 STATE SCHOOL LOAN - - - REPAY - - \$ - 88610 54 LEASE PURCHASE - - \$ - 83640 56 C.O.P. DEBT SERVICE - - \$ - 83580 67 INSURANCE RESERVE - - \$ - 83570 73 TRUST FUND 515 - \$ 1,000.00 83520 74 ATHLETIC FUND - - - \$ - - - - - \$ - -				-			\$	
83710 49 REDEVELOPMENT -	83650			-		-		
SPECIAL RESERVE			-	-			\$	
88510 53 STATE SCHOOL LOAN REPAY - - - \$ - 88610 54 LEASE PURCHASE - - - \$ - 83640 56 C.O.P. DEBT SERVICE - - - \$ - 83580 67 INSURANCE RESERVE - - \$ - 83570 73 TRUST FUND 515 - \$ 1,000.00 83520 74 ATHLETIC FUND - - \$ - 83520 74 ATHLETIC FUND - - \$ -	83710			-		-		
REPAY - \$ - 88610 54 LEASE PURCHASE - - - - - \$ 83640 56 C.O.P. DEBT SERVICE - - - - - \$ 83580 67 INSURANCE RESERVE - - \$ - 83570 73 TRUST FUND 515 - \$ 1,000.00 83520 74 ATHLETIC FUND - - \$ - - - - \$ -						-	5	
88610 54 LEASE PURCHASE - - \$ - 83640 56 C.O.P. DEBT SERVICE - - - \$ - 83580 67 INSURANCE RESERVE - - - \$ - 83570 73 TRUST FUND 515 - \$ 1,000.00 83520 74 ATHLETIC FUND - - \$ - - - - \$ -	88510			-		-	Φ.	
Saction Sact		The second secon		-			\$	
83640 56 C.O.P. DEBT SERVICE - - - \$ - 83580 67 INSURANCE RESERVE - - - \$ - 83570 73 TRUST FUND 515 - \$ 1,000.00 - \$ 1,000.00 83520 74 ATHLETIC FUND - - - \$ - 83520 74 ATHLETIC FUND - - \$ -	88610	54 LEASE PURCHASE	•	-		×	Φ.	
S				-			- 5	
83580 67 INSURANCE RESERVE - - - - \$ - 83570 73 TRUST FUND 515 - \$ 1,000.00 - \$ 1,000.00 83520 74 ATHLETIC FUND - - - \$ -	83640	56 C.O.P. DEBT SERVICE		-			ď.	
- \$ - \$ - \$ - \$ - \$ 83570 73 TRUST FUND 515 - \$ 1,000.00 - \$ 1,000.00 - \$ 1,000.00 - \$ 1,000.00 - \$ - \$ 1,000.00				-			5	
83570 73 TRUST FUND 515 - \$ 1,000.00 - \$ 1,000.00 83520 74 ATHLETIC FUND - </td <td>83580</td> <td>67 INSURANCE RESERVE</td> <td></td> <td>-</td> <td></td> <td>-</td> <td></td> <td></td>	83580	67 INSURANCE RESERVE		-		-		
\$ 1,000.00 83520 74 ATHLETIC FUND \$ -				-	4 000 00		- 5	
83520 74 ATHLETIC FUND \$	83570	73 TRUST FUND	<u>515</u> -	- \$	1,000.00	=	Φ.	1 000 00
\$ -				_	***************************************		- 5	1,000.00
	83520	74 ATHLETIC FUND		-		-	ď.	
				-			5	
GRAND 101AL. \$ 500,075.05						GRAND TOTAL:	\$	360,073.03

BY ORDER OF THE GOVERNING BOARD THE COUNTY SUPERINTENDENT OF SCHOOLS & THE AUDITOR OF MADERA COUNTY ARE HEREBY AUTHORIZED TO TRANSFER THE ABOVE LISTED FUNDS TO THE SCHOOLS COMMERCIAL REVOLVING FUND (E.C. 21110). THEY ARE FURTHER AUTHORIZED TO DRAW

WARRANT CHECKS TO THE CLAIMANTS OF SAID SCHOOL DISTRICT AS PER ATTACHED LISTING.

APPROVED BY:	DATE:
TERI BRADSHAW, DIRECTOR OF	ISCAL SVCS
PAYMENT ORDER PREPARED BY:	MELANIE SERROS (ACCOUNTS PAYABLE)
*********FOR CC AUDITED BY:	UNTY SCHOOLS USE ONLY************************************
WARRANT NUMBERS FROM:	TO:

Page 1 of 19

Fiscal Year: 2014

Report Date: 06/18/2014

Madera Unified School District

Commercial Warrant Listing

Check/Warr#	Register #	Payee #	Payee Name		
PO #	Account #	•		Description	Amount
655183	R511	023261	FRESNO COUNTY		
142476	01-0000-260	-1110-2130-5200	0-6220-0		125.00
143298	01-0000-260	-1110-2130-5200	0-6220-0		125.00
				Warrant Total	\$250.00
655184	R511	053992-1	SAVE MART SUPE	DMADKET	
141108		053992-1 0-1300-1000-4310		ENWARRET	327.58
141109		-1342-1000-4310			311.83
141242		-5770-1110-4310			10.47
141329		-1342-1000-4310			169.36
111023	01 0000 150	15 12 1000 1510		Warrant Total	\$819.24
655105	D511	0.60021 1	TEGEL DETROLEUR		, , , , , , , , , , , , , , , , , , ,
655185	R511	060831-1	TESEI PETROLEUI	M, INC.	4.555.00
140302	01-7230-280	-0000-3600-4345	-6930-0	Wowent Total	4,565.29
				Warrant Total	\$4,565.29
655186	R511	062671-1	UNITED LAB		
143971	01-0000-000	-0000-0000-9320	-0000-0		992.94
				Warrant Total	\$992.94
655187	R511	890086-1	TROXELL COMMU	JNICATIONS	
143731	01-9010-290	-1200-1000-4385			259.20
				Warrant Total	\$259.20
655188	R511	918710-1	CAN DEDNADINA	O COUNTY SUPERINTENDENT OF SCHOOLS	
142293		-0000-3140-5200		O COUNTY SUPERINTENDENT OF SCHOOLS	146.00
142293	01-0000-200	-0000-3140-3200	-0000-0	Warrant Total	146.08 \$146.08
				waitant Istai	\$140.06
655189	R511	920790-1	SCHOLASTIC INC		
143625	01-9170-560	-1249-2422-4200	-0000-0		2,128.48
				Warrant Total	\$2,128.48
655190	R511	931660-1	SEHI COMPUTER	PRODUCTS INC	
143730	01-9010-290	-1200-1000-4385	-5090-0		433.14
				Warrant Total	\$433.14
655191	R511	942340	SILVA'S OIL CO.		
140298		-0000-3600-4342			25,670.19
				Warrant Total	\$25,670.19
655100	DCII	007000 2	THE COLUMN		\$20,070115
655192	R511	997900-2	TULARE COUNTY	OFFICE OF ED	
142281		-1110-2130-5200			225.00
142393 142694		-1110-2130-5200 -1110-2130-4300			125.00
143154		-1110-2130-4300 -1200-1000-5200			272.00
143155		-1200-1000-3200 -1200-1000-5200			100.00 125.00
143156		-1200-1000-3200 -1200-1000-5200			
143130	01-0700-290	1200-1000-3200		Warrant Total	100.00 \$947.00
					φ 247.00
655193	R511	090060	WESTERN AG & T	URF	
140739	01-0025-490	-1305-1000-4300	-0000-0		134.95
				Warrant Total	\$134.95

Report Date: 06/18/2014

Madera Unified School District

Commercial Warrant Listing

Check/Warr#	Register #	Payee #	Payee Name		
PO #	Account #	in the	I	Description	Amount
655194	R511	090072-1	UNISOURCE WOR	LDWIDE INC	
143927	01-0000-000-	-0000-0000-9320	0-0000-0		2,329.84
				Warrant Total	\$2,329.84
655195	R511	090081-1	S&J LUMBER		
141075	01-9316-400-	-0000-8500-6200			35.75
141075	01-9316-400-	-0000-8500-6200	0-0000-0		39.97
141075	01-9316-400-	-0000-8500-6200	0-0000-0		68.74
				Warrant Total	\$144.46
(5510)	D.5.1.1	052861	C 0 LLUMDED		
655196 140736	R511	052861 -1305-1000-4300	S & J LUMBER		257.00
140736	01-0025-490-	-1305-1000-4300	-0000-0	XV	257.99
				Warrant Total	\$257.99
655197	R511	896960	SPARKLETTS		
140445	01-0000-260-	-0000-7200-5650	-6000-0		220.50
				Warrant Total	\$220.50
655198	R511	994120-1	SOUTHWEST SCHO	OOL & OFFICE SUPPLY	
143448		-0000-0000-9320			83.05
				Warrant Total	\$83.05
655100	D.511	000730 1	H.C. FOODGERING	T. DIG	
655199 141107	R511	980730-1	U.S. FOODSERVICE	E, INC.	71 5 m 0
141107	01-0640-400-	1300-1000-4310	-0000-0	W 4 T-4-1	616.70
				Warrant Total	\$616.70
655200	R511	090806	HEALTHY FAMILI	ES	
142470	01-3010-260-	1110-1000-5100	-4870-4		650.00
142470	01-3010-260-	1110-1000-5100	-4870-4		900.00
142470	01-3010-260-	1110-1000-5100	-4870-4		3,350.00
142470	01-3010-260-	1110-1000-5100	-4870-4		3,996.25
				Warrant Total	\$8,896.25
655201	R511	090808-1	TUTOR WORKS, IN	IC	
142503	01-3010-260-	1110-1000-5100			1,773.52
142503	01-3010-260-	1110-1000-5100	-4870-4		2,220.68
				Warrant Total	\$3,994.20
655202	R511	091659	Supplemental Health	Cara	
141581		0000-3140-5800		Care	603.00
141581		0000-3140-3800			1,026.00
141581		0000-3140-5800			1,026.00
141301	01-0000-200-	0000-3140-3600	-0000-0	Warrant Total	\$2,655.00
				waitant Iotal	\$2,033.00
655203	R511	091854-1	WECO SUPPLY CO	MPANY	
142028	01-9665-410-	7110-1000-4310	-8010-0		66.74
142028	01-9665-410-	7110-1000-4310	-8010-0		772.35
				Warrant Total	\$839.09
655204	R511	091880	Textbook Warehouse		
143694		1200-1000-4100			213.30
				Warrant Total	\$213.30
					72.3100

Page 3 of 19

Fiscal Year: 2014

Report Date: 06/18/2014

Madera Unified School District

Commercial Warrant Listing

Check/Warr#	Register #	Payee #	Payee Name		
PO #	Account #		Г	Description	Amount
655205	R511	092082	UniFirst		
140303	01-7230-280-	0000-3600-5805	-6940-0		458.17
140303	01-7230-280-	0000-3600-5805	-6940-0		550.66
				Warrant Total	\$1,008.83
655206	R511	092150-1	U.S. BANK EQUIPM	IENT FINANCE	
140649	01-0000-260-	0000-7550-5620	-5700-0		10,585.20
				Warrant Total	\$10,585.20
655207	R511	092218	Merced County Offic	e of Education	
143938		1110-2140-5200		o a Bullon	300.00
				Warrant Total	\$300.00
655208	R511	092262	White, Terry		
141984		0000-3600-5800			5,500.00
141904	01 7230 200	0000 3000 3000	-0540-0	Warrant Total	\$5,500.00
£2200	D.414				\$5,500.00
655209	R511	092325	Waxie's Sanitary Sup	ply	
143126	01-0000-450-	0000-8210-4300	-0000-0	Warrant Total	2,486.90
				Warrant Total	\$2,486.90
655210	R511	092327-1	FRESNO PACIFIC U	NIVERSITY	
144003	01-0000-570-	3200-2700-5200	-0000-0		500.00
				Warrant Total	\$500.00
655211	R511	092374	CMC Central Math C	ouncil	
142910		1110-2140-5200			665.00
143000	01-0000-400-	1300-2700-5200-	-0000-0		335.00
				Warrant Total	\$1,000.00
655212	R511	092439	2extreme Arena		
143597	01-6010-320-	1200-1000-5800-	-0735-0		660.00
				Warrant Total	\$660.00
655213	R512	8301	JANINE KAY BERG	DAHL	
	01-0000-490-	1342-1000-4310-	-0000-0		546.24
				Warrant Total	\$546.24
655214	R512	970	CARSTEN CHRIST	IANSEN	
		1200-1000-4310-			193.88
				Warrant Total	\$193.88
655215	R512	7633	ROSALIND COX		
033213		0000-7510-5200-			155.12
	01 0000 200	7510 5200	3100 0	Warrant Total	\$155.12
					Ψ133.12
655216	R512	1233	MICHAEL DANIEL		
	01-0000-000-0	0000-0000-9518-	-0000-0	Warrant Total	95.78
				vy affant 10tai	\$95.78
655217	R512	5713	COLLEEN M DOVE	R	
	01-0000-260-	1205-1000-5200-	-0000-0		31.36
				Warrant Total	\$31.36

Report Date: 06/18/2014

Madera Unified School District

Commercial Warrant Listing

PO # Account # Description R512	35.84 29.12 \$64.96 17.99 17.99 \$35.98
01-0000-260-1110-2130-5200-6220-0 01-0000-260-1110-2140-5200-6220-0 Warrant Total	29.12 \$64.96 17.99 17.99
01-0000-260-1110-2140-5200-6220-0 Warrant Total	29.12 \$64.96 17.99 17.99
Warrant Total	\$ 64.96 17.99 17.99
CESSALO DELO 140C DONALE PROVINCIA	17.99 17.99
	17.99
655219 R512 1426 DONALD DUNCAN 01-0000-600-1200-2700-4300-0000-0	17.99
01-0000-000-1200-2700-4300-0000-0	
Warrant Total	\$33.76
655220 R512 1492 CYNTHIA A. FUKUYAMA	
01-0000-260-0000-3160-5200-6040-0	41.44
Warrant Total	\$41.44
655221 R512 5744 Don Floyd	
01-0000-260-1205-1000-5200-0000-0	374.64
Warrant Total	\$374.64
655222 R512 7550 BRIAN GAVIOLA	
01-6500-260-5770-3120-5200-6680-0	883.74
Warrant Total	\$883.74
655223 R512 2048 EDWARD CHARLES GONZALEZ	
01-0595-260-0000-7200-4300-5600-0	53.97
Warrant Total	\$53.97
655224 R512 2193 SHARON E GUTIERREZ	
01-0000-260-0000-7400-4300-5250-0	86.63
Warrant Total	\$86.63
	\$60.03
655225 R512 4447 LORETTA HAGIHARA	
01-9179-440-1200-1000-4310-0000-4 01-9179-440-1200-1000-4310-0000-4	50.00
Warrant Total	625.18
	\$675.18
655226 R512 2343 IRMA ANGELICA HERNANDEZ	
01-0000-260-1205-1000-5200-0000-0	112.00
Warrant Total	\$112.00
655227 R512 2496 JEAN HOWARD	
01-0000-260-1205-1000-5200-0000-0	22.40
Warrant Total	\$22.40
655228 R512 7645 NICK LUCCKESI	
01-0000-450-0000-8200-5200-0000-0	127.68
Warrant Total	\$127.68
655229 R512 3215 RICHARD JOHN MARTINES	
01-6500-260-5770-1190-5200-0000-0	145.32
Warrant Total	\$145.32
655220 P512 2226 JOHN HEATH MOOLUBE	**
655230 R512 3326 JOHN HEATH MCCLURE 01-6500-260-5770-1190-5200-0000-0	(0.07
Warrant Total	60.26 \$60.26
Wallant Iotal	\$00.20

Report Date: 06/18/2014

Madera Unified School District

Commercial Warrant Listing

Check/Warr# PO #	Account #	Payee #	Payee Name	Description	Amount
655231	R512	3893	FERNANDO PAJAI		Allount
033231		-1205-1000-5200		MEEO	64.96
				Warrant Total	\$64.96
655232	R512	3894	FRANK PAJARILL		
033232		-0000-0000-9551		O	63.00
				Warrant Total	\$63.00
655233	R512	7170	LEONADDO DEDE		400.00
033233		7178 -1110-2130-5200	LEONARDO PEREZ	Z	141.12
	01-0000-200-	1110-2130-3200	-0220-0	Warrant Total	141.12 \$141.12
	5.44			The state of the s	Φ1-1.1 <i>2</i>
655234	R512	7338	JOSHUA RIEPING		
	01-0000-260-	0000-7700-5200	1-3030-0	Warrant Total	2.80
				warrant rotai	\$2.80
655235	R512	4724	MARILOU C. SAVA	ANT	
	01-0000-260-	1205-1000-5200	0-0000-0	W	356.16
				Warrant Total	\$356.16
655236	R512	4770	SANDON M. SCHW	ARTZ	
	01-0000-260-	0000-7150-5200	-5500-0		239.12
				Warrant Total	\$239.12
655237	R512	3065	STACEY MARIE TA	AFOYA	
	01-6500-260-	5770-1190-5200	-0000-0		74.48
				Warrant Total	\$74.48
655238	R512	8355	HEATHER R UNGE	R	
	01-0000-260-	1110-2140-5200	-6220-0		29.12
				Warrant Total	\$29.12
655239	R512	5303	TERESA VALDEZ		
	01-0000-260-	1205-1000-5200	-0000-0		246.40
				Warrant Total	\$246.40
655240	R512	5330	DONNA VAN HOO	GMOED	
	01-0000-260-	1205-1000-5200			341.60
				Warrant Total	\$341.60
655241	R512	5531	JANE WIEBE		
		1205-1000-5200			220.64
				Warrant Total	\$220.64
655242	R512	7901	LESLIE COUNCIL		
033242		5770-3120-5200			356.88
				Warrant Total	\$356.88
655242	D512	0101	DELENIA HEDDED		400000
655243	R512	9191 1205-1000-5200	DELFINA HERRER	A	402.20
	01-0000-200-	1203-1000-3200	-0000-0	Warrant Total	403.20 \$403.20
655041	D.510	0.1.0.77			φ403,20
655244	R512	9197		ILEY	550 E 1
	01-0900-260-	1110-2140-5200	-0000-0	Warrant Total	63.84
				warrant rotar	\$63.84

Report Date: 06/18/2014

2014

Madera Unified School District

Commercial Warrant Listing

For Warrants Dated 06/18/2014 to 06/18/2014

Page 6 of 19

Check/Warr#	Register #	Payee #	Payee Name		
PO #	Account #			Description	Amount
655245	R512	9717	KRISTA A FRANC	20	
	01-3060-260	-4850-1000-5200	-0760-0		38.08
				Warrant Total	\$38.08
655246	R512	9676	MARVIN WILLIA	M BAKER	
	01-0000-600	-1200-2700-4300	-0000-0		42.59
				Warrant Total	\$42.59
655247	R512	9679	ASHLEY MARIE S	SOUZA	
	01-6500-260	-5770-1190-5200	-0000-0		22.40
				Warrant Total	\$22.40
655248	R512	26666055	TRACIE ELLEN L	IMEBURNER-GREEN	
	01-0000-260	-0000-7400-5200	-5250-0		7.00
	01-0000-260	-0000-7400-5200	-5250-0		616.20
				Warrant Total	\$623.20
655249	R512	10214	FRANK JAVIER G	UILLEN	
	01-0000-260-	-0000-7700-5200	-5050-0		106.68
				Warrant Total	\$106.68
655250	R512	10263	MICHAEL VALD	EZ	
	01-0000-260-	-0000-7700-5200	-5050-0		155.68
				Warrant Total	\$155.68
655251	R512	10266	DAVID ISAAC SO	LORIO	
	01-0000-260-	-0000-7700-5200	-5050-0		15.79
				Warrant Total	\$15.79
655252	R512	10351	CARLOS TAPIA L	EAL	
	01-0000-260-	-0000-7700-5200	-5050-0		309.68
				Warrant Total	\$309.68
655253	R512	10536	STEPHANIE JANE	LL LOPEZ	
	01-5640-260-	-0000-3140-5200	-0000-2		124.54
				Warrant Total	\$124.54
655254	R512	10573	MARCO JOSEPH N	MATTALIANO	
	01-0000-260-	-0000-7700-5200	-5050-0		56.40
				Warrant Total	\$56.40
655255	R512	10588	JULIE LEE		
	01-6500-260-	-5770-1190-5200	-0000-0		6.44
				Warrant Total	\$6.44

2014

Report Date: 06/18/2014

.

Madera Unified School District

Page 7 of 19

Commercial Warrant Listing

For Warrants Dated 06/18/2014 to 06/18/2014

Check/Warr# Register # Payee # **Payee Name** PO# Account # Description Amount 655256 R513 899500 U.S. BANK 01-0000-260-0000-7150-4300-6110-0 A.MONREAL 45.69 01-0000-260-0000-7150-4300-6900-0 **G.WILSON** 49,40 $01\hbox{-}0000\hbox{-}260\hbox{-}0000\hbox{-}7150\hbox{-}5200\hbox{-}5500\hbox{-}0$ S.SCHWARTZ 491.16 01-0000-260-0000-7150-5200-6900-0 **E.GONZALEZ** 540.41 01-0000-260-0000-7150-5300-6110-0 A.MONREAL 27.00 $01\hbox{-}0000\hbox{-}260\hbox{-}0000\hbox{-}7200\hbox{-}4300\hbox{-}6000\hbox{-}0$ R.CHAVEZ 27.80 01-0000-260-0000-7200-4300-6000-0 **E.RUNYON** 351.91 01-0000-260-0000-7400-4300-5260-0 H.PEREA 202.49 01-0000-260-0000-7400-5300-5260-0 H.PEREA 40.00 01-0000-260-0000-7400-5870-5260-0 H.PEREA 480.00 01-0000-260-0000-7510-4300-5100-0 R.COX 187.60 01-0000-260-0000-7700-4385-5050-0 S.ALEXANDER 215.99 01-0000-260-1110-2130-4300-6220-0 J.GROSSNICKLAUS 117.42 01-0000-400-1300-2700-5200-0000-0 K.ALBERTSON 725.00 01-0000-460-1200-2700-4300-0000-0 T.CHAGOYA 53.00 01-0010-260-1110-2140-4300-6010-0 S.THORNTON 143.79 01-0045-490-1315-4200-4300-0000-0 M.BITTER 236.38 01-0900-600-1200-1000-5200-0000-0 M.BAKER 738.55 01-0900-600-1200-2700-5200-0000-0 M.BAKER -387.00 01-0900-600-1200-2700-5200-0000-0 M.BAKER 977.84 01-3010-260-0000-2150-5200-4830-3 A.DELUNA 1,700.44 01-3010-260-1110-2140-5200-4830-3 A.DELUNA 12.00 01-3550-490-3831-1000-4310-0000-0 T.LILE 554.00 01-6500-260-5770-1110-4310-0000-0 **L.TANNER** 190.44 01-8150-450-0000-8110-4300-0000-0 **C.MANGANAAN** -100.63 01-8150-450-0000-8110-4300-0000-0 C.MANGANAAN 611.87 01-8150-450-0000-8110-4300-0000-0 A.VANDENBERG 1,162.29 01-8150-450-0000-8110-5200-0000-0 **C.MANGANAAN** 236.00 01-8150-450-0000-8110-5200-0000-0 A.VANDENBERG 934.00 01-8150-450-0000-8110-5200-0000-0 C.MANGANAAN 2,925.00 01-9170-380-1200-1000-4310-0000-0 J.NAVARRO 200.00 01-9170-380-1200-1000-4310-0000-0 J.NAVARRO 560.00 01-9170-460-1200-1000-4310-0000-0 T.CHAGOYA 18.25 12-6105-260-0001-2100-5880-0000-0 J.PHENGSIRI 330.00 **Warrant Total** \$14,598.09

Report Date: 06/18/2014

Madera Unified School District

Commercial Warrant Listing

Check/Warr#		ayee # Pay	vee Name	
PO #	Account #		Description	Amount
655257			S. BANK	
		-7400-4300-5250-0	T.GREEN	-1,142.70
		-7400-4300-5250-0	T.GREEN	414.41
		-7400-5930-5250-0	T.GREEN	30.00
		-2700-4300-1050-0	***S.MURRIETTA	1,143.10
		-1000-4310-0000-0	***J.GONZALEZ	-430.27
		-2700-4300-1050-0	J.ZIMMERMAN	842.86
	01-0000-620-1200	-1000-4310-0000-0	O.JERONIMO	315.07
	01-0000-670-1200	-1000-4310-0000-0	O.JERONIMO	114.08
		-1000-5200-0000-0	A.HOLLMAN	624.10
		-1000-5200-0000-0	A.HOLLMAN	865.00
	01-9170-400-1300-	-1000-4310-7340-0	A.HOLLMAN	369.94
		-1000-4310-7340-0	A.HOLLMAN	2,063.52
		-1000-4310-7340-0	A.HOLLMAN	1,042.00
	11-3926-260-4110-	-2700-5200-0000-0	S.WOODS	440.00
			Warrant Total	\$6,691.11
555258	R514 02	25024-1 GE	ORGE'S AUTO SUPPLY, INC	
140071	01-8150-450-0000	-8110-4300-0000-0		13.99
140071	01-8150-450-0000	-8110-4300-0000-0		99.20
			Warrant Total	\$113.19
55259	R514 03	38086 MA	NGINI ASSOCIATES INCORPORATED	
140543	40-0000-260-0000-	-8100-5800-0000-0		217.50
			Warrant Total	\$217.50
555260	R514 04	17668 PET	TE'S SPORT SHOP, INC.	
140535		-2700-4300-0000-0		26.41
140535	01-0000-560-1215-			125.48
140535	01-0000-560-1215-			166.32
140535	01-0000-560-1215-			111.81
140535	01-0000-560-1215-			531.17
			Warrant Total	\$961.19
55261	R514 93	35660 LIN	ICOLN EQUIPMENT	
140425	01-0000-450-0000-		COLN EQUI MENT	1,482.52
1 10 123	01 0000 450 0000	-0200-4300-3170-0	Warrant Total	
			Wallant Total	\$1,482.52
55262	R514 94	6630-1 NA	TIONAL TONER AND INK	
140621	01-0000-490-1300-	-1000-4310-1580-0		196.56
140621	01-0000-490-1300-	-1000-4310-1580-0		1,558.00
			Warrant Total	\$1,754.56
55263	R514 98	30000 MA	DERA GLASS & MIRROR CO.	
140074	01-8150-450-0000-	-8110-4300-0000-0		169.29
140074	01-8150-450-0000-	-8110-5630-0000-0		69.71
			Warrant Total	\$239.00
55264	R514 99	95890 IMA	AGE 2000	
		-2700-5650-0000-0	100 2000	1,389.02
140236	() [=()()()() =() >() = [>()() =	-/./()()->()>()-()()()()-()		

Report Date: 06/18/2014

Madera Unified School District

Commercial Warrant Listing

Check/Warr#	Register #	Payee #	Payee Name		
PO #	Account #			Description	Amount
655265	R514	998250-1	ME-N-ED'S PIZ	ZERIA	
140948	01-6010-310	-1200-1000-4310-	-0735-0	883	105.68
140949	01-6010-630	-1200-1000-4310-	-0735-0	18	88.40
140949	01-6010-630	-1200-1000-4310-	-0735-0	952	110.00
141046	01-6010-390	-1200-1000-4310-	-0735-0	874	95.96
141276	01-6010-420	-1200-1000-4310-	-0735-0	761	58.70
141276	01-6010-420	-1200-1000-4310-	-0735-0	612	112.70
141282	01-6010-580	-1200-1000-4310-	-0735-0	811	34.40
141282	01-6010-580	-1200-1000-4310-	-0735-0	680	45.20
141282	01-6010-580	-1200-1000-4310-	-0735-0	960	111.08
141284	01-6010-600	-1200-1000-4310-	-0735-0	676	88.40
141286	01-4124-570	-3200-1000-4310-	-0740-0	994	98.28
141288	01-4124-490	-1300-1000-4310-	-0740-0	204	23.60
				Warrant Total	\$972.40
655266	R514	090042	ROSENBALM R	OCCUEDA	
140496		-0000-8220-4300-		KOCKERI	21.06
140496		-0000-8220-4300-			21.06
140490	01-0000-430	-0000-8220-4300-	-0000-0	Warrant Total	204.12
				warrant rotal	\$225.18
655267	R514	090067-1		CTURAL FINISHES	
140428		-0000-7510-4300-			0.21
140428	01-8150-450	-0000-8110-4300-	0000-0		119.52
				Warrant Total	\$119.73
655268	R514	090898-1	PAPE' KENWOI	RTH	
143783	01-7230-280	-0000-3600-6400-	6930-0		20,326.54
				Warrant Total	\$20,326.54
(552(0	D.51.4	001056	IZ ' Lale D '	6 D 411 G ' Y	,
655269	R514	091856		g & Portable Services, Inc.	400.00
140925	14-0010-260	-0000-8110-5800-	0000-0	NV	400.80
				Warrant Total	\$400.80
655270	R514	092119	Link 3 Integration	n, Inc	
140068	01-8150-450-	-0000-8110-5640-	0000-0		287.50
				Warrant Total	\$287.50
655271	R515	025024-1	GEODGE'S ALIT	CO SLIDDI V. INC	
143516		-7110-1000-4310-		O SUPPLY, INC	096.29
143310	01-9003-410	-/110-1000-4310-	6300-0	Warrant Total	986.38
				warrant Total	\$986.38
655272	R515	026321-1	GRADUATE SE	RVICES, LTD	
144051	01-0595-260-	-0000-7200-4300-	5600-0		49.68
				Warrant Total	\$49.68
655273	R515	031656-1	IONES SCHOOL	L SUPPLY CO, INC.	
143953		-1200-1000-4310-		E SOTTET CO, INC.	158.33
110,00	01 7170 050	1200 1000 1310	0000 0	Warrant Total	\$158.33
		to a c arm n			g130.33
655274	R515	033388		ER TRACTOR COMPANY	
143517	01-9665-410-	-7110-1000-4310-	8360-0		1,998.60
				Warrant Total	\$1,998.60

Report Date: 06/18/2014

Madera Unified School District

Commercial Warrant Listing

Check/Warr#	Register #	Payee #	Payee Name		
PO #	Account #		I	Description	Amount
655275	R515	035481	LIVE LIGHT		
142279	01-0000-490	-1300-1000-431	0-0000-0		50.00
142279	01-0000-490	-1300-1000-431	0-0000-0		196.97
				Warrant Total	\$246.97
655276	R515	036680	MADERA COMMU	NITY HOSPITAL	
142651	01-0000-260	-0000-3900-580			626.40
				Warrant Total	\$626.40
655277	R515	042738-1	NASCO MODESTO		
143110		-1200-1000-4310			104.65
143110		-1200-1000-431			121.64
143293		-1200-1000-4310			25.62
143293	01-3010-310-	-1200-1000-4310	0-4200-3		57.38
143293	01-3010-310-	-1200-1000-4310	0-4200-3		82.62
143293	01-3010-310-	-1200-1000-4310	0-4200-3		156.65
143473	01-3550-490-	-3832-1000-4310	0-0000-0		19.40
143473	01-3550-490	-3832-1000-4310	0-0000-0		25.23
143473	01-3550-490-	-3832-1000-4310	0-0000-0		57.35
143473		-3832-1000-4310			65.08
143473		-3832-1000-4310			160.34
143473		-3832-1000-4310			173.02
143473		-3832-1000-4310			345.38
143473 143473		-3832-1000-4310 -3832-1000-4310			508.54
143473		-3832-1000-4310 -3832-1000-4310			665.78 1,039.71
143473	01-3330-490-	-3832-1000-4310	J-0000-0	Warrant Total	\$3,608.39
(55050	D.51.5	0.454.40	DEDIAL DOLDER	7,	\$3,000.37
655278	R515	047442	PERMA BOUND		206.74
142740	01-3010-440-	-1200-1000-4310	J-4200-3	Warrant Total	386.54
				warrant Total	\$386.54
655279	R515	051058	REAL PROPERTY A	ANALYSTS	
143894	35-9275-660-	-0000-8500-6120	0-0000-0		3,200.00
				Warrant Total	\$3,200.00
655280	R515	919000-3	POCKET NURSE EN	NTERPRISES INC	
143586	01-9665-410-	-7110-1000-4310	0-8710-0		16.50
143586	01-9665-410-	-7110-1000-4310	0-8710-0		270.00
143586	01-9665-410-	-7110-1000-4310	0-8710-0		524.35
				Warrant Total	\$810.85
655281	R515	939890	MADERA UNIFORM	M	
144042	01-0000-560-	-0000-8210-5800	0-0000-0		204.82
				Warrant Total	\$204.82
655282	R515	957310	MID AMERICA BO	OKS	
143121		-1249-2422-4200			353.89
				Warrant Total	\$353.89

Report Date: 06/18/2014

Madera Unified School District

Commercial Warrant Listing

Check/Warr#	Register #	Payee #	Payee Name		
PO #	Account #			Description	Amount
655283	R515	957560	RANDIK		
143930	01-0000-000-	-0000-0000-9320	-0000-0		85.10
143930	01-0000-000-	-0000-0000-9320	-0000-0		765.94
				Warrant Total	\$851.04
655284	R515	090026-3	PRAXAIR DIS	TRIBUTING INC	
143417		-3830-1000-4310			-64.26
143417		-3830-1000-4310			13.18
143417	01-3550-400-	-3830-1000-4310	-0000-0		32.34
143417	01-3550-400-	-3830-1000-4310	-0000-0		60.48
143417	01-3550-400-	-3830-1000-4310	-0000-0		64.26
143417	01-3550-400-	-3830-1000-4310	-0000-0		525.37
				Warrant Total	\$631.37
655285	R515	090091	NILES BIOLO	GICAL	
140979		-1200-1000-4310-		JICAL	134.52
140979	01-0000-290-	-1200-1000-4510	-0000-0	Warrant Total	\$134.52
				warrant Total	\$134.52
655286	R515	090129-1	JOSTENS		
140103	01-0000-570-	-3200-1000-5800-	-0000-0		275.77
				Warrant Total	\$275.77
655287	R515	954910-1	J.W. PEPPER &	z SON, INC	
141401	01-0000-490-	1358-1000-4310-	-0000-0		4.86
141401	01-0000-490-	1358-1000-4310-	-0000-0		283.30
141401	01-0000-490-	1358-1000-4310-	-0000-0		846.45
				Warrant Total	\$1,134.61
655288	R515	990920-1	PATTERSON N	MEDICAL SUPPLY	
143543		3832-1000-4310-			171.22
143543		3832-1000-4310-			596.08
143543		3832-1000-4310-			1,017.41
				Warrant Total	\$1,784.71
655289	R515	090431	MADEDA MIII	NICIDAL COLE COURCE	the contract of
144049		.0000-7200-5800		NICIPAL GOLF COURSE	2 (74.00
144049	01-0393-200-	.0000-7200-3800-	3600-0	Warrant Total	3,674.00
				warrant Total	\$3,674.00
655290	R515	090645-1	N & D SANITA	ATION	
143761	01-0045-490-	1315-4200-5600-	0000-0		30.00
143761		1315-4200-5600-			30.00
143761	01-0045-490-	1315-4200-5600-	0000-0	INVOICE# 101425	160.00
				Warrant Total	\$220.00
655291	R515	897140-1	MARO'S ALTE	RATIONS	
144033	01-4124-400-	1300-1000-5800-	0740-0		3,152.50
				Warrant Total	\$3,152.50
655292	R515	091074	THE PARENT	INSTITUTE	
143093		1200-2495-4300-		INSTITUTE	328.00
143093		1200-2495-4300-			328.00
143093		1200-2495-4300-			937.00
143093		1200-2495-4300-			1,140.00
	22 2010 200			Warrant Total	\$2,733.00
				.,	949,133.00

Report Date: 06/18/2014

Madera Unified School District

Commercial Warrant Listing

Check/Warr#	Register #	Payee #	Payee Name		
PO #	Account #		D	escription	Amoun
655293	R515	091727	Madera Honda Suzuk	i	
143937	01-0000-450	-0000-8200-4400	-0000-0		1,078.9
				Warrant Total	\$1,078.9
655294	R515	092044	Reyburn Middle Scho	ol Track and Field	
144046		-1315-4200-5600			620.0
				Warrant Total	\$620.0
(55205	D.E.1.E.	002122.1	DCM C		
655295 143504	R515	092132-1 -1300-1000-6480	PCM-G		7,520.0
143304	01-9010-200	-1300-1000-0480	-3090-0	Warrant Total	7,529.0
				warrant Total	\$7,529.0
655296	R515	092440	ID Zone		
143727	11-3926-260-	-4110-1000-4400	-0000-0		32.9
143727	11-3926-260-	-4110-1000-4400	-0000-0		81.0
143727	11-3926-260-	-4110-1000-4400	-0000-0		4,091.4
				Warrant Total	\$4,205.4
655297	R515	092467	James G. Palmer App	raisals, Inc.	
143893	35-9275-660-	-0000-8500-6120		and a supplementary business	3,500.00
				Warrant Total	\$3,500.00
655298	R515	000486	Dadriguas Aliaia		
144047		-0004-86	Rodriquez, Alicia		1,000,00
144047	75-7176-200-	-0000-2490-3890	-0000-0	Warrant Total	1,000.00
				warrant rotar	\$1,000.00
655299	R515	092483	Glory Global Solution	S	
144048	01-0000-490-	-1300-1000-5800	-0000-0		81.00
				Warrant Total	\$81.00
655300	R516	003457-1	APPLE COMPUTER	, INC	
143729	01-9010-290-	1200-1000-4485	-5090-0		1,373.52
143732	01-9010-310-	1200-1000-4485	-5090-0		1,373.52
143732	01-9010-310-	1200-1000-4485	-5090-0		7,218.60
143750	01-9010-580-	1200-1000-4485	-5090-0		1,373.52
143750	01-9010-580-	1200-1000-4485	-5090-0		7,218.60
143839	01-0900-260-	1110-2420-4485	-0000-0		119.00
143839	01-0900-260-	1110-2420-4485	-0000-0		1,709.32
143946	01-0900-260-	1110-2420-4485	-0000-0		1,748.52
143946	01-0900-260-	1110-2420-4485	-0000-0		2,560.36
143946	01-0900-260-	1110-2420-4485	-0000-0		2,560.36
143946	01-0900-260-	1110-2420-4485	-0000-0		12,801.80
143994	01-0000-260-	0000-7200-4485	-3010-0		532.92
				Warrant Total	\$40,590.04
655301	R516	005545-1	BARNES & NOBLE		
143649		0001-1000-4200			3,365.82
				Warrant Total	\$3,365.82
(55202	D516	012706	OUTV OF MARKET		4-,5000
655302	R516	013706	CITY OF MADERA		garana sana
144073	01-6010-580-	1200-1000-5800	-0/35-0	Wassan Takal	725.00
				Warrant Total	\$725.00

Report Date: 06/18/2014

Madera Unified School District

Commercial Warrant Listing

Political Pol	Check/Warr#	Register #	Payee #	Payee Name		
143564 30-10150-390-1215-4200-5800-000-0	PO #	Account #			Description	Amount
STATE STA	655303	R516	014892	CONTINENTAL	L ATHLETIC SUPPLY	
Sission	143564	01-0150-390	-1215-4200-5800	-0000-0		1,725.00
14391 01-9910-260-1110-1000-4310-0000-0 143912 01-9900-260-1110-1000-4310-0000-0 143912 01-9900-260-1110-1000-4310-0000-0 143912 01-9900-260-1110-1000-4310-0000-0 143912 01-9900-260-1110-1000-4310-0000-0 143912 01-9900-260-1110-1000-4310-0000-0 143913 01-9000-260-1110-1000-4310-0000-0 143913 01-9000-40-0000-8210-5800-0000-0 140075 01-9000-40-0000-8210-5800-0000-0 140075 01-9000-40-0000-8210-5800-0000-0 140075 01-9000-40-0000-8210-5800-0000-0 140075 01-9000-40-0000-8210-5800-0000-0 140075 01-9000-40-0000-8210-5800-0000-0 140075 01-9000-40-0000-8210-5800-0000-0 140075 01-9000-40-0000-8210-5800-0000-0 140075 01-9000-40-0000-8210-5800-0000-0 140075 01-9000-40-0000-8210-5800-0000-0 140075 01-9000-40-0000-8210-5800-0000-0 140075 01-9000-40-0000-8210-5800-0000-0 140075 01-9000-40-0000-8210-5800-0000-0 140075 01-9000-40-0000-8210-5800-0000-0 140075 01-9000-40-0000-8210-5800-000-0 140075 01-9000-40-0000-8210-5800-000-0 140075 01-9000-40-0000-8210-000-000-4885-0000-0 140075 01-9000-40-0000-8210-8000-000-0 140075 01-9000-40-0000-4210-40-485-0000-0 140075 01-9000-40-0000-2100-4885-0000-0 140075 01-9000-40-0000-2100-4885-0000-0 140075 01-9000-4000-4000-0000-0 140075 01-90000-0000-0 140075 01-90000-00000-0 140075 01-900000000000000000000000000000000000					Warrant Total	\$1,725.00
14391	655304	R516	022383	FLINN SCIENT	IFIC INC.	
143912	143911	01-0910-260	-1110-1000-4310	-0000-0		104.55
143912 01-0900-260-1110-1000-431-0-000-5 1,451,68	143911	01-0910-260	-1110-1000-4310	-0000-0		2,686.01
Note	143912	01-0900-260	-1110-1000-4310	-0000-0		1,369.51
Sissis	143912	01-0900-260	-1110-1000-4310	-0000-0		1,451.66
140675					Warrant Total	\$5,611.73
140675 01-0000-400-000-8210-5800-000-0 187.90 1	655305	R516	914720-1	AMERIPRIDE U	JNIFORM SERVICES	
140675	140675	01-0000-400	-0000-8210-5800	-0000-0		20.00
Note	140675	01-0000-400	-0000-8210-5800	-0000-0		20.00
A	140675	01-0000-400	-0000-8210-5800	-0000-0		187.90
442855 01-3010-560-1200-1000-4485-4250-4 4,082.40 14286 01-0900-520-1100-1400-4485-0000-0 6,060.80 143923 01-0000-260-0000-7700-4385-5050-0 10.96 143941 01-0000-260-0000-7700-4385-5050-0 4,082.40 14398 01-0000-260-0000-7700-4385-5050-0 4,082.40 14398 01-0000-260-0000-7700-4385-5050-0 4,082.40 144078 01-8150-450-0000-8110-5600-000-0 DESMOND 540.00 144078 01-8150-450-0000-8110-5600-000-0 MLK 540.00 144078 01-8150-450-000-8110-5600-000-0 MLK 540.00 144078 01-8150-450-0000-8110-5600-000-0 MLK 540.00 144078 01-900-600-1200-1000-4200-000-0 MRXETING LP. 560.00 144078 01-900-600-1200-1000-4385-0000-0 MRXETING LP. 560.00 144078 01-900-600-1200-1000-4385-0000-0 MRXETING LP. 540.00 143378 01-900-490-1300-1000-4385-0000-0 MRXETING LP. 540.00 143378 01-900-49					Warrant Total	\$227.90
442855 01-3010-560-1200-1000-4485-4250-4 4,082.40 14286 01-0900-520-1100-1400-4485-0000-0 6,060.80 143923 01-0000-260-0000-7700-4385-5050-0 10.96 143941 01-0000-260-0000-7700-4385-5050-0 4,082.40 14398 01-0000-260-0000-7700-4385-5050-0 4,082.40 14398 01-0000-260-0000-7700-4385-5050-0 4,082.40 144078 01-8150-450-0000-8110-5600-000-0 DESMOND 540.00 144078 01-8150-450-0000-8110-5600-000-0 MLK 540.00 144078 01-8150-450-000-8110-5600-000-0 MLK 540.00 144078 01-8150-450-0000-8110-5600-000-0 MLK 540.00 144078 01-900-600-1200-1000-4200-000-0 MRXETING LP. 560.00 144078 01-900-600-1200-1000-4385-0000-0 MRXETING LP. 560.00 144078 01-900-600-1200-1000-4385-0000-0 MRXETING LP. 540.00 143378 01-900-490-1300-1000-4385-0000-0 MRXETING LP. 540.00 143378 01-900-49	655306	R516	934910-1	CDW GOVERN	MENT. INC	
442856 01-0900-520-1200-1000-4485-0000-0 6,793.36 6,793.						4.082.40
143923	142856	01-0900-520	-1200-1000-4485	-0000-0		
143941 01-0000-260-0000-2140-4485-5∪-0 50.13 143989 01-0000-260-0000-7700-4385-5∪-0 50.13 143989 01-0000-260-0000-7700-4385-5∪-0 Warrant Total 50.13 144078 01-8150-450-0000-8110-5600-0000-0 DESMOND 50.144078 01-8150-450-0000-8110-5600-0000-0 MLK 5040.00 144078 01-8150-450-0000-7200-4300-5600-0 MLK 5040.00 144078 01-8059-260-0000-7200-4300-5600-0 MLK 5040.00 144078 01-0595-260-0000-7200-4300-5600-0 MLK 5040.00 144078 01-0595-260-0000-7400-4385-0 MLET SCHOOL SOLUTIONS, INC 143043 01-0900-600-1200-1000-4385-0 MLET SCHOOL SOLUTIONS, INC 143378 01-0900-600-1200-1000-4385-0 MLET SCHOOL SOLUTIONS, INC 143378 01-0900-490-1300-1000-4385-0 MLET SCHOOL SCHOOL SCHOOL SCHOOL SCHOOL SCHOOL SCHOOL SCHOOL SCHOOL	143837	01-0900-260	-1110-2420-4485	-0000-0		6,793.36
143989	143923	01-0000-260-	-0000-7700-4385	-5050-0		109.65
Signature Sig	143941	01-0000-260-	-0000-2140-4485	-6040-0		4,082.40
S55307 R516 961570 BARGAIN PARTY S40.00 144078	143989	01-0000-260-	-0000-7700-4385	-5050-0		50.13
144078					Warrant Total	\$19,718.74
144078	655307	R516	961570	BARGAIN PAR	TY	
SI,080.00	144078	01-8150-450-	-0000-8110-5600	-0000-0	DESMOND	540.00
655308 R516 976260 THE DREAM BOX 144053 01-0595-260-0000-7200-4300-5600-0 S513.20 655309 R516 984860-2 FOLLETT SCHOOL SOLUTIONS, INC. 143043 01-0900-600-1200-1000-4200-0000-0 Warrant Total \$62.47 655310 R516 998620-1 DELL MARKETING L.P. 143378 01-0900-490-1300-1000-4385-0000-0 2,681.89 143378 01-0910-490-1300-1000-4385-0000-0 S49.30 143393 01-0900-260-000-7400-4485-5250-0 Warrant Total \$4,285.05 655311 R516 090127 BAILEY, BARBARA 143449 11-3555-260-4630-1000-5800-0000-0 May 2014 375.00 143449 11-3555-260-4630-1000-5800-0000-0 May 2014 375.00 555312 R516 918030-1 BSK Associates <t< td=""><td>144078</td><td>01-8150-450-</td><td>-0000-8110-5600</td><td>-0000-0</td><td>MLK</td><td>540.00</td></t<>	144078	01-8150-450-	-0000-8110-5600	-0000-0	MLK	540.00
144053 01-0595-260-0000-7200-4300-5600-0 Warrant Total S513.20 143043 01-0900-600-1200-1000-4200-0000-0 62.47 143043 01-0900-600-1200-1000-4200-0000-0 Warrant Total S62.47 143378 01-0900-490-1300-1000-4385-0000-0 2,681.89 143378 01-0910-490-1300-1000-4385-0000-0 549.30 143936 01-0910-490-1300-1000-4385-0000-0 549.30 143936 01-0900-260-0000-7400-4485-5250-0 1,053.86 143936 01-3000-260-0000-7400-4485-5250-0 1,053.86 143449 11-3555-260-4630-1000-5800-0000-0 June 2014 375.00 143449 11-3555-260-4630-1000-5800-0000-0 May 2014 375.00 143449 11-3555-260-4630-1000-5800-0000-0 May 2014 375.00 143449 11-3555-260-4630-1000-5800-0000-0 May 2014 375.00 143449 11-3555-260-4630-1000-5800-0000-0 May 2014 375.00 143449 11-3555-260-4630-1000-5800-0000-0 May 2014 375.00 143449 11-3555-260-4630-1000-5800-0000-0 May 2014 375.00 143449 11-3555-260-4630-1000-5800-0000-0 May 2014 375.00 143449 11-3555-260-4630-1000-5800-0000-0 May 2014 375.00 143449 11-3555-260-4630-1000-5800-0000-0 May 2014 375.00 143449 11-3555-260-4630-1000-5800-0000-0 May 2014 375.00 143449 11-3555-260-4630-1000-5800-0000-0 May 2014 375.00 143449 11-3555-260-4630-1000-5800-0000-0 May 2014 375.00 143449 11-3555-260-4630-1000-5800-0000-0 May 2014 375.00 143449 11-3555-260-4630-1000-5800-0000-0 May 2014 375.00 143449 11-3555-260-4630-1000-5800-0000-0 May 2014 375.00 143449 11-3555-260-4630-1000-5800-0000-0 May 2014 375.00 143449 11-3555-260-4630-1000-5800-0000-0 May 2014 375.00 143449 11-3555-260-4630-1000-5800-0000-0 May 2014 375.00 May 2014					Warrant Total	\$1,080.00
No. No.	655308	R516	976260	THE DREAM B	OX	
655309 R516 984860-2 FOLLETT SCHOOL SOLUTIONS, INC. 143043 01-0900-600-1200-1000-4200-0000-0 62.47 Warrant Total \$62.47 655310 R516 998620-1 DELL MARKETING L.P. 143378 01-0900-490-1300-1000-4385-0000-0 2,681.89 143378 01-0910-490-1300-1000-4385-0000-0 549.30 143936 01-0900-260-0000-7400-4485-5250-0 Warrant Total \$4,285.05 655311 R516 090127 BAILEY, BARBARA 143449 11-3555-260-4630-1000-5800-0000-0 June 2014 375.00 143449 11-3555-260-4630-1000-5800-0000-0 May 2014 375.00 655312 R516 918030-1 BSK Associates Warrant Total \$250 655312 R516 918030-1 BSK Associates 4 4 4 4 4 4 4 4 4 5 5 5 5 5 5 5 5 5 5 5 5 5 5 5 5 5	144053	01-0595-260-	-0000-7200-4300	-5600-0		513.20
143043 01-0900-600-1200-1000-4200-0000-0 Warrant Total 862.47 655310 R516 998620-1 DELL MARKETING L.P. 143378 01-0900-490-1300-1000-4385-0000-0					Warrant Total	\$513.20
143043 01-0900-600-1200-1000-4200-0000-0 Warrant Total 862.47 655310 R516 998620-1 DELL MARKETING L.P. 143378 01-0900-490-1300-1000-4385-0000-0	655309	R516	984860-2	FOLLETT SCHO	OOL SOLUTIONS INC	
Warrant Total \$62.47 655310 R516 998620-1 DELL MARKETING L.P. 143378 01-0900-490-1300-1000-4385-0000-0 2,681.89 143378 01-0910-490-1300-1000-4385-0000-0 549.30 143936 01-0000-260-0000-7400-4485-5250-0 1,053.86 Warrant Total \$4,285.05 655311 R516 090127 BAILEY, BARBARA 143449 11-3555-260-4630-1000-5800-0000-0 June 2014 375.00 143449 11-3555-260-4630-1000-5800-0000-0 May 2014 375.00 143449 11-3555-260-4630-1000-5800-0000-0 May 2014 375.00 655312 R516 918030-1 BSK Associates 141875 25-9125-670-0000-8510-6280-0000-0 82.50					SOL SOLOTIONS, INC.	62.47
655310 R516 998620-1 DELL MARKETING L.P. 143378 01-0900-490-1300-1000-4385-0000-0 2,681.89 143378 01-0910-490-1300-1000-4385-0000-0 549.30 143936 01-0000-260-0000-7400-4485-5250-0 1,053.86 Warrant Total \$4,285.05 655311 R516 090127 BAILEY, BARBARA 143449 11-3555-260-4630-1000-5800-0000-0 June 2014 375.00 143449 11-3555-260-4630-1000-5800-0000-0 May 2014 375.00 Warrant Total \$750.00 655312 R516 918030-1 BSK Associates 141875 25-9125-670-0000-8510-6280-0000-0 82.50	1.00.0	01 03 00 000	1200 1000 1200		Warrant Total	
143378 01-0900-490-1300-1000-4385-0000-0 2,681.89 143378 01-0910-490-1300-1000-4385-0000-0 549.30 143936 01-0000-260-0000-7400-4485-5250-0 1,053.86 Warrant Total \$4,285.05 655311 R516 090127 BAILEY, BARBARA 143449 11-3555-260-4630-1000-5800-0000-0 June 2014 375.00 143449 11-3555-260-4630-1000-5800-0000-0 May 2014 375.00 Warrant Total \$750.00 655312 R516 918030-1 BSK Associates 141875 25-9125-670-0000-8510-6280-0000-0 82.50	655210	D516	008620 1	DELL MADIZET		402.17
143378 01-0910-490-1300-1000-4385-0000-0 143936 01-0000-260-0000-7400-4485-5250-0 Warrant Total \$49.30 1,053.86					ING L.P.	2 (01 00
143936 01-0000-260-0000-7400-4485-5250-0 Warrant Total \$4,285.05 655311 R516 090127 BAILEY, BARBARA 143449 11-3555-260-4630-1000-5800-0000-0 June 2014 375.00 143449 11-3555-260-4630-1000-5800-0000-0 May 2014 375.00 Warrant Total \$750.00 655312 R516 918030-1 BSK Associates 141875 25-9125-670-0000-8510-6280-0000-0 82.50						
Warrant Total \$4,285.05 655311 R516 090127 BAILEY, BARBARA 143449 11-3555-260-4630-1000-5800-0000-0 June 2014 375.00 143449 11-3555-260-4630-1000-5800-0000-0 May 2014 375.00 Warrant Total \$750.00 655312 R516 918030-1 BSK Associates 141875 25-9125-670-0000-8510-6280-0000-0 82.50						
655311 R516 090127 BAILEY, BARBARA 143449 11-3555-260-4630-1000-5800-0000-0 June 2014 375.00 143449 11-3555-260-4630-1000-5800-0000-0 May 2014 375.00 Warrant Total \$750.00 655312 R516 918030-1 BSK Associates 141875 25-9125-670-0000-8510-6280-0000-0 82.50	143730	01-0000-200-	-0000-7-00-4-03-	-5250-0	Warrant Total	
143449 11-3555-260-4630-1000-5800-0000-0 June 2014 375.00 143449 11-3555-260-4630-1000-5800-0000-0 May 2014 375.00 Warrant Total \$750.00 655312 R516 918030-1 BSK Associates 141875 25-9125-670-0000-8510-6280-0000-0 82.50		B #1.5				94,203.03
143449 11-3555-260-4630-1000-5800-0000-0 May 2014 375.00 Warrant Total \$750.00 655312 R516 918030-1 BSK Associates 141875 25-9125-670-0000-8510-6280-0000-0 82.50						
Warrant Total \$750.00 655312 R516 918030-1 BSK Associates 141875 25-9125-670-0000-8510-6280-0000-0 82.50						
655312 R516 918030-1 BSK Associates 141875 25-9125-670-0000-8510-6280-0000-0 82.50	143449	11-3555-260-	4630-1000-3800	-0000-0		
141875 25-9125-670-0000-8510-6280-0000-0 82.50					warrant lotal	\$750.00
		R516	918030-1	BSK Associates		
Warrant Total \$82.50	141875	25-9125-670-	0000-8510-6280-	-0000-0		82.50
					Warrant Total	\$82.50

Report Date: 06/18/2014

Madera Unified School District

Commercial Warrant Listing

Check/Warr#	Register #	Payee #	Payee Name		
PO #	Account #			Description	Amount
655313	R516	990430-1	Bedard Controls	Inc	
144039	01-8150-450	-0000-8110-5800	-0000-0		615.00
				Warrant Total	\$615.00
655314	R516	933810-1	ALLIED STOR	AGE CONTAINERS, INC.	
143899		-1300-1000-4400			2,511.00
				Warrant Total	\$2,511.00
655315	R516	091419-2	CAPSTONE CL	ASSPOOM	
143125		-1200-1000-4310		ZASSKOOM	19.68
143125		-1200-1000-4310			24.05
				Warrant Total	\$43.73
655316	R516	091483-1	CALIEODNIA	IVDDONICS CORD	
143955		-0000-8110-5640		HYDRONICS CORP	2 650 40
143933	14-0010-490	-0000-8110-3040	-0000-0	Warrant Total	3,650.40 \$3,650.40
					\$3,030.40
655317	R516	091603-1		AY BOUND BOOKS INC	
143645	01-0000-560-	-1249-1000-4310	-0000-0	W	214.64
				Warrant Total	\$214.64
655318	R516	092247	Fresno Pump &	Supply Inc.	
144040	01-8150-450-	-0000-8110-5800	-0000-0		921.63
				Warrant Total	\$921.63
655319	R516	092365	Designer Flower	Center	
142742	01-0000-350-	-3300-1000-4310	-0000-0		170.18
				Warrant Total	\$170.18
655320	R516	092419	American Van E	quipment, Inc.	
143450	01-0170-450-	-0000-8110-6500	-6540-0	credit memo	-2,095.60
143450	01-0170-450-	-0000-8110-6500	-6540-0		2,414.90
				Warrant Total	\$319.30
655321	R516	092484	C C Party Produ	ctions	
144052	01-0595-260-	-0000-7200-5600	-		171.00
				Warrant Total	\$171.00
655322	R516	092485	Estes Express Li	nes	
144054		-0000-8200-5800-		213-0282191	1,315.55
				Warrant Total	\$1,315.55
655323	R517	005545-1	DADNIES & NO	DI E	
142086		-0001-1000-4200	BARNES & NO	BLE	76.45
142086		-0001-1000-4200			99.25
1.2000	12 7220 200	1200	0000	Warrant Total	\$175.70
655004	D.51.5	000.000.1	PD F G 1 1 0 0 1 1 1 1		Φ175.70
655324	R517	023699-1	FRESNO OXYO	JEN .	250.11
142029	01-9665-410-	-7110-1000-5800-	-8020-0	Woment Total	370.14
				Warrant Total	\$370.14
655325	R517	914720-1		JNIFORM SERVICES	
140616	01-0000-490-	-0000-8210-5800-	-0000-0		140.83
				Warrant Total	\$140.83

Report Date: 06/18/2014

Madera Unified School District

Commercial Warrant Listing

Check/Warr#	Register #	Payee #	Payee Name		
PO #	Account #			Description	Amount
655326	R517	916950	CENTRAL VALI	LEY PRESORT	
140025	01-0000-260	-0000-7200-5910	-5600-0		1,505.51
140025	01-0000-260	-0000-7200-5910	-5600-0		1,598.29
				Warrant Total	\$3,103.80
655327	R517	930650	BEST TOURS		
140254	01-7230-280	-0000-3600-5865	-6940-0		2,985.00
140254	01-7230-280-	-0000-3600-5865	-6940-0		3,675.00
				Warrant Total	\$6,660.00
655328	R517	934910-1	CDW GOVERNM	MENT, INC	
140604	01-0000-260-	-0000-7700-4300			215.51
140604	01-0000-260-	-0000-7700-4385	-5050-0		29.93
140604	01-0000-260-	-0000-7700-4485	-5050-0		29.93
140604	01-0000-260-	-0000-7700-6485	-5050-0		191.56
				Warrant Total	\$466.93
655329	R517	090043	ALLIED ELECTF	RIC MOTOR SERVICE	
140065	01-8150-450-	-0000-8110-4300	-0000-0		28.35
140065	01-8150-450-	-0000-8110-4300	-0000-0		128.69
140065	01-8150-450-	-0000-8110-4300	-0000-0		178.78
140065	01-8150-450-	-0000-8110-4300	-0000-0		309.26
				Warrant Total	\$645.08
655330	R517	918030-1	BSK Associates		
140066	01-8150-450-	-0000-8110-5800	-0000-0		85.00
140066	01-8150-450-	-0000-8110-5800	-0000-0		89.00
				Warrant Total	\$174.00
655331	R517	953030-1	CONCENTRA M	EDICAL CENTER	
140189		-0000-7390-5890	-6950-0		191.11
				Warrant Total	\$191.11
(55222	D.5.1.7	000002 1	DUGWEGT		
655332 140257	R517	090893-1 -0000-0000-9320	BUSWEST		172.01
140257		-0000-0000-9320			172.01
140237	01-7230-280-	-0000-3000-4300	-0930-0	Warrant Total	141.23 \$313.2 4
			107 1000000 2000	warrant Total	\$313.24
655333	R518	046275-1	PG&E		
		-0000-8200-5520			3,118.05
		-0000-8200-5520			2,671.83
		-0000-8200-5520			4,977.36
		-0000-8200-5520			9,609.79
		-0000-8200-5520			135.79
		-0000-8200-5520 -0000-8200-5520			253.38
		-0000-8200-5520 -0000-8200-5520			24,668.16
		-0000-8200-3320 -0000-8200-5520			2,859.40 2,378.98
		-0000-8200-3320 -0000-8200-5520			2,378.98 1,804.92
		.4110-8200-5520			1,804.92 84.31
		0000-8200-5520			2,808.02
	15 5510-200-	0000 0200-3320	0000	Warrant Total	\$55,369.99
					φυυ,υυ,

Report Date: 06/18/2014

Madera Unified School District

Commercial Warrant Listing

Check/Warr#	Register #	Payee #	Payee Name		
PO #	Account #		1	Description	Amount
655334	R519	149	ROSEMARY G. AN	GELES	
	13-5310-260-	0000-3700-5230-	0000-0		136.64
				Warrant Total	\$136.64
655335	R519	232	LORETTA RENEE	ARTER	
	13-5310-260-	0000-3700-5230-	0000-0		126.89
				Warrant Total	\$126.89
655336	R519	250	BRENDA ATKINS		
	13-5310-260-	0000-3700-5230-	0000-0		133.84
				Warrant Total	\$133.84
655337	R519	430	GLORIA BECK		
	13-5310-260-	0000-3700-5230-			126.00
				Warrant Total	\$126.00
655338	R519	5731	RHODA D. BLACK		
033330		0000-3700-5230-			29.12
				Warrant Total	\$29.12
655339	R519	905	CONNIE CHAMBE	DC	<i>-</i>
033339		903 0000-3700-5230-		K5	143.02
	13 3310 200	0000 5700 5250	0000 0	Warrant Total	\$143.02
655340	R519	7255	MADIA CHADALLI	DE CODMED	41.002
055540		7255 0000-3700-5230-	MARIA GUADALU	PE CORNIER	112.56
	13-3310-200-	0000-3700-3230-	0000-0	Warrant Total	\$112.56
655241	D.510	1206	MARHANTERANI		\$112.50
655341	R519	1206 0000-3700-5230-	MARILYN F DAVI		176.06
	13-3310-200-0	0000-3700-3230-	0000-0	Warrant Total	176.96 \$176.96
				Waltant Islai	\$170.90
655342	R519	1298	TERESA DELEIJA		404.00
	13-5310-260-0	0000-3700-5230-	0000-0	Warrant Total	194.88
				warrant Iotai	\$194.88
655343	R519	1715	VIVIAN FRANCO		
	13-5310-260-0	0000-3700-5230-	0000-0	Warrant Table	77.24
				Warrant Total	\$77.24
655344	R519	1848	DORA A GARCIA		
	13-5310-260-0	0000-3700-5230-0	0000-0		132.16
				Warrant Total	\$132.16
655345	R519	9054	IRMA GURROLA		
	13-5310-260-0	0000-3700-5230-0	0000-0		53.76
				Warrant Total	\$53.76
655346	R519	2627	ROSEMARY JIMEI	NEZ	
	13-5310-260-0	0000-3700-5230-0	0000-0		56.67
				Warrant Total	\$56.67
655347	R519	2728	JESSICA E KELLEY	7	
	13-5310-260-0	0000-3700-5230-0	0000-0		24.61
				Warrant Total	\$24.61

Report Date: 06/18/2014

Madera Unified School District

Commercial Warrant Listing

Check/Warr#	Register #	Payee #	Payee Name		
PO #	Account #		1	Description	Amount
655348	R519	8415	LYNN MARLENE I	KELLEY	
	13-5310-260-	-0000-3700-5230	-0000-0		323.12
				Warrant Total	\$323.12
655349	R519	2760	SHARON KEIKO K	IMURA	
	13-5310-260-	0000-3700-5230	-0000-0		49.28
	13-5310-260-	0203-3700-4700	-0000-0		173.93
				Warrant Total	\$223.21
655350	R519	9062	MARIA FLORES		
	13-5310-260-	0000-3700-5230			19.09
				Warrant Total	\$19.09
655351	R519	7152	MARICELA MORE	ENO	
033331		0000-3700-5230			61.60
				Warrant Total	\$61.60
655352	R519	8151	NORMA L LOPEZ		
033332		0000-3700-5230			28.56
	13-3310-200-	0000-3700-3230	-0000-0	Warrant Total	\$28.56
(550 50	D 510	00.56		· · · · · · · · · · · · · · · · · · ·	\$20.50
655353	R519	8056	FRANCISCO V MA	GOS	11.00
	13-3310-260-	0000-3700-5230-	-0000-0	Warrant Total	11.20
					\$11.20
655354	R519	8172	MARIA L MEDINA		
	13-5310-260-	0000-3700-5230-	-0000-0	W	88.48
				Warrant Total	\$88.48
655355	R519	3530	MARSHA MOMAR	XY	
	13-5310-260-	0000-3700-5230-	-0000-0		17.92
				Warrant Total	\$17.92
655356	R519	3831	ISABEL ORNELAS	}	
	13-5310-260-0	0000-3700-5230-	-0000-0		81.64
				Warrant Total	\$81.64
655357	R519	7850	KIMBERLY S. PED	ROZA	
	13-5310-260-0	0000-3700-5230-	-0000-0		15.68
				Warrant Total	\$15.68
655358	R519	4001	SANDRA PEREZ		
	13-5310-260-0	0000-3700-5230-	-0000-0		52.08
				Warrant Total	\$52.08
655359	R519	4093	LYNDA POWELL		
033337		0000-3700-5230-			115.92
				Warrant Total	\$115.92
655260	D510	1212	MADCADITA DIV		4227
655360	R519	4342 0000-3700-5230-	MARGARITA RIVI	EKA	10.20
	13-3310-200-0	0000-3700-3230-	-0000-0	Warrant Total	12.32 \$12.32
2000		2000			\$12.52
655361	R519	4576	KIMBERLY RUSSI	ELL	\$160 BW
	13-5310-260-0	0000-3700-5230-	.0000-0	Wannant Tatal	44.68
				Warrant Total	\$44.68

2014

Report Date: 06/18/2014

Madera Unified School District

Page 18 of 19

Commercial Warrant Listing

Check/Warr#	Register #	Payee #	Payee Name		
PO #	Account #		I	Description	Amount
655362	R519	4415	ARLENE SAUCED	A	
	13-5310-260-	-0000-3700-5230	-0000-0		419.66
				Warrant Total	\$419.66
655363	R519	5264	BLANCA ESTELLA	ULTRERAS	
	13-5310-260-	-0000-3700-5230	-0000-0		43.68
				Warrant Total	\$43.68
655364	R519	5565	MICHAEL WILLIA	MS	
	13-5310-260-	-0000-3700-5230	-0000-0		174.72
				Warrant Total	\$174.72
655365	R519	9638	SUZANA JAUREG	П	
033303		-0000-3700-5230			83.72
	10 0010 200	2000 2,00 2220		Warrant Total	\$83.72
655266	D.510	4446	WATER A DODDIE	VID7	4001/2
655366	R519	4445 -0000-3700-5230	KATHY A. RODRIC	JUEZ	24.09
	13-3310-200-	-0000-3700-3230	-0000-0	Warrant Total	24.08 \$24.08
					\$24.08
655367	R519	10386	BRANDIE RODIRO	BUEZ	
	13-5310-260-	-0000-3700-5230	-0000-0		14.33
				Warrant Total	\$14.33
655368	R519	10409	MICHAEL DOUGLA	AS WALL	
	13-5310-260-	-0000-3700-5230	-0000-0		11.76
				Warrant Total	\$11.76
655369	R520	053414	EARTH GRAINS		
140360	13-5310-260-	-0000-3700-4705	-0000-0		18,515.24
				Warrant Total	\$18,515.24
655370	R520	054060	SCHOETTLER GEN	ERAL TIRE	
144083		-0000-8110-5640			363.39
				Warrant Total	\$363.39
655371	R520	890180	CULLIGAN BOTTL	ED WATER	
140346		-0000-3700-5650			150.12
				Warrant Total	\$150.12

2014

Report Date: 06/18/2014

Madera Unified School District

Page 19 of 19

\$360,219.11

Commercial Warrant Listing

For Warrants Dated 06/18/2014 to 06/18/2014

Check/Warr#	Register #	Payee #	Payee Name	1				
PO #	Account #			Description	Amount			
655372	R520	091625	Ruckstell Californ					
144082	13-5310-260	-0000-8110-5640	00-8110-5640-0000-0					
				Warrant Total	\$53.57			
				District Totals 190 Warrants for	\$360,219.11			
				Fund Totals	Amount			
				01 - General Fund	\$313,534.53			
				11 - Adult Education	\$5,479.72			
				12 - Child Development	\$3,871.52			
				13 - Cafeteria	\$25,282.14			
				14 - Deferred Maintenance	\$4,051.20			
				25 - Capital Fac/Developer Fees	\$82.50			
				35 - County School Facilities Fund	\$6,700.00			
				40 - Special Reserve - Cap Outlay	\$217.50			
				73 - Foundation Trust-Scholarship	\$1,000.00			

Total

COMMERCIAL PAYMENT ORDER

TO THE

COUNTY SUPERINTENDENT OF SCHOOLS

AND

COUNTY AUDITOR OF MADERA COUNTY, CALIFORNIA

SUBMITTED BY: MADERA UNIFIED SCHOOL DISTRICT

CHECK DATE: BOARD DATE: 6/25/2014 7/22/2014

REGISTER NUMBERS IN REQUEST:

R: 494, 521, 522, 523

R: 524, 525, 527, 528

R: 529, 530, 531, 532

TOTAL	DECLIECTE	DV ELINID	EOD	PAYMENT:
IUII AL	KEUUESIS	BYFUND	FU /K	PAYIVIENT

TOTAL REQUESTS BY FUND FOR PAYMENT:				IT:					TOTA	ALS BY FUNDS:
83500	01 GENERAL FUND	<u>494</u>	-	\$	64.00		•			
		<u>521</u>	-	\$	54,985.24		-			
		522	-	\$	102,294.97	-	-			
		<u>523</u>	-	\$	65,771.57		-			
		<u>524</u>	-	\$	82,763.95					
		<u>525</u>	-	\$	8,621.00	-				
		<u>527</u>	-	\$	223,050.37	1-	-			
		<u>528</u>	-	\$	90,019.69	₹-				
		<u>529</u>	-	\$	33,838.32	*	•			
		<u>530</u>	-	\$	4,968.52					
		<u>531</u>	-	\$	575.51					
			-			•				
			-			•	•			
	Cancelled Warrant 654867		-	Ф	(700,00)	-	•		\$	666 252 14
92510	11 ADULT ED	522		\$ \$	(700.00) 1,086.48				Ф	666,253.14
03310	II ADOLI ED	<u>522</u>	-			,-				
		<u>523</u>	-	\$ \$	182.68	-	•			
1		<u>525</u> <u>528</u>	-	э \$	632.78 529.13					
		532	-	э \$	235.75	-				
		332	-	Ф	233.73	-				
			-			-	•		\$	2 666 92
92550	12 CHILD DEVELOPMENT	F22		\$	3,733.78	F27	ф.	2,943.84	Φ	2,666.82
03330	12 CHILD DEVELOPMENT	<u>523</u>	-			<u>527</u> -	7			
		524 525	-	\$	402.47 15.12	<u>528</u> -	-	45.06 81.25	ď	7 221 52
02540	13 CAFETERIA		_	\$		<u>530</u> -	\$	81.25	\$	7,221.52
03340	13 CAFETERIA	<u>528</u>	-	\$	2,418.72	-				
		<u>530</u>	-	\$	943.12	-			d.	2 2/1 04
92560	14 DEFERRED MAINT.	522		Ф	1,837.48				\$	3,361.84
83360	14 DEFERRED MAINT.	<u>522</u> 527	-	\$ \$	46,875.00	-			\$	10 712 10
92690	15 PUPIL TRANS. EQUIP.	327	-	Ψ	40,873.00	-			Ф	48,712.48
03000	13 FOFTE TRANS. EQUIF.		-						ď	
92500	17 CTONE CCLIOLA DCLIID					-			\$	-
	17 STONE SCHOLARSHIP		-			_			Ф	
	TRUST				***************************************			***************************************	\$	
83530	25 DEVELOPER FEES		-			-				
			-			-				
			-			-				
			-			-				
			_			_				
			=			-				
			-			_				
			_			-			\$	
L									Ψ	

COMMERCIAL PAYMENT ORDER TO THE

COUNTY SUPERINTENDENT OF SCHOOLS AND

COUNTY AUDITOR OF MADERA COUNTY, CALIFORNIA

00.000	a price i mare i mare	***************************************			
83630	26 PRISON MITIGATION	-	-		
02620	20 CTATE COLLOOL BLDC	-	-	\$	-
83620	30 STATE SCHOOL BLDG.	¥	-		
	LEASE PURCHASE	_	_	\$	
92600	21 DEELIDDICLIMENT				
83600	31 REFURBISHMENT	-	-	, c	
02670	22 DOOF DEDI A CEMENTE	-		\$	
83670	32 ROOF REPLACEMENT	-	-		
				\$	
83730	35 SCHOOL FACILITIES	=	-		
			-	\$	
83610	40 SPECIAL RESERVE	<u>524</u> - \$	6,625.00 -		
		_	_	\$	6,625.00
83660	41 BUILDING FUND	=	-		
			_:	\$	-
83690	42 AG FARM BLDG. FUND	-	-		
			-	\$	-
83650	43 C.O.P. PROCEEDS	-	-		
	SPECIAL RESERVE	-	_	\$	-
83710	49 REDEVELOPMENT	=	-		
	SPECIAL RESERVE	-	-	\$	-
88510	53 STATE SCHOOL LOAN	-	, -		
	REPAY	-	H	\$	-
88610	54 LEASE PURCHASE	-	-		
			<u>√</u>	\$	-
83640	56 C.O.P. DEBT SERVICE	-	-		
		-	_	\$	-
83580	67 INSURANCE RESERVE	-	-		
		H	-	\$.=.
83570	73 TRUST FUND	-	-		
		-	-	\$:-
83520	74 ATHLETIC FUND		-		
		-	i 	\$	-
			GRAND TOTAL:	\$	734,840.80
OF MA	DERA COUNTY ARE HEREBY A DLS COMMERCIAL REVOLVING	AUTHORIZED TO T G FUND (E.C. 21110	SUPERINTENDENT OF SCHOOLS FRANSFER THE ABOVE LISTED F D). THEY ARE FURTHER AUTHOR OOL DISTRICT AS PER ATTACHE	UNDS TO THE IZED TO DRA'	

APPROVED BY:	DATE:
TERI BRADSHAW, DIRECTOR OF FISCAL SVCS	
PAYMENT ORDER PREPARED BY: Carolyn M. Za	ragosa (ACCOUNTS PAYABLE)
**************************************	5 USE ONLY************************************
WARRANT NUMBERS FROM:	TO:

Report Date: 06/25/2014

Madera Unified School District

Commercial Warrant Listing

PO	Check/Warr#	Register #	Payee #	Payee Name	D	1
01-0610-260-1200-0000-8699-6260-0 Warrant Total	PO #				Description	Amoui
Second S	656016					74.0
140031		01-0610-260	-1200-0000-8699	0-6260-0		64.0
140031					Warrant Total	\$64.0
140025	656017	R521	024752	GENERAL BUII	LDERS SUPPLY CO.	
140070	140031	01-0000-470	-0000-8210-4300)-0000-0		13.0
140299	140055	01-0000-440	-0000-8210-4300	0-0000-0		73.0
140414	140070	01-8150-450	-0000-8110-4300	0-0000-0		2,341.9
140593	140269	01-7230-280	0-0000-3600-4300)-6930-0		72.8
140600	140414	01-0000-400	0-0000-8210-4300	0-0000-0		41.3
140657	140593	01-0000-490	0-0000-8210-4300	0-0000-0		102.7
140690 01-0000-380-0000-8210-4300-0000-0 140730 01-0025-490-1305-1000-4300-00000-0 141984 01-0000-290-0000-8210-4300-0000-0 141179 01-0000-400-1345-1000-4310-2140-0 141163 01-0000-520-0000-8210-4300-0000-0 Warrant Total 656018 R521 025024-1 GEORGE'S AUTO SUPPLY, INC 140270 01-7230-000-0000-0000-9320-0000-0 140270 01-7230-280-0000-3600-4300-6930-0 Warrant Total 656019 R521 029179 THE HORN SHOP 143984 01-0000-260-1155-2100-4300-6250-0 Warrant Total 656020 R521 047550 PETERS BROS. NURSERY 140734 01-0025-490-1305-1000-4300-0000-0 140734 01-0025-490-1305-1000-4300-0000-0 140734 01-0025-490-1305-1000-4300-0000-0 140734 01-0025-490-1305-1000-4300-0000-0 140734 01-0025-490-1305-1000-4300-0000-0 140734 01-0025-490-1305-1000-4300-0000-0 140734 01-0025-490-1305-1000-4300-0000-0 143766 01-0000-400-1300-2700-4300-0000-0 143766 01-0000-400-1300-2700-4300-0000-0 143766 01-0000-400-1300-2700-4300-0000-0 143766 01-0000-400-1300-2700-4300-0000-0 143766 01-0000-400-1300-2700-4300-0000-0 143766 01-0000-400-1300-2700-4300-0000-0 143766 01-0000-400-1300-2700-4300-0000-0 143766 01-0000-400-1300-2700-4300-0000-0 143766 01-0000-400-1300-2700-4300-0000-0 143766 01-0000-400-1300-2500-4300-0000-0 143766 01-0000-400-1300-2500-4300-0000-0 143766 01-0000-400-1300-2500-4300-0000-0 143766 01-0000-400-1300-2500-4300-0000-0 143766 01-0000-400-1300-2500-4300-0000-0 143766 01-0000-400-1300-2500-4300-0000-0 143766 01-0000-400-1300-2500-4300-0000-0 143766 01-0000-400-1300-2500-4300-0000-0 143766 01-0000-400-1300-2500-4300-0000-0 143766 01-0000-400-1300-2500-4300-0000-0 143766 01-0000-400-1300-2500-4300-0000-0 143766 01-0000-400-1300-2500-0 143985 01-1100-260-1255-1000-4310-6250-0 143985 01-1100-260-1255-1000-4310-6250-0 143985 01-1100-260-1255-1000-4310-6250-0 143985 01-1100-260-1255-1000-4310-6250-0	140600	01-0000-320	0-0000-8210-4300	0-0000-0		25.2
140730	140657	01-0000-600	0-0000-8210-4300	0-0000-0		109.9
140984	140690	01-0000-380	0-0000-8210-4300	0-0000-0		144.8
141179	140730	01-0025-490	-1305-1000-4300	0-0000-0		92.9
141663	140984	01-0000-290	0-0000-8210-4300	0-0000-0		12.9
Section Sect	141179	01-0000-400	-1345-1000-4310)-2140-0		41.4
R521	141663	01-0000-520	0-0000-8210-4300)-0000-0		116.2
140270					Warrant Total	\$3,188.3
140270 01-7230-280-0000-3600-4300-6930-0 Warrant Total 556019 R521 029179 THE HORN SHOP 143984 01-0000-260-1155-2100-4300-6250-0 143984 01-0000-260-1155-2100-4300-6250-0 Warrant Total 556020 R521 047550 PETERS BROS. NURSERY 140734 01-0025-490-1305-1000-4300-0000-0 140734 01-0025-490-1305-1000-4300-0000-0 140734 01-0025-490-1305-1000-4300-0000-0 140734 01-0025-490-1305-1000-4300-0000-0 140734 01-0025-490-1305-1000-4300-0000-0 143766 01-0000-400-1300-2700-4300-0000-0 143766 01-0000-400-1300-2700-4300-0000-0 Warrant Total 556021 R521 047668 PETE'S SPORT SHOP, INC. 141096 01-0000-390-1215-2700-4300-0000-0 Warrant Total 556022 R521 901890-1 GOTTSCHALK MUSIC CENTER 140905 01-1100-260-1255-1000-4310-6250-0 Warrant Total	556018	R521	025024-1	GEORGE'S AUT	TO SUPPLY, INC	
Warrant Total	140270	01-7230-000	0-0000-0000-9320	0-0000-0		746.9
143984	140270	01-7230-280	-0000-3600-4300)-6930-0		24.6
143984 01-0000-260-1155-2100-4300-6250-0 143984 01-0000-260-1155-2100-4300-6250-0 Warrant Total 656020 R521 047550 PETERS BROS. NURSERY 140734 01-0025-490-1305-1000-4300-0000-0 140734 01-0025-490-1305-1000-4300-0000-0 140734 01-0025-490-1305-1000-4300-0000-0 140734 01-0025-490-1305-1000-4300-0000-0 140734 01-0025-490-1305-1000-4300-0000-0 143766 01-0000-400-1300-2700-4300-0000-0 143766 01-0000-400-1300-2700-4300-0000-0 Warrant Total 656021 R521 047668 PETE'S SPORT SHOP, INC. 141096 01-0000-390-1215-2700-4300-0000-0 Warrant Total 656022 R521 901890-1 GOTTSCHALK MUSIC CENTER 140905 01-1100-260-1255-1000-4310-6250-0 Warrant Total					Warrant Total	\$771.6
143984 01-0000-260-1155-2100-4300-6250-0 143984 01-0000-260-1155-2100-4300-6250-0 Warrant Total 656020 R521 047550 PETERS BROS. NURSERY 140734 01-0025-490-1305-1000-4300-0000-0 140734 01-0025-490-1305-1000-4300-0000-0 140734 01-0025-490-1305-1000-4300-0000-0 140734 01-0025-490-1305-1000-4300-0000-0 140734 01-0025-490-1305-1000-4300-0000-0 143766 01-0000-400-1300-2700-4300-0000-0 143766 01-0000-400-1300-2700-4300-0000-0 Warrant Total 656021 R521 047668 PETE'S SPORT SHOP, INC. 141096 01-0000-390-1215-2700-4300-0000-0 Warrant Total 656022 R521 901890-1 GOTTSCHALK MUSIC CENTER 140905 01-1100-260-1255-1000-4310-6250-0 Warrant Total	656010	R 521	029179	THE HORN SHO)P	
143984 01-0000-260-1155-2100-4300-6250-0 Warrant Total 656020 R521 047550 PETERS BROS. NURSERY 140734 01-0025-490-1305-1000-4300-0000-0 140734 01-0025-490-1305-1000-4300-0000-0 140734 01-0025-490-1305-1000-4300-0000-0 140734 01-0025-490-1305-1000-4300-0000-0 143766 01-0000-400-1300-2700-4300-0000-0 143766 01-0000-400-1300-2700-4300-0000-0 Warrant Total 656021 R521 047668 PETE'S SPORT SHOP, INC. 141096 01-0000-390-1215-2700-4300-0000-0 Warrant Total 656022 R521 901890-1 GOTTSCHALK MUSIC CENTER 140905 01-1100-260-1255-4100-5640-6250-0 143985 01-1100-260-1255-1000-4310-6250-0 Warrant Total						1,113.0
Warrant Total						1,836.0
140734	113701	01 0000 200	1100 2100 1000	, 025 0	Warrant Total	\$2,949.0
140734	(5(020	D.5.2.1	047550	DETERS DROS	NILIDEEDV	
140734					NORSERT	24.7
140734 01-0025-490-1305-1000-4300-0000-0 140734 01-0025-490-1305-1000-4300-0000-0 143766 01-0000-400-1300-2700-4300-0000-0 143766 01-0000-400-1300-2700-4300-0000-0 Warrant Total 656021 R521 047668 PETE'S SPORT SHOP, INC. 141096 01-0000-390-1215-2700-4300-0000-0 Warrant Total 656022 R521 901890-1 GOTTSCHALK MUSIC CENTER 140905 01-1100-260-1255-4100-5640-6250-0 143985 01-1100-260-1255-1000-4310-6250-0 Warrant Total						54.0
140734 01-0025-490-1305-1000-4300-0000-0 143766 01-0000-400-1300-2700-4300-0000-0 143766 01-0000-400-1300-2700-4300-0000-0 Warrant Total 656021 R521 047668 PETE'S SPORT SHOP, INC. 141096 01-0000-390-1215-2700-4300-0000-0 Warrant Total 656022 R521 901890-1 GOTTSCHALK MUSIC CENTER 140905 01-1100-260-1255-4100-5640-6250-0 143985 01-1100-260-1255-1000-4310-6250-0 Warrant Total						54.0
143766 01-0000-400-1300-2700-4300-0000-0 143766 01-0000-400-1300-2700-4300-0000-0 Warrant Total 656021 R521 047668 PETE'S SPORT SHOP, INC. 141096 01-0000-390-1215-2700-4300-0000-0 Warrant Total 656022 R521 901890-1 GOTTSCHALK MUSIC CENTER 140905 01-1100-260-1255-4100-5640-6250-0 143985 01-1100-260-1255-1000-4310-6250-0 Warrant Total						320.6
143766 01-0000-400-1300-2700-4300-0000-0 Warrant Total 656021 R521 047668 PETE'S SPORT SHOP, INC. 141096 01-0000-390-1215-2700-4300-0000-0 Warrant Total 656022 R521 901890-1 GOTTSCHALK MUSIC CENTER 140905 01-1100-260-1255-4100-5640-6250-0 143985 01-1100-260-1255-1000-4310-6250-0 Warrant Total						29.1
Warrant Total R521 047668 PETE'S SPORT SHOP, INC. 141096 01-0000-390-1215-2700-4300-0000-0 Warrant Total 656022 R521 901890-1 GOTTSCHALK MUSIC CENTER 140905 01-1100-260-1255-4100-5640-6250-0 143985 01-1100-260-1255-1000-4310-6250-0 Warrant Total						160.3
656021 R521 047668 PETE'S SPORT SHOP, INC. 141096 01-0000-390-1215-2700-4300-0000-0 Warrant Total 656022 R521 901890-1 GOTTSCHALK MUSIC CENTER 140905 01-1100-260-1255-4100-5640-6250-0 143985 01-1100-260-1255-1000-4310-6250-0 Warrant Total	143700	01-0000-400	7-1300-2700-4300	J-0000-0	Warrant Total	\$642.9
141096 01-0000-390-1215-2700-4300-0000-0 Warrant Total 656022 R521 901890-1 GOTTSCHALK MUSIC CENTER 140905 01-1100-260-1255-4100-5640-6250-0 143985 01-1100-260-1255-1000-4310-6250-0 Warrant Total						Ψ0-12>
Warrant Total 656022 R521 901890-1 GOTTSCHALK MUSIC CENTER 140905 01-1100-260-1255-4100-5640-6250-0 143985 01-1100-260-1255-1000-4310-6250-0 Warrant Total					SHOP, INC.	
656022 R521 901890-1 GOTTSCHALK MUSIC CENTER 140905 01-1100-260-1255-4100-5640-6250-0 143985 01-1100-260-1255-1000-4310-6250-0 Warrant Total	141096	01-0000-390	0-1215-2700-4300)-0000-0		7,364.2
140905 01-1100-260-1255-4100-5640-6250-0 143985 01-1100-260-1255-1000-4310-6250-0 Warrant Total					Warrant Total	\$7,364.2
143985 01-1100-260-1255-1000-4310-6250-0 Warrant Total	656022	R521	901890-1	GOTTSCHALK	MUSIC CENTER	
Warrant Total	140905	01-1100-260	-1255-4100-5640)-6250-0		830.0
	143985	01-1100-260	-1255-1000-4310)-6250-0		8,797.3
656023 R521 910280 HOLIDAY'S AUTO SPECIALTIES, INC.					Warrant Total	\$9,627.4
JUULJ KJ21 FIUZOU HOLIDAT S AUTU SFECIALITES, INC.	556023	P 521	010280	HOLIDAVIS AT	ITO SPECIAL TIES INC	
140274 01-7230-280-0000-3600-5640-6930-0					TO 51 ECIALTIES, INC.	450.0
						1,237.8
140274 01-7230-280-0000-3600-5640-6930-0 Warrant Total	140274	01-7230-280	J-0000-3000-3640	J-073U-U	Warrent Total	\$1,687.8

Report Date: 06/25/2014

Madera Unified School District

Commercial Warrant Listing

Check/Warr# PO#	Register # Account #	Payee #	Payee Name	Description	Amount
656024	R521	910590	INA BIND	Description	
140047		0000-7550-4300-5			1,493.00
140047	01-0000-200-	0000 7550 1500 2	7700 0	Warrant Total	\$1,493.00
		0.10.00	GOLDENIE GU	E CHAPTED DIG	
656025	R521	913750		E CHARTER, INC.	1 000 00
140272		0000-3600-5865-6			1,089.00 2,096.00
140272		0000-3600-5865-6			3,672.00
140272	01-7230-280-	.0000-3600-5865-6	1940-0	Warrant Total	\$6,857.00
					00,007100
656026	R521	935280		ALTHCARE SERVICES	
141249	01-5640-260-	0000-3140-5800-0	0000-3		4,187.14
				Warrant Total	\$4,187.14
656027	R521	989550-1	GIBBS INTERNA	ATIONAL TRUCKS, INC	
140271	01-7230-000-	-0000-0000-9320-0	0000-0		69.82
140271	01-7230-000-	0000-0000-9320-0	0000-0		156.52
				Warrant Total	\$226.34
(5(020	D.521	090020-1	LAWSON PROD	LICTS	
656028	R521	.0000-3600-4340-6		00015	108.35
140278		·0000-3600-4340-6			343.40
140278	01-7230-280-	.0000-3000-4340-0) 930-0	Warrant Total	\$451.75
				Wallalit 10tal	9431.73
656029	R521	090021	LEE'S SERVICE		
143219	01-7230-280-	0000-3600-4343-6	5930-0		5,660.17
				Warrant Total	\$5,660.17
656030	R521	090026-3	PRAXAIR DISTI	RIBUTING INC	
142027	01-9665-410-	7110-1000-4310-8	3020-0	CREDIT	-62.10
142027	01-9665-410-	7110-1000-4310-8	3020-0		62.10
142027	01-9665-410-	7110-1000-4310-8	3020-0		5,654.04
				Warrant Total	\$5,654.04
656031	R521	090080-2	LID CLIDDI V WA	TERWORKS, LTD	
144005		·0000-8500-6200-0		TERWORKS, LID	462.40
144003	01-9310-400-	-0000-8300-0200-0	0000-0	Warrant Total	\$462.40
				Wallant I Otal	3402.40
656032	R521	090310	Monoprice, Inc.		
140612	01-0000-260-	0000-7700-4485-5	5050-0		248.35
				Warrant Total	\$248.35
656033	R521	029920	INGRAHAM TR	OPHIES	
144072	01-0045-490-	1315-4200-5800-0	0000-0		24.72
144072	01-0045-490-	1315-4200-5800-0	0000-0		52.26
144072	01-0045-490-	1315-4200-5800-0	0000-0		82.62
144072	01-0045-490-	1315-4200-5800-0	0000-0		84.78
144072	01-0045-490-	-1315-4200-5800-0	0000-0		110.85
144072	01-0045-490-	-1315-4200-5800-0	0000-0		123.54
144072		-1315-4200-5800-0			123.63
144072		-1315-4200-5800-0			138.93
144072	01-0045-490-	-1315-4200-5800-0	0000-0		206.98
144072	01-0045-490-	-1315-4200-5800-0	0000-0		438.49
				Warrant Total	\$1,386.80

Page 3 of 22

Fiscal Year: 2014

Report Date: 06/25/2014

Madera Unified School District

Commercial Warrant Listing

Check/Warr#	Register #	Payee #	Payee Name		1
PO#	Account #			Description	Amoun
656034	R521	091112-1	RAY MORGAN	COMPANY	COC O
140051	01-0000-260	-0000-7550-4300-	5700-0		686.8
				Warrant Total	\$686.8
656035	R521	092002-1	PRUDENTIAL	OVERALL SUPPLY	
140291	01-7230-280	-0000-3600-5800-	6930-0		208.0
140291	01-7230-280	-0000-3600-5800-	6930-0		208.0
				Warrant Total	\$416.0
656036	R521	092119	Link 3 Integration	on. Inc	
140068		-0000-8110-4300-	-		133.9
140068		-0000-8110-5640-			115.0
140068		-0000-8110-5640-			157.5
140068		-0000-8110-5640-			617.5
				Warrant Total	\$1,023.9
(2.0027	D 522	02/07/ 1	CDADICED		
656037	R522	026076-1	GRAINGER		941.3
144064	01-8150-450	-0000-8110-4400	-0000-0	Warrant Total	\$941.3
				warrant 10tai	\$241.3
656038	R522	026321-1	GRADUATE SI	ERVICES, LTD	
144150	01-0000-490	-1300-1000-4310-	-0000-0		30.9
				Warrant Total	\$30.9
656039	R522	029605	IDEAL SAW W	ORKS	
142984	01-3550-400	-3830-1000-4400-	-0000-0		4,967.4
				Warrant Total	\$4,967.4
656040	R522	036652	MADERA CLE	ANERS AND LAUNDRY	
142099		0-3832-1000-5800-		THE DESCRIPTION OF THE PROPERTY OF THE PROPERT	210.0
112077	01 0000 150	2002 1000 2000		Warrant Total	\$210.0
656041	R522	037775	MADERA TRIE		5040
144077		0-0000-3900-5870		RAN IN MADERA TRIBUNE	504.0
144077		0-0000-3900-5870		CUST#a0103004-000	630.0
144146		0-8100-5000-5870-		CLICT#20104207 000	64.00
144146	01-0620-490)-8100-5000-5870 ₁	-0000-0	CUST#20104207-000 Warrant Total	64.00
				warrant 10tai	\$1,262.0
656042	R522	047226	PECKS PRINTI	ERY	
140149	11-0010-260	-4110-2700-5800	-0000-0		19.4
140149	11-0010-260	-4110-2700-5800	-0000-0		221.4
140149	11-0010-260	0-4110-2700-5800	-0000-0		845.6
				Warrant Total	\$1,086.4
656043	R522	910434	MADERA POL	ICE DEPARTMENT	
144117	01-0000-400	-1300-2700-5800	-0000-0	REGISTRATION RENEWAL	50.0
144117	01-0000-400	-1300-2700-5800	-0000-0		100.0
144156	01-0000-490	0-1300-1000-5800	-0000-0		100.0
				Warrant Total	\$250.0
656044	R522	090070-2	MWE		
		0-3824-1000-4400			2,430.3
143538	() [=]]](]=4 7()	J-3624-1000-4400	-0000-0		2.4 10. 1

Report Date: 06/25/2014

Madera Unified School District

Commercial Warrant Listing

Check/Warr#	Register #	Payee #	Payee Name		
PO#	Account #			Description	Amoun
656045	R522	090213-1	GTM SPORTSWEA	IR.	
143976	01-0000-390-	-1215-4200-5800	-0000-0		259.20
				Warrant Total	\$259.20
656046	R522	949570-1	LEGO EDUCATIO	N	
143672		-1285-1000-4310	-6560-0		5,170.9
143672	01-0900-260-	-1285-1000-4310	-6560-0		6,311.93
143672	01-6286-260-	-1285-1000-4310	-6560-0		5,170.9
143672	01-6286-260-	-1285-1000-4310	-6560-0		6,311.92
				Warrant Total	\$22,965.6
656047	R522	029920	INGRAHAM TROP	PHIES	
141028		-1300-1000-5800			7.19
141028		-1300-1000-5800			27.74
141028		-1300-1000-5800			27.80
141028		-1300-1000-5800			36.1
141028	01-0000-400-	-1300-1000-5800	-0000-0		55.08
141028	01-0000-400-	-1300-1000-5800	-0000-0		245.80
141028	01-0045-400-	-1315-4200-5800	-0000-0		25.90
141028	01-0045-400-	-1315-4200-5800	-0000-0		99.89
141028	01-0045-400-	-1315-4200-5800	-0000-0		100.11
141028	01-0045-400-	-1315-4200-5800	-0000-0		130.02
141028	01-0045-400-	-1315-4200-5800	-0000-0		198.33
141028	01-0045-400-	-1315-4200-5800	-0000-0		276.02
142588	01-0000-490-	-1315-4200-5800	-0000-0		52.26
				Warrant Total	\$1,282.25
656048	R522	090690	LEIGHTON'S JEWI	ELERS	
144111		-0000-7200-5800			499.00
				Warrant Total	\$499.00
(5(040	D.522	090765	DADIO CHACK		
656049	R522	-7110-1000-4310	RADIO SHACK		1 150 50
143518	01-9003-410-	-/110-1000-4310	-8300-0	Warrant Total	1,150.59
				warrant 10tai	\$1,150.59
656050	R522	091275	NETVAD, Inc.		
143831	01-7405-260-	-0000-7700-5885	-0000-0		16,250.00
143831	01-7405-260-	-0000-7700-6485	-0000-0		39,030.00
				Warrant Total	\$55,280.00
656051	R522	091491	Gwartney, Ed		
143433		-1200-1000-5800			0.01
143433		-1200-1000-5800			173.75
143433		-1200-1000-5800			2,292.00
143433		-1200-1000-5800			3,236.64
143433		-1200-1000-5800			297.60
				Warrant Total	\$6,000.00

Report Date: 06/25/2014

Madera Unified School District

Commercial Warrant Listing

Check/Warr#	Register #	Payee #	Payee Name		
PO #	Account #			Description	Amount
656052	R522	092406	Genesis Collabor	ration	
143361	01-0900-490-	-1300-1000-4385	-0000-0		2,209.56
143361	01-0910-490-	-1300-1000-4385	-0000-0		452.56
143363	01-0910-490-	-1300-1000-4385	-0000-0		139.23
143363	01-3010-490-	-1300-1000-4385	-4250-3		679.78
				Warrant Total	\$3,481.13
656053	R522	092460-1	GAMETIME		
143782	14-0010-360-	-0000-8110-4300	-0000-0		1,837.48
				Warrant Total	\$1,837.48
656054	R522	092491	Learning for Liv	ing, Inc.	
144090	01-3725-400-	-1300-1000-5800-	-0000-3		1,285.00
				Warrant Total	\$1,285.00
656055	R523	044898-4	OFFICE DEPOT		
140020		-1200-1000-4310-	-0000-0		5,044.82
140021	01-0000-670-	-1200-2700-4300-	-0000-0		549.66
140028	01-0000-260-	-0000-7300-4300-	-5550-0		16.61
140029	01-0000-470-	-1200-1000-4310-	-0000-0		247.59
140038	01-0000-580-	-1200-1000-4310-	-0000-0		1,949.19
140049	01-0000-260-	-0000-7550-4300-	-5700-0		54.46
140053	01-0000-440-	-1200-1000-4310-	-0000-0		1,753.18
140057	01-0000-350-	-3300-2700-4300-	-0000-0		1,036.97
140058	01-0000-350-	-3300-1000-4310-	-0000-0		98.46
140060	01-0000-570-	-3200-1000-4310-	-0000-0		1,598.41
140063	01-0000-570-	-0000-8210-4300-	-0000-0		70.01
140091	01-0000-260-	-0000-7400-4300-	-5260-0		947.62
140093	01-0000-260-	-0000-7400-4300-	-5250-0		1,303.12
140094	01-0000-260-	-0000-7390-4300-	-6950-0		394.70
140104	01-0000-260-	-0000-7510-4300	-5100-0		304.33
140127	11-0010-260-	-4110-1000-4310-	-0000-0		182.68
140128	01-6500-260-	-5770-1190-4300	-0000-0		295.57
140168	01-0000-600-	1200-2700-4300	-0000-0		55.12
140169	01-0000-600-	-0000-8210-4300-	-0000-0		60.78
140210	01-0000-560-	1200-1000-4310-	-0000-0		277.42
140217	01-0000-260-	-0000-7200-4300-	-6000-0		685.30
140230	01-0000-260-	-0000-3900-4300-	-6600-0		416.02
140233	01-0000-420-	-1200-1000-4310-	-0000-0		499.15
140284	01-7230-280-	-0000-3600-4300-	-6930-0		202.70
140284	01-7230-280-	-0000-3600-4300	-6940-0		337.84
140309	01-0000-650-	-1200-1000-4310-	-0000-0		1,021.68
140310	01-0000-650-	-1200-2700-4300	-0000-0		92.78
140318	01-0000-260-	-0000-7150-4300	-6900-0		274.90
140402	01-0000-400-	-1331-1000-4310-	-0000-0		904.29
140481	01-0010-400-	-1300-1000-4310	-4090-0		1,043.65
140486	01-0000-260-	-0000-3140-4300	-6660-0		164.11
140486	01-9170-260-	-1200-1000-4310	-6660-0		173.48
140534	01-0000-560-	-1215-2700-4300	-0000-0		117.31
140581	01-0000-490-	-1300-1000-4310	-0000-0		234.31
				Warrant Total	\$22,408.22
					, , , , , , , , , , , , , , , , , , , ,

Report Date: 06/25/2014

Madera Unified School District

Commercial Warrant Listing

Check/Warr#	Register #	Payee #	Payee Name		
PO #	Account #			Description	Amount
656056	R523	044898-4	OFFICE DEPOT		
140582	01-0000-490	-1300-1000-4310	-0000-0		443.16
140583	01-0000-490	-1300-1000-4310	-0000-0		537.23
140584	01-0000-490	-1300-1000-4310	-0000-0		566.17
140599	01-0000-320	-1200-1000-4310	-0000-0		197.31
140605	01-0000-260	-0000-7700-4300	-5050-0		330.40
140607	01-0000-460	-1200-1000-4310	-0000-0		1,039.06
140609	01-0000-260	0-0000-3160-4300	-6040-0		914.37
140610	01-0000-260	-1110-2130-4300	-6220-0		135.77
140617	01-0000-490	-1300-2420-4310	-0000-0		135.75
140656	01-0000-600	-1200-1000-4310	-0000-0		1,706.84
140687	01-0000-520	-1200-1000-4310	-0000-0		1,378.27
140688	01-0000-380	-1200-1000-4310	-0000-0		280.22
140689	01-0000-380	-1200-2700-4300	-0000-0		515.34
140702	01-0000-300	-1200-1000-4310	-0000-0		2,451.81
140709	01-0000-630	-1200-1000-4310	-0000-0		836.71
140723	01-0000-310	-1200-1000-4310	-0000-0		2,608.70
140771	12-6105-260	-0001-1000-4310	-0000-0		1,561.16
140771	12-6105-260	-0001-2100-4300	-0000-0		1,688.13
140781	01-0000-260	-0000-7330-4300	-5550-0		54.30
140784	01-6010-290	-1200-1000-4310	-0735-0		422.42
140785	01-6010-630	-1200-1000-4310	-0735-0		390.11
140786	01-6010-320	-1200-1000-4310	-0735-0		489.75
140787	01-6010-380	-1200-1000-4310	-0735-0		1,264.49
140788	01-6010-420	-1200-1000-4310	-0735-0		1,460.97
140789	01-6010-440	-1200-1000-4310	-0735-0		503.96
140790	01-6010-460	-1200-1000-4310	-0735-0		477.60
140791	01-6010-620	-1200-1000-4310	-0735-0		274.40
140792	01-6010-670	-1200-1000-4310	-0735-0		204.57
140794	01-6010-520	-1200-1000-4310	-0735-0		306.87
140795	01-6010-580	-1200-1000-4310	-0735-0		627.56
140796	01-4124-560	-1200-1000-4310	-0740-0		951.93
140797	01-6010-390	-1200-1000-4310	-0735-0		1,216.31
140798	01-4124-400	-1300-1000-4310	-0740-0		5,035.36
140799	01-4124-490	-1300-1000-4310	-0740-0		89.90
				Warrant Total	\$31,096.90

Report Date: 06/25/2014

Madera Unified School District

Commercial Warrant Listing

Check/Warr#	Register #	Payee #	Payee Name		w
PO #	Account #			Description	Amount
656057	R523	044898-4	OFFICE DEPOT		
140801	01-4124-470)-1200-1000-4310-	0740-0		222.91
140862	01-0000-290)-1200-1000-4310-	0000-0		2,367.50
140879	01-0000-620)-1200-1000-4310-	0000-0		1,624.48
140974	01-0000-490)-1350-1000-4310-	0000-0		224.73
140991	01-0010-260)-1110-2140-4300-	6012-0		1,199.22
141018	01-0000-490)-1382-1000-4310-	0000-0		54.11
141077	01-0000-490	0-1300-1000-4310-	0000-0		395.23
141082	01-0000-390)-1200-1000-4310-	0000-0		100.12
141182	01-1100-260)-1255-1000-4310-	6250-0		116.50
141183	01-0000-260	0-0000-7150-4300-	6110-0		315.32
141184	01-0000-490)-1310-1000-4310-	0000-0		149.03
141296	01-0000-490	-1320-1000-4310-	0000-0		612.92
141412	01-0000-560	-1245-1000-4310-	0000-0		72.13
141655	01-0000-400	-1540-1000-4310-	0000-0		399.99
142019	01-9665-410	-7110-1000-4310-	8500-0		60.77
142031	12-9226-260	0-0001-1000-4310-	7910-0		484.49
142658	01-0000-520	0-1200-2700-4300-	0000-0		102.32
142775	01-0000-560	0-1255-1000-4310-	2330-0		132.13
143360	01-0900-620	0-1200-1000-4310-	0000-0		47.17
143477	01-0000-260	0-0000-2420-4300-	6240-0		319.41
143539	01-3550-490	0-3824-1000-4400-	0000-0		569.22
143758	01-0045-490)-1315-4200-4300-	0000-0		71.54
143765	01-9179-670	0-1200-1000-4310-	0000-4		269.20
143778	01-7010-490	0-1305-1000-4310-	0000-0		818.35
143886	01-0000-400	0-1300-1000-4310-	0000-0		56.97
143892	01-9179-300	0-1200-1000-4310-	0000-4		498.23
143902	01-0000-400	-1300-2700-4300-	0000-0		713.77
143917	01-0900-260	-1110-1000-4310-	0000-0		1,189.25
143933	01-0000-570	-3200-1000-4310-	0000-0		503.71
143934	01-0000-570	-3200-1000-4310-	0000-0		326.14
				Warrant Total	\$14,016.86
656058	R523	935960-4	OFFICE DEPOT		
143090)-1200-1000-4385-			2,166.05
143090	01-0300-440	-1200-1000-4383-	0000-0	Warrant Total	\$2,166.05
(#(0#0	D.504	000005.1	POLITIC A MYON I		42,100.0 5
656059	R524	000005-1		OR EDUCATIONAL	1 427 70
143975		0-1110-2700-5200-			1,437.78
143975	01-0910-260)-1110-2700-5200-	0000-0		11,742.22
				Warrant Total	\$13,180.00
656060	R524	054060-1	SCHOETTLER T	RE INC.	
140296	01-7230-280	0-0000-3600-4343-	6930-0		709.47
140296	01-7230-280	-0000-3600-5640-	6930-0		45.00
				Warrant Total	\$754.47

Report Date: 06/25/2014

Madera Unified School District

Commercial Warrant Listing

Check/Warr# PO#	Register # Account #	Payee #	Payee Name	Description	Amour
656061	R524	060697	TECO PRODUC		
140300		-0000-0000-9320		13 COMI AIVI	18.8
140300		-0000-0000-9320			31.1
140300		-0000-0000-9320			34.2
140737		-1305-1000-4300			142.3
140737		-1305-1000-4300 -1305-1000-4300			170.9
140737		-1305-1000-4300 -1305-1000-4300			204.6
140737		-1305-1000-4300 -1305-1000-4300			350.1
140737		-1305-1000-4300 -1305-1000-4300			560.0
140737	01-0023-490-	-1303-1000-4300	-0000-0	Warrant Total	\$1,512.3
656062	R524	060831-1	TESEI PETROLE	EUM. INC.	
140302		-0000-3600-4341			440.1
140302		-0000-3600-4341			4,964.9
140302	01-7250-200	0000 3000 1313	0,50 0	Warrant Total	\$5,405.1
656063	R524	064857	VINCENT COM	MUNICATIONS INC.	
140305	Control of the Contro	-0000-3600-4340		WONIEATIONS INC.	22.9
140305	01-7230-280-	-0000-3600-4340	-6930-0		22.9
140305		-0000-3600-4340			22.9
140305		-0000-3600-5800			60.0
140305	01-7230-280-	-0000-3600-5800	-6930-0		60.0
140305		-0000-3600-5800			60.0
140305		-0000-3600-5800			90.0
143425		-0000-8300-4300			134.5
143425		-0000-8300-4300			135.7
143425		-0000-8300-4300			139.1
143425		-0000-8300-4300			185.0
143484		-0000-8300-4300			1,020.6
143484		-0000-8300-4300			5,783.4
143914		-0000-8300-5800			600.0
110711	01 0000 200	0000 0200 2000		Warrant Total	\$8,337.2
556064	R524	069156	ZEE MEDICAL S	SERVICE	
140307		-0000-3600-4300	-6930-0		24.6
140307		-0000-3600-4300			76.0
				Warrant Total	\$100.7
556065	R524	890573-2	San Joaquin Valle	y Writing Project	
144007	01-3010-600-	-1200-1000-5200	-		350.0
				Warrant Total	\$350.0
656066	R524	922900-1	SCHOLASTIC IN	NC	
142905	01-3010-520-	-1200-1000-4200	-4200-3		760.3
				Warrant Total	\$760.3
556067	R524	931660-1	SEHI COMPUTE	ER PRODUCTS INC	
143950		-0001-1000-4310	-0000-0		402.4
				Warrant Total	\$402.4
556068	R524	941390	VAVRINEK, TR	INE, DAY & CO.	
144153		-0000-7190-5850			12,000.0
				Warrant Total	\$12,000.0

Report Date: 06/25/2014

Madera Unified School District

Commercial Warrant Listing

Check/Warr#	Register #	Payee #	Payee Name		
PO #	Account #		r.	Description	Amount
656069	R524	946100-1	TULARE COUNTY	OFFICE OF EDUCATION	
143981	01-0900-260-	1110-2140-5200	0-0000-0		200.00
				Warrant Total	\$200.00
656070	R524	995140	VALLEY FEED		
140738		1305-1000-4300			17.23
				Warrant Total	\$17.23
656071	R524	997900-2	TULARE COUNTY	OFFICE OF ED	
143925		1110-2140-5200		OTTICE OF ED	600.00
143926		1110-2140-5200 1110-2140-5200			500.00
113720	01 0000 200			Warrant Total	\$1,100.00
(5(050	D.524	000073 1	I DIEGOLD CE WODI	DWIDE INC	
656072 144044	R524	090072-1 0000-8210-4400	UNISOURCE WORI	LD WIDE INC	576.47
144044	01-0000-300-0	0000-8210-4400	7-0000-0	Warrant Total	\$576.47
					\$570.17
656073	R524	090862	SEON MOBILE SUF	RVEILLANCE	10.506.60
143227	01-7230-280-0	0000-3600-4400)-6990-0	W. San Market	19,596.60
				Warrant Total	\$19,596.60
656074	R524	091659	Supplemental Health	Care	
141581	01-0000-260-0	0000-3140-5800	0-6660-0		1,030.42
				Warrant Total	\$1,030.42
656075	R524	092124-1	PROJECT LEAD TH	E WAY	
143791	01-0000-600-	1200-1000-5200)-7340-0		3,200.00
144032	01-0000-390-	1200-1000-5200	0-7340-0		3,200.00
				Warrant Total	\$6,400.00
656076	R524	092218	Merced County Offic	e of Education	
144004	01-0910-260-0	0000-2150-5200	0-0000-0		225.00
144004	01-0910-260-	1110-1000-5200	0-0000-0		2,250.00
144004	01-0910-260-	1110-2140-5200	0-0000-0		225.00
144004	01-0910-260-	1110-2490-5200	0-0000-0		675.00
144004	01-0910-260-	1110-2700-5200	0-0000-0		450.00
144004		5770-1110-5200			225.00
144004	01-0910-260-	5770-1120-5200	0-0000-0		450.00
				Warrant Total	\$4,500.00
656077	R524	092248	SchoolWorks		
144137	40-0000-260-0	0000-8100-5800	0-0000-0		6,625.00
				Warrant Total	\$6,625.00
656078	R524	092470	Steps to Literacy		
143129	01-0910-470-	1200-1000-4200	0-0000-0		6,942.93
				Warrant Total	\$6,942.93
656079	R525	4671	TINA ARREAZOLA	1	
030077		0000-3900-4300			87.14
				Warrant Total	\$87.14
(5(000	D 525	£0£	IEANIETTE GI ODE		
656080	R525	585 0000-3600-5200	JEANETTE S LOPE	L.	20.84
	01-7230-280-0	0000-3000-3200	J=UJ+U=U	Warrant Total	\$20.84
				TATIANT IVEAL	J4U.04

Page 10 of 22

Fiscal Year: 2014

Report Date: 06/25/2014

Madera Unified School District

Commercial Warrant Listing

Check/Warr#	Register #	Payee #	Payee Name		W
PO#	Account #			Description	Amount
656081	R525	732	CYNDI K. CALLIC	OTT	#0.10
	01-7230-280	-0000-3600-5200	-6940-0		50.10
				Warrant Total	\$50.10
656082	R525	7098	ROBERT CHAVEZ		
	01-0000-260	-0000-7200-5200	-6000-0		253.68
				Warrant Total	\$253.68
556083	R525	970	CARSTEN CHRIST	TIANSEN	
20002		-1200-3130-4300			302.30
				Warrant Total	\$302.30
556084	R525	7502	MICHEAL LEROY	COX IR	
30084		-0000-3600-5200		COA JK.	23.90
	01-7230-260	-0000-3000-3200	-0740-0	Warrant Total	\$23.90
		1000	DATE MONTE	DAWGON	
656085	R525	1266	DAVID MICHAEL	DAWSON	73.08
	01-0000-260	-1110-2130-5200	-6220-0	Warrant Total	\$73.08
				warrant Total	\$75.00
656086	R525	8022	VERONICA DENN	ΙΕΥ	
	01-7230-280	-0000-3600-5200	-6940-0		16.95
				Warrant Total	\$16.95
556087	R525	1330	KRYSTAL MARIE	SOUZA	
	01-7230-280	-0000-3600-5200	-6940-0		62.89
				Warrant Total	\$62.89
556088	R525	5857	SUZANNE L DUDI	NEY	
		-1110-2130-5200			70.56
	01-3010-260	-1110-2140-5200	-4830-3		45.47
				Warrant Total	\$116.03
656089	R525	1571	ERIN FALKE		
330007		-1110-2130-5200			70.56
		-1110-2140-5200			50.51
				Warrant Total	\$121.07
656090	R525	8107	VICKI L. GINELLI		
330090		0-0000-3140-5200			387.18
	01-3040-200	-0000-3140-3200	-0000-2	Warrant Total	\$387.18
et 2006 (#86488880 0et	South Touris Nad				*******
656091	R525	2092	DAVID NORMAN	GRABAR	570.40
	01-0000-260	-1200-1000-5200	1-5600-0	Wannant Tatal	578.48 \$578.48
				Warrant Total	\$5/0.40
656092	R525	2154	NICOLE ANGELA	GUERRIERO	
		-1110-2130-5200			70.56
	01-3010-260)-1110-2140-5200	0-4830-3	W	58.35
				Warrant Total	\$128.91
656093	R525	2248	LISA HARDIN		
	01-7230-280	-0000-3600-5200	0-6940-0		6.36
				Warrant Total	\$6.36

Report Date: 06/25/2014

Madera Unified School District

Commercial Warrant Listing

Check/Warr# PO#	Register # Account #	Payee #	Payee Name	Description	Amount
656094	R525	2322	NADINE TRACY	MARIE HERBERT	
030094		0000-3600-5200			40.98
				Warrant Total	\$40.98
656095	R525	2333	DAVID HERNAN	IDEZ +	
030093		4110-1000-5200		NO LE	489.08
	11 5720 200			Warrant Total	\$489.08
(5(00)	D 525	2460	ALAN D. HOLLM	IAN	
656096	R525	3830-1000-5200		IAN	947.44
	01 3330 100	5050 1000 5200	, , , , , , , , , , , , , , , , , , , ,	Warrant Total	\$947.44
656005	D 525	2626	NOEL MADOLIES	, IIMENEZ	
656097	R525	2626 1200-2700-4300	NOEL MARQUEZ	ZJIMENEZ	157.60
	01-0000-000-	1200-2700-4300	7-0000-0	Warrant Total	\$157.60
		0.404	CHANDOR LOS		
656098	R525	8401 1270-1000-5200	SALVADOR LOZ	ZANO	664.08
	01-0000-260-	1270-1000-3200)-0000-0	Warrant Total	\$664.08
	TH 1984 18				
656099	R525	3377	STEPHANIE ANN	MCPHERSON	51.06
		1200-1000-4310 1200-1000-4310			74.25
		1200-1000-4310			86.57
	01 7170 050	1200 1000 1010	, , , , , , , , , , , , , , , , , , , ,	Warrant Total	\$211.88
656100	R525	8340	DODIA I VNN MO	ONTGOMERY-GENTR	
030100		1300-1000-4310		SNIGOMERI-GENIK	299.13
	01 7170 170	1500 1000 1510	, , , , , , , , , , , , , , , , , , , ,	Warrant Total	\$299.13
656101	R525	7695	JASON JACOB M	088	
656101		0000-3600-5200		055	11.00
	01-7250-200-	0000-3000-3200	7-07-10-0	Warrant Total	\$11.00
<	D 505	25.45	WATELED DIE A N		
656102	R525	3745 1110-2130-5200	KATHERINE A N	IINO	70.56
	0.0000 -00	1110-2130-3200			64.01
	01 3010 200	1110 2110 3200	7 1030 3	Warrant Total	\$134.57
(5(102	D.525	2700	HH IE ANNIA OE	UI COUL AECED	
656103	R525	3790 1270-1000-5200	JULIE ANNA OE	HLSCHLAEGER	172.65
	01-0000-200	1270 1000 3200	7 0000 0	Warrant Total	\$172.65
(7(10)	D 505	4202	ANA M DIEDDIG		
656104	R525	4293 1110-2130-5200	ANA M RIEPING		7.28
		1110-2130-3200			70.56
	01 0000 200	1110 2150 520	0.0220	Warrant Total	\$77.84
(5(105	D 525	4222	CONIA CADMINI	A DALITICTA	
656105	R525	4323 -0000-3600-5200	SONIA CARMINA 0-6940-0	ABAUTISTA	23.85
	01-7230-200-	0000 3000 3200	3 0 7 10 0	Warrant Total	\$23.85
656106	D 525	7202	DI IZADEMII DI		
656106	R525	7202 -0000-7200-5200	ELIZABETH RU	N Y UIN	335.44
	01-0000-200-	-0000-7200-3200	U-0000 = 0	Warrant Total	\$335.44 \$335.44
				THE BALLONS A VOICE	Ψ.5.5.44

Report Date: 06/25/2014

Madera Unified School District

Commercial Warrant Listing

Check/Warr#	Register #	Payee #	Payee Name	scription	Amount
PO #	Account #	7077		scription	Amount
656107	R525	7877 1270-1000-5200	JOHNNY SHARP		478.20
	01-0000-200-	1270-1000-3200	-0000-0	Warrant Total	\$478.20
00222			CIVINGENIA CIN II IO		
656108	R525	3115	CHRISTINA SIMMO	NS	99.31
	01-0000-260-	0000-3160-5200	-0040-0	Warrant Total	\$99.31
					Ψ,,,,,,
656109	R525	8353	JAIME ERNESTO SO	RIA	142.86
	01-0000-420-	1200-1000-4310	-0000-0	Warrant Total	\$142.86
				waitant Iotai	\$142.00
656110	R525	7397	LYDIA F TORRES		15.27
	01-5640-260-	0000-3140-5200	-0000-2	Warrant Total	45.36 \$45.36
				warrant 10tai	\$45.50
656111	R525	5301	SANTIAGO VALDEZ	Z	
	01-7230-280-	0000-3600-5200	-6940-0		21.46
				Warrant Total	\$21.46
656112	R525	5785	JOSE ACOSTA VALL	LADARES	
	01-7230-280-	0000-3600-5200	-6940-0		53.47
				Warrant Total	\$53.47
656113	R525	5333	KIMBERLY MANTO	OTH VAN LOON	
	01-0900-260-	1110-2140-5200	-0000-0		19.56
				Warrant Total	\$19.56
656114	R525	5473	ROBERT WARD		
	01-7230-280-	0000-3600-5200	-6940-0		10.00
				Warrant Total	\$10.00
656115	R525	7065	THOMAS RAY WHIT	CAKER	
	01-7230-280-	0000-3600-5200	-6940-0		10.69
				Warrant Total	\$10.69
656116	R525	5554	DIANE QUEEN WILI	JAMS	
000110		0000-3600-5200			6.35
				Warrant Total	\$6.35
656117	R525	7241	SHIRLEY A. WOODS		
030117		4110-1000-5200		•	143.70
				Warrant Total	\$143.70
656118	R525	9254	TINA LOUISE NAJAI	DIANI	
030118		0001-1000-5200		MAN	15.12
	12 0103 200	0001 1000 3200	0000	Warrant Total	\$15.12
(5(110	D 505	0002	DATEDICIA DOMEDO		
656119	R525	9082 0000-3600-5200	PATRICIA ROMERO	-IBARR PRAYTOR	15.45
	01-7230-280-	0000-3000-3200	-0940-0	Warrant Total	\$15.45
					#13.43
656120	R525	9707	BARBARA J HATFIE	LD	05.54
	01-0000-420-	1200-1000-4310	-0000-0	Warrant Total	97.74 \$97.74
				TT ALLAIRE LUCAL	37/./4

Report Date: 06/25/2014

Madera Unified School District

Commercial Warrant Listing

Check/Warr#	Register #	Payee #	Payee Name	acculation.	Amoun
PO #	Account #			escription	Amoun
656121	R525	3270	TIFINEY N REYES		12.0
	01-7230-280	-0000-3600-5200)-6940-0	m	12.9
				Warrant Total	\$12.9
656122	R525	9811	APRIL PARSONS		
	01-7230-280	-0000-3600-5200)-6940-0		14.9
				Warrant Total	\$14.9
656123	R525	10137	ROHI ZACHARIA		
030123		-3830-1000-5200			910.84
	01-3330-400	3030 1000 3200	, 0000 0	Warrant Total	\$910.8
656124	R525	10205	MARCO A AGUILER	RA	25.1
	01-7230-280	-0000-3600-5200)-6940-0		37.15
				Warrant Total	\$37.13
656125	R525	10218	DAVID CHARLES H	ALLAM	
	01-7230-280	-0000-3600-5200)-6940-0		23.3:
				Warrant Total	\$23.3
656126	R525	10244	JOHN L. MORALES		
030120		-0000-3600-5200			16.52
	01-7230-280	-0000-3000-3200	7-07-10-0	Warrant Total	\$16.52
				Wallant Iour	
656127	R525	10263	MICHAEL VALDEZ		
	01-0000-260	-0000-7700-5200)-5050-0		256.00
				Warrant Total	\$256.00
656128	R525	10287	KEE VANG		
	01-0000-260	-0000-7700-5200)-5050-0		256.00
				Warrant Total	\$256.00
656129	R525	10356	STEVEN MARK ALE	CYANDED	
030129		-0000-7700-5200		EXAMBER	696.10
	01-0000-200	-0000-7700-3200	7-3030-0	Warrant Total	\$696.10
				Wallant I otal	0000.11
656130	R525	10540	SOFIA ALCALA		
	01-3060-260	-4850-1000-5200	0-0760-0		91.28
				Warrant Total	\$91.28
656131	R527	003457-1	APPLE COMPUTER,	INC	
143753	01-1100-340	-1200-1000-4485	5-6500-0		1,373.52
143753	01-1100-340	-1200-1000-4485	5-6500-0		1,373.52
143753	01-1100-340	-1200-1000-4485	5-6500-0		1,373.52
143753	01-1100-340	-1200-1000-4485	5-6500-0		2,576.24
143753	01-1100-340	-1200-1000-4485	5-6500-0		2,747.0
143753	01-1100-340	-1200-1000-4485	5-6500-0		3,864.30
143753	01-1100-340	-1200-1000-4485	5-6500-0		6,440.60
143753	01-1100-340	-1200-1000-4485	5-6500-0		8,241.11
143753	01-1100-340	-1200-1000-4485	5-6500-0		12,881.2
143753	01-1100-340	-1200-1000-4485	5-6500-0		17,126.0
143753	01-1100-340	-1200-1000-4485	5-6500-0		45,084.20
143753	01-1100-340	-1200-1000-4485	5-6500-0		92,744.64
				Warrant Total	\$195,825.96

Report Date: 06/25/2014

Madera Unified School District

Commercial Warrant Listing

Check/Warr#	Register #	Payee #	Payee Name	Description	Amount
PO #	Account #			Description	Amount
656132	R527	009528	CAL VALLEY P	RINTING	2.151.27
140400		-1300-1000-5800			2,151.36
142670		-1200-1000-5800			63.43
144045		-1215-4200-5800			537.30
144074	01-0000-260	-0000-7400-5800	-5250-0		189.00
				Warrant Total	\$2,941.09
656133	R527	009528-2	CAL VALLEY P	PRINTING	
144050	01-0000-260	-0000-7150-5800	-6900-0		27.00
				Warrant Total	\$27.00
656134	R527	014892	CONTINENTAL	ATHLETIC SUPPLY	
144129		-1300-1000-4310	-0000-0		88.44
144129		-1300-1000-4310			103.52
144129		-1300-1000-4310			103.52
144129		-1300-1000-4310			108.00
144129	2 - 2 - 2 - 2	-1300-1000-4310			233.58
144129		-1300-1000-4310			277.24
144129		-1300-1000-4310			297.91
144129		-1300-1000-4310			311.04
144129		-1300-1000-4310			1,050.23
144129		-1300-1000-4310			2,839.45
144129		-1300-1000-4310			4,659.07
144129	01-0000-400	-1300-1000-4310	1-0000-0	Warrant Total	\$10,072.00
(5(125	D.527	037780-1	CAL VALLEY F	DINTING	£ -7/5
656135	R527			RINTING	243.00
142159		-1300-1000-5800			
142159		-1300-1000-5800			324.00
142159		-1300-1000-5800			549.72
144071		-1200-2700-5800			18.36
144140	01-0000-320	-1200-2700-5800	-0000-0	W	104.33
				Warrant Total	\$1,239.41
656136	R527	923001	CREATIVE COR	PY	
142995	01-0000-260	-0000-7150-5800	-5500-0		69.80
				Warrant Total	\$69.80
656137	R527	924810	ANDY'S SPORT	rs	
143995	01-4124-670	-1200-1000-5800	-0740-0		580.77
144139	01-0000-320	-1215-4200-5800	-0000-0		622.08
				Warrant Total	\$1,202.85
656138	R527	930690	EEA ODNAMEN	TAL HORTICULTURE	
144116		-0000-7200-5800		TAL HORTICOLTORE	175.00
144110	01-0393-200	-0000-7200-3800	-3000-0	Warrant Total	\$175.00
	2.55	00.46	anul a arm-		ψ1/J.00
656139	R527	934910-1	CDW GOVERN	MENT, INC	250.00
143359		-0000-7700-4385			258.88
143359		-1300-1000-4385			3,107.15
143359	01-0910-490	-1300-1000-4385	5-0000-0		636.40
				Warrant Total	\$4,002.43

Report Date: 06/25/2014

Madera Unified School District

Page 15 of 22

Commercial Warrant Listing

Check/Warr#	Register #	Payee #	Payee Nam	e	
PO#	Account #			Description	Amount
656140	R527	971300-1	First String	Sports	
140532	01-0000-560-	-1215-4200-4310	-0000-0		692.60
140532	01-0000-560-	-1215-4200-5800	-0000-0		105.00
				Warrant Total	\$797.60
656141	R527	991460-1	DUERR EV	ALUATION RESOURCES/CHKS	
144149	01-3725-490-	-1300-1000-5800	-0000-3		1,247.04
				Warrant Total	\$1,247.04
656142	R527	998620-1	DELL MAI	RKETING L.P.	
143993	01-0000-260-	-0000-7200-4485	-3010-0		1,053.86
				Warrant Total	\$1,053.86
656143	R527	920922	APPLE CO	MPUTER, INC	
143974	12-6105-260-	-0001-2100-4485	-0000-0		2,943.84
				Warrant Total	\$2,943.84
656144	R527	090655	FRESNO R	OOFING CO., INC.	
143476	14-0010-400-	-0000-8500-6200	-0000-0		46,875.00
				Warrant Total	\$46,875.00
656145	R527	091675	Fowler Hig	h School	
144142	01-0045-490-	-1315-4200-4300	-0000-0	equipment	800.00
				Warrant Total	\$800.00
656146	R527	091868	Drumrights	Office Supplies	
143932	01-0000-000-	-0000-0000-9320	-0000-0		282.27
144006	01-0000-260-	-0000-7200-4300	-3010-0		2,570.31
				Warrant Total	\$2,852.58
656147	R527	092359	Continental	Kennel Club	
144029	01-7010-490-	-1305-1000-4310	-0000-0		743.75
				Warrant Total	\$743.75

Report Date: 06/25/2014

Madera Unified School District

Commercial Warrant Listing

Check/Warr#	Register #	Payee #	Payee Name		
PO #	Account #			Description	Amount
656148	R528	091194	Shell Energy Nor	rth American(US), L.P.	2 202 4 5
	01-0000-260	-0000-8200-5520	-5600-0		2,202.15
	01-0000-290	-0000-8200-5520	-0000-0		3,067.57
	01-0000-300	-0000-8200-5520	-0000-0		1,761.34
	01-0000-310	-0000-8200-5520	-0000-0		3,183.75
	01-0000-320	-0000-8200-5520	-0000-0		920.98
	01-0000-350	-0000-8200-5520	-0000-0		472.65
	01-0000-360	-0000-8200-5520	-0000-0		1,704.80
	01-0000-380	-0000-8200-5520	-0000-0		1,139.62
	01-0000-390	-0000-8200-5520	-0000-0		6,291.32
	01-0000-400	-0000-8200-5520	-0000-0		11,009.13
		-0000-8200-5520			1,829.99
	01-0000-440	-0000-8200-5520	-0000-0		1,486.46
		-0000-8200-5520			940.19
	01-0000-455	-0000-8200-5520	-0000-0		1,467.66
	01-0000-460	-0000-8200-5520	-0000-0		1,767.18
	01-0000-470	-0000-8200-5520	-0000-0		4,250.37
	01-0000-490	-0000-8200-5520	-0000-0		21,306.36
		-0000-8200-5520			1,915.38
		-0000-8200-5520			162.34
		-0000-8200-5520			2,869.61
		0-0000-8200-5520			1,333.44
		0-0000-8200-5520			1,787.59
		0-0000-8200-5520			5,042.01
		0-0000-8200-5520			2,946.83
		0-0000-8200-5520			3,118.28
		0-0000-8200-5520			2,773.19 1,344.95
		0-0000-8200-5520			1,344.93
		0-0000-8200-5520			361.91
		0-0000-8200-5520			56.48
		0-4110-8200-5520			472.65
)-4110-8200-5520			45.06
		0-0001-8200-5520			2,418.72
	13-5310-260)-0000-8200-5520	0-0000-0	W	\$92,897.60
				Warrant Total	\$92,897.00
656149	R528	000487	Escobar, Lola		
	01-0610-260	0-1300-0000-8699	9-6260-0	returned book	115.00
				Warrant Total	\$115.00
656150	R529	000073-1	A-Z BUS SALE	S	
140252	01-7230-000)-0000-0000-9320	0-0000-0		69.21
140252	01-7230-000)-0000-0000-9320	0-0000-0		685.89
				Warrant Total	\$755.10

Report Date: 06/25/2014

Madera Unified School District

Commercial Warrant Listing

Check/Warr#	Register # Payee # Payee Name Account # Description	Amount
PO #		Amount
656151		42.18
140260	01-7230-000-0000-9320-0000-0	61.26
140260	01-7230-000-0000-9320-0000-0	63.43
140260	01-7230-000-0000-9320-0000-0	65.12
140260	01-7230-000-0000-0000-9320-0000-0 01-7230-000-0000-9320-0000-0	88.19
140260		108.17
140260	01-7230-000-0000-9320-0000-0	204.70
140260	01-7230-000-0000-9320-0000-0	281.94
140260	01-7230-000-0000-9320-0000-0	724.40
140260	01-7230-000-0000-0000-9320-0000-0 Warrant Total	\$1,639.39
	warrant rotat	31,037.37
656152	R529 016100-1 CUMMINS PACIFIC LLC	
143709	01-7230-280-0000-3600-5640-6930-0	14,751.87
	Warrant Total	\$14,751.87
656153	R529 021875 FEDERAL EXPRESS CORP.	
140024	01-0000-260-0000-7200-5910-5600-0	145.36
110021	Warrant Total	\$145.36
656154	R529 916950 CENTRAL VALLEY PRESORT	
140025	01-0000-260-0000-7200-5910-5600-0	652.60
140025	01-0000-260-0000-7200-5910-5600-0	1,772.73
110020	Warrant Total	\$2,425.33
656155	R529 933600 ALPINE DRINKING WATER	
140248	01-7230-280-0000-3600-4300-6930-0	53.96
140248	01-7230-280-0000-3600-4300-6940-0	107.94
140248	01-7230-280-0000-3600-5800-6930-0	59.75
140248	01-7230-280-0000-3600-5800-6940-0	119.50
	Warrant Total	\$341.15
656156	R529 975030 ENTERPRISE RENT A CAR	
140265	01-7230-280-0000-3600-5600-6940-0	699.84
	Warrant Total	\$699.84
656157	R529 090016-1 EPPLER TOWING & TRANSPORT	
140266	01-7230-280-0000-3600-5800-6930-0	187.50
140266	01-7230-280-0000-3600-5800-6930-0	230.00
140266	01-7230-280-0000-3600-5800-6930-0	562.50
	Warrant Total	\$980.00
656158	R529 090052-1 FASTENAL COMPANY	
140267	01-7230-280-0000-3600-4300-6930-0	258.26
110207	Warrant Total	\$258.26
656159	R529 090096 AXIOM ADVISORS & CONSULTANTS	
140017	01-0510-260-0000-3130-5885-0000-0	5,400.00
140017	Warrant Total	\$5,400.00
		93,400.00
656160	R529 090296-1 ALL STAR GLASS	_ interior law is
140247	01-7230-280-0000-3600-5640-6930-0	250.34
140247	01-7230-280-0000-3600-5640-6930-0	341.73
	Warrant Total	\$592.07

Page 18 of 22

Fiscal Year: 2014

Report Date: 06/25/2014

Madera Unified School District

Commercial Warrant Listing

Check/Warr#	Register #	Payee #	Payee Name	Description	Ä
PO#	Account #			Description	Amoun
656161	R529	090527		EPARTMENT OF EDUCATION	4 000 0
143957	01-0000-280	-0000-3600-5200	-6940-0	Ewing Hatfield	1,000.0
				Warrant Total	\$1,000.0
656162	R529	090579-1	CALSTRS/JEM		
140986	01-0000-260	-0000-7200-5890	-5600-0	MAY 2014	886.00
				Warrant Total	\$886.00
656163	R529	090893-1	BUSWEST		
140257	01-7230-000	-0000-0000-9320	-0000-0		156.3
140257	01-7230-000	-0000-0000-9320	-0000-0		156.6
140257	01-7230-000	-0000-0000-9320	-0000-0		428.58
140257	01-7230-000	-0000-0000-9320	-0000-0		480.24
				Warrant Total	\$1,221.74
656164	R529	091395	Franzen-Hill Corp	oration	
142319		-0000-3600-5640		oration	2,668.21
				Warrant Total	\$2,668.21
656165	R529	091885	Future Ford of Clo	wie	
140268		-0000-0000-9320		VIS	74.00
110200	01 120 000	0000 0000 7020		Warrant Total	\$74.00
656166	R530	091323	Laguari Iaan		
030100		-1110-1000-3902	Loquaci, Joan	FINAL	107.29
	01-0000-200	-1110-1000-3902	-3000-0	Warrant Total	\$107.29
				warrant rotar	\$107,23
656167	R530	091471	Gonzalez, Ruth		
	01-6500-260	-5770-1110-3902	-5600-0	FINAL	97.92
				Warrant Total	\$97.92
656168	R530	091475	Aguilar, Ronald J.		
	01-0000-260	-0000-8210-3902	-5600-0	FINAL	208.80
				Warrant Total	\$208.80
656169	R530	091477	Bispham, Deborah		
		-5770-1120-3902	-	FINAL	60,42
				Warrant Total	\$60.42
(5(170	D.520	001515	A -l- D		
656170	R530	091515 -0000-3700-3902	Ash, Bev		144.00
	13-3310-200	-0000-3700-3902	-3000-0	Warrant Total	\$144.00
				warrant 10tai	\$144.00
656171	R530	091516	Ramos, Teresa		
	01-0000-260	-1110-1000-3902	-5600-0	FINAL	65.63
				Warrant Total	\$65.63
656172	R530	091526	Rios, Estela		
	01-0000-260	-1110-1000-3902	-5600-0	FINAL	103.13
				Warrant Total	\$103.13
656173	R530	091584	Klein-Cook, Joyce		
	01-0000-260	-1110-3130-3902	-5600-0		251.63
				Warrant Total	\$251.63

Report Date: 06/25/2014

Madera Unified School District

Commercial Warrant Listing

Check/Warr#	Register #	Payee #	Payee Name		
PO #	Account #		Des	cription	Amount
656174	R530	091628	Turner, Josephine		
	01-0000-260-	0000-7300-3902	2-5600-0		182.00
				Warrant Total	\$182.00
656175	R530	091739	Rocha, Agapita		
	12-6105-260-	0001-1000-3902	2-5600-0		81.25
				Warrant Total	\$81.25
656176	R530	091749	Ramirez, Celso		
	01-0000-260-	0000-8220-3902	2-5600-0		96.00
				Warrant Total	\$96.00
656177	R530	091753	Dotson, Patsy		
	13-5310-260-	0000-3700-3902	2-5600-0		79.14
				Warrant Total	\$79.14
656178	R530	091763	Flores, Ellen		
	01-6500-260-	5770-1120-3902	2-5600-0		79.17
				Warrant Total	\$79.17
656179	R530	091771	ALVAREZ, ROXIE M.		
	01-0000-260-	0000-8200-3902	2-5600-0		95.25
	01-8150-260-	0000-8110-3902	2-5600-0		95.25
				Warrant Total	\$190.50
656180	R530	091796	Martin, Cathy		
	01-6500-260-	5770-1110-3902	2-5600-0		114.58
				Warrant Total	\$114.58
656181	R530	091818	Mccullough, Linda Kay		
	13-5310-260-	0000-3700-3902	2-5600-0		103.13
				Warrant Total	\$103.13
656182	R530	091819	Roes, Betty		
	13-5310-260-	0000-3700-3902	2-5600-0		85.42
				Warrant Total	\$85.42
656183	R530	091822	Magos, Rosa		
	01-0000-260-	0000-7400-3902	2-5600-0		193.50
				Warrant Total	\$193.50
656184	R530	091846	Molina, Delia		
	01-6500-260-	5770-1110-3902	2-5600-0		106.25
				Warrant Total	\$106.25
656185	R530	091886	Hobbs, Nancy		
	01-0000-260-	0000-2700-3902	2-5600-0		206.25
				Warrant Total	\$206.25
656186	R530	091890	Martin, Roberta		
	01-0000-260-	0000-3600-3902	2-5600-0		143.75
				Warrant Total	\$143.75
656187	R530	091950	Bitter, Connie		
	01-0000-260-	0000-7700-3902			225.75
				Warrant Total	\$225.75

Page 20 of 22

Fiscal Year: 2014

Report Date: 06/25/2014

Madera Unified School District

Commercial Warrant Listing

Check/Warr#	Register #	Payee #	Payee Name		
PO #	Account #			Description	Amount
656188	R530	091957	Tucker, Coleen		
	13-5310-260-	0000-3700-3902-5	600-0		66.67
				Warrant Total	\$66.67
656189	R530	091970	Morgan, Janet		
	01-0000-260-	0000-7150-3902-5	600-0		109.38
				Warrant Total	\$109.38
656190	R530	092006	Reed, Vivian		
	01-0000-260-	0000-7300-3902-5			116.25
				Warrant Total	\$116.25
656191	R530	092007	Rohl, Sheila		
		0000-2700-3902-5			188.38
				Warrant Total	\$188.38
656192	R530	092109	Meraz, Jose		
030172		0000-8210-3902-5			123.00
	01 0000 200			Warrant Total	\$123.00
656193	R530	092129	Castro, Maria		
030193		1110-1000-3902-5			133.33
	01 0000 200	1110 1000 3702 3		Warrant Total	\$133.33
(5(104	D.520	002141	Direct Tender		
656194	R530	092141 0000-2700-3902-5	Elrod, Judy		187.00
	01-0000-200-0	0000-2700-3902-3	000-0	Warrant Total	\$187.00
		****		7,41,4	0.201100
656195	R530	092142	Lee, Marlene		132.29
	01-0300-200-	5770-1120-3902-5	600-0	Warrant Total	\$132.29
				warrant Total	\$132.27
656196	R530	092145	Buentello, Jose A.		100.50
	01-0000-260-0	0000-8210-3902-5	600-0	Warrant Total	103.50 \$103.50
				warrant Total	\$103.50
656197	R530	092146	Sanchez, Teresa		
	01-0000-260-	1110-1000-3902-5	600-0		150.00
				Warrant Total	\$150.00
656198	R530	092148	Fisher, Elaine D.		
	01-0000-260-0	0000-2700-3902-5	600-0		130.63
				Warrant Total	\$130.63
656199	R530	092174	Fischer, Diane K.		
	01-0000-260-0	0000-2700-3902-5	600-0		207.63
				Warrant Total	\$207.63
656200	R530	092275	Gonzales, Arthur		
	01-0000-260-	0000-8220-3902-5	600-0		189.00
				Warrant Total	\$189.00
656201	R530	092276	Arter, Joann		
		0000-3700-3902-5			78.13
				Warrant Total	\$78.13

Page 21 of 22

Fiscal Year: 2014

Report Date: 06/25/2014

Madera Unified School District

Commercial Warrant Listing

Check/Warr#	Register #	Payee #	Payee Name		
PO #	Account #		Desc	cription	Amount
656202	R530	092293	Harlow, Sharon		
	01-6500-260-	-5770-1110-3902-	5600-0		95.10
				Warrant Total	\$95.10
656203	R530	092295	Jimenez, Lydia		
030203		-0000-2700-3902-			152.63
	01 0000 200	0000 2700 2702		Warrant Total	\$152.63
	D 500	000006	D. I.'. D. I.'.		
656204	R530	092336 -0000-3700-3902-	Rodriguez, Patricia		90.63
	13-5310-260-	-0000-3700-3902-	3000-0	Warrant Total	\$90.63
				Wallant Iotal	370.00
656205	R530	092337	Fernandez, SanJuanita		
	13-5310-260-	-0000-3700-3902-	5600-0		87.50
				Warrant Total	\$87.50
656206	R530	092338	Emo, Viola		
	01-0000-260-	-0000-7550-3902-	5600-0		174.00
				Warrant Total	\$174.00
656207	R530	092352	Thornton, Carl Anthony		
		-0000-3700-3902-			208.50
				Warrant Total	\$208.50
656208	R530	092417	King, Alvis Reginald		
030208		-0000-8210-3902-			229.25
	01-0000-200-	-0000-0210-3702-	3000-0	Warrant Total	\$229.25
				,,,,,,,,,,,,,,,,,,,,,,,,,,,,,,,,,,,,,,,	4-17-10
656209	R530	000505	Simental, Ramona		
	01-6500-260-	-5770-1110-3902-	5600-0	W	114.58
				Warrant Total	\$114.58
656210	R531	091310	Ugarte, Dawn		
	01-0000-260-	-1110-1000-3901-	5600-0		575.51
				Warrant Total	\$575.51

Report Date: 06/25/2014

Madera Unified School District

Commercial Warrant Listing

For Warrants Dated 06/25/2014 to 06/25/2014

Page 22 of 22

\$6,625.00

\$735,540.80

Check/Warr#	Register #	Payee #	Payee Name			
PO #	Account #			Description		Amount
656211	R532	075208	MADERA UNII	FIED PETTY CASH ACCT		
	11-0010-260-	-4110-2700-5800	-7700-0	MERCH DEP		20.00
	11-0010-260-	-4110-2700-5800	-7700-0	MERCH FEE-MAY		99.69
	11-0010-260-	-4110-2700-5800	-7700-0	MERCH FEE-APRIL		116.06
				Warrant Total		\$235.75
				District Totals	196 Warrants for	\$735,540.80
				Fund To	tals	Amount
				01 - General Fund		\$666,953.14
				11 - Adult Education		\$2,666.82
				12 - Child Development		\$7,221.52
				13 - Cafeteria		\$3,361.84
				14 - Deferred Maintenance		\$48,712.48

Total

40 - Special Reserve - Cap Outlay

COMMERCIAL PAYMENT ORDER

TO THE

COUNTY SUPERINTENDENT OF SCHOOLS AND

COUNTY AUDITOR OF MADERA COUNTY, CALIFORNIA

SUBMITTED BY: MADERA UNIFIED SCHOOL DISTRICT

CHECK DATE:

6/27/2014

BOARD DATE:

7/22/2014 SPECIAL CHECK RUN

REGISTER NUMBERS IN REQUEST:

R: 543, 545

R: 546

R:

			11.			
TOTAL REQUESTS BY FUND FOR	PAVME	NIT.			TOTAL	C DV ELINIDO.
83500 01 GENERAL FUND	TATIVIL				TOTAL	S BY FUNDS:
83300 OTGENERAL FUND	F 40	-	E0 001 00	-		
	<u>543</u> -		50,981.99	-		
	<u>545</u> -		20,000.00	-		
	<u>546</u> -	\$	2,166.05	-		
				-		
	-			-		
		•		-		
	-			-		
	-			-		
	-			-		
	-			-		
CANCELLED WARRANT# 656058	-	\$	(2,166.05)	-		
	-			=		
	-			-		
	-			-	\$	70,981.99
83510 11 ADULT ED	-			-		
	-			-		
	_			-		
	_			-		
	_			_		
	-			_		
	_			_	\$	_
83550 12 CHILD DEVELOPMENT			***************************************	_	Ψ	
GOOD IZ C. HES SEVERESTIME VI						
	-			-	\$	
83540 13 CAFETERIA					T D	-
03340 IS CAPETERIA	-			-		
	-			-		
005/0.44 DEFENDED MAINTE				(=):	\$	-
83560 14 DEFERRED MAINT.	-			-		
					\$	-
83680 15 PUPIL TRANS. EQUIP.	-			-		
	-			-	\$	-
83590 17 STONE SCHOLARSHIP	-			-		
TRUST	_			-	\$	-
83530 25 DEVELOPER FEES				-		
	_			_		
	_			_		
	_			_		
	_			_		
				-		
	-			-		
	-					
	-			-	Φ.	
				-	\$	-

COMMERCIAL PAYMENT ORDER TO THE

COUNTY SUPERINTENDENT OF SCHOOLS AND

COUNTY AUDITOR OF MADERA COUNTY, CALIFORNIA

83630	26 PRISON MITIGATION	=	÷		
02620	20 CT A TE CCHOOL BLDC	-	-	\$	
83620	30 STATE SCHOOL BLDG.	-	-	d)	
	LEASE PURCHASE		——————————————————————————————————————	\$	
92600	31 REFURBISHMENT				
03000	31 KEPUKDISHIMENT	-	-	ď.	
92670	32 ROOF REPLACEMENT	_	_	\$	
03070	32 ROOF REPLACEMENT	-	-	d.	
02770	OF COLLOOL FACILITIES		-	\$	
83730	35 SCHOOL FACILITIES	: -	-		
02(10	40 CDECIAL DECEDUE	-		\$	
83610	40 SPECIAL RESERVE	-	-		
02660	44 DITH DING FUND	-	-	\$	
83660	41 BUILDING FUND	-	-		
02600	42 A C EA DAA DI DC EUNID	-	-	\$	
83690	42 AG FARM BLDG. FUND	-	-		
02650	42 C O D DDOCEEDS		<u></u>	\$	-
83650	43 C.O.P. PROCEEDS	-	-		
0.271.0	SPECIAL RESERVE	-		\$	
83710	49 REDEVELOPMENT	-	-		
00540	SPECIAL RESERVE	-	<u>-</u>	\$	_
88510	53 STATE SCHOOL LOAN	-	-		
00/10	REPAY FALEACE BURGLIAGE	-	-	\$	
88610	54 LEASE PURCHASE	#	-		
00640	F/ C O D DEDT CEDUICE		_	\$	
83640	56 C.O.P. DEBT SERVICE	-	-		
02500	(7 INCLIDANCE DECEDVE		_	\$	
83380	67 INSURANCE RESERVE	-	-		
02570	73 TRUST FUND			\$	-
03370	73 TRUST FUND	-	-	0	
02520	74 ATHLETIC FUND	-		\$	-
83320	74 ATHLETIC FUND	-	-	, c	
			-	\$	-
			GRAND TOTAL:	\$	70,981.99
OF MA	DER OF THE GOVERNING BOARD DERA COUNTY ARE HEREBY AU DLS COMMERCIAL REVOLVING F ANT CHECKS TO THE CLAIMANT	THORIZED TO TRANS TUND (E.C. 21110). THE	SFER THE ABOVE LISTED FUN EY ARE FURTHER AUTHORIZ	NDS TO THE ED TO DRAW	
APPRO	OVED BY:		DAT	`E:	
,	TERI BRADSHAW, DIRECTOR	OF FISCAL SVCS	Promotive American Annual Annual Annual Annual Annual Annual Annual Annual Annual Annual Annual Annual Annual	Y	
PAYM	ENT ORDER PREPARED BY:	Linda K W	/all (ACCOUNTS PAY	ABLE)	
	**************************************	COUNTY SCHOOL	S USE ONLY************************************		
	The state of the s			L.,	
	WARRANT NUMBERS FRO	DM:	TO:		

Report Date: 06/27/2014

Madera Unified School District

Commercial Warrant Listing

For Warrants Dated 06/27/2014 to 06/27/2014

Page 1 of 1

Check/Warr#	Register #	Payee #	Payee Name			
PO #	Account #			Description		Amount
656325	R543	092501	Newton, Ted			
144196	01-0000-260-	-0000-7200-5800	-5600-0			5,460.30
144197	01-0000-260-	-0000-7200-5800	-5600-0			45,521.69
				Warrant Total		\$50,981.99
656326	R545	092502	Law Offices of Sm	nith Johnson, Inc.		
144198	01-0000-260-	-0000-7200-5800	-5600-0			20,000.00
				Warrant Total		\$20,000.00
656327	R546	935960-2	OFFICE DEPOT			
143090	01-0900-440-	-1200-1000-4385	-0000-0	MAY #4508678		2,166.05
				Warrant Total		\$2,166.05
				District Totals	3 Warrants for	\$73,148.04
				Fund To	tals	Amount
				01 - General Fund		\$73,148.04
				Total		\$73,148.04

COMMERCIAL PAYMENT ORDER

TO THE

COUNTY SUPERINTENDENT OF SCHOOLS

AND

COUNTY AUDITOR OF MADERA COUNTY, CALIFORNIA

SUBMITTED BY: MADERA UNIFIED SCHOOL DISTRICT

CHECK DATE:
BOARD DATE:

6/30/2014 7/22/2014

REGISTER NUMBERS IN REQUEST:

R: 533, 534, 535, 536, 537,

R: 538, 539, 540, 541, 542

R:

		R:				
TOTAL REQUESTS BY FUND FOR	PAVMENI	r.			тот	ALC DV ELINDS.
					101.	ALS BY FUNDS:
83500 01 GENERAL FUND	<u>533</u> - \$		-			
	<u>534</u> - \$		-			
	<u>535</u> - \$		=			
	<u>536</u> - \$		-			
	<u>537</u> - \$		-			
	<u>538</u> - \$	(5)	-			
	<u>539</u> - \$	49,973.75	-			
	<u>540</u> - \$	25,083.02	-			
	<u>541</u> - \$	816.76	-			
	<u>542</u> - \$	11,477.90	-			
	-		-			
	; - ;		_			
	-		-			
	(-)		-			
	s - -		-		\$	2,557,434.06
83510 11 ADULT ED	538 - \$	21.45	-	Conviction of the Conviction o		
	_		_		l	
	_		_		l	
	_		_			
	_		_			
	_		_			
	_				\$	21.45
83550 12 CHILD DEVELOPMENT	<u>534</u> - \$	4,877.67			Ψ	21.40
OOOOO 12 CTHED DEVELOT WEIVT	<u>536</u> - \$		_			
	539 - \$		-		\$	10 102 02
83540 13 CAFETERIA			-		Ψ	10,182.83
03340 IS CAPETERIA	<u>538</u> - \$	1,223.96			1	
	-		-			
007/0 44 DEFENDED MANY	-		-		\$	1,223.96
83560 14 DEFERRED MAINT.	<u>534</u> - \$	9.53	<u>540</u> -	\$ 5,900.30		
	<u>537</u> - \$	1,110.00	-		\$	30,757.60
83680 15 PUPIL TRANS. EQUIP.	-		-			
	-		-		\$	-
83590 17 STONE SCHOLARSHIP	-		-			
TRUST	-		-		\$	_
83530 25 DEVELOPER FEES	_		_		<u> </u>	
	_		_			
			_			
	_		_			
	_					
	_					
	5 7		-			
	-		-			
	-		-		d d	
	-		-		\$	-

COMMERCIAL PAYMENT ORDER TO THE

COUNTY SUPERINTENDENT OF SCHOOLS AND

COUNTY AUDITOR OF MADERA COUNTY, CALIFORNIA

83630	26 PRISON MITIGATION	_	-		
		_	_	\$	_
83620	30 STATE SCHOOL BLDG.		_	Ψ	
00000	LEASE PURCHASE		-	\$	
	<u>ELFROET GRETTINGE</u>			- -	
83600	31 REFURBISHMENT	The state of the s	Assumption of the Company of the Com		
83000	31 REPORDISH IMENT	-	-		
00650	22 DOOF BEDLA CELVENIE	-		\$	
83670	32 ROOF REPLACEMENT	-	-		
		-		\$	-
83730	35 SCHOOL FACILITIES	-	-		
		-	Ε.	\$	-
83610	40 SPECIAL RESERVE	537 - \$ 1,740.00) -		
			-	\$	1,740.00
83660	41 BUILDING FUND	_	_	-	-,,,,
00000	TI BEIEBING TEND			\$	
02600	42 AC EADM DIDC FUND			Ψ	
83690	42 AG FARM BLDG. FUND	-	-	φ.	
		-	<u> </u>	\$	-
83650	43 C.O.P. PROCEEDS	-	= .		
	SPECIAL RESERVE	-	-	\$	
83710	49 REDEVELOPMENT	-	-		
	SPECIAL RESERVE	-	-	\$	-
88510	53 STATE SCHOOL LOAN	-	=		
	REPAY	-	-	\$	_
88610	54 LEASE PURCHASE	_	_		
00010	OF LEFTOL I OKCIINOL			\$	
00640	FACO D DEPT CEDIMOR			- •	
83640	56 C.O.P. DEBT SERVICE	-	-		
		-		\$	-
83580	67 INSURANCE RESERVE	-	-		
		-) -)	\$	-
83570	73 TRUST FUND	=	-		
		-	-	\$	-
83520	74 ATHLETIC FUND	-	-		
		=	· ·	\$	-
			CRAND TOTAL		2 (01 250 00
			GRAND TOTAL:	\$	2,601,359.90
OF MA	DER OF THE GOVERNING BOAI DERA COUNTY ARE HEREBY A DLS COMMERCIAL REVOLVINC ANT CHECKS TO THE CLAIMA	UTHORIZED TO TRANS FUND (E.C. 21110). THE	FER THE ABOVE LISTED FUN Y ARE FURTHER AUTHORIZ	NDS TO THE	Е
APPR	OVED BY:		DAT	E:	
	TERI BRADSHAW, DIRECTO	R OF FISCAL SVCS			
PAYM	ENT ORDER PREPARED BY:	Linda K Wa	(ACCOUNTS PAYA	ABLE)	
	************** ГЕD BY:	OR COUNTY SCHOOLS	S USE ONLY************************************		
	WARRANT NUMBERS F	ROM:	TO:		

Report Date: 06/30/2014

Madera Unified School District

Commercial Warrant Listing

Check/Warr#	Register #	Payee #	Payee Name		
PO #	Account #		D	escription	Amoun
656635	R533	025024-1	GEORGE'S AUTO S	UPPLY, INC	
140071	01-8150-450	-0000-8110-4300-00	000-0		7.36
140071	01-8150-450	-0000-8110-4300-00	000-0		118.75
				Warrant Total	\$126.11
656636	R533	026321-1	GRADUATE SERVI	CES, LTD	
144051	01-0595-260	-0000-7200-4300-56	600-0 A	DDT'NL CHARGE	59.99
				Warrant Total	\$59.99
656637	R533	036680	MADERA COMMUN	NITY HOSPITAL	
143024	01-0000-260	-0000-7150-5800-69	000-0		242.19
				Warrant Total	\$242.19
656638	R533	042629	J W MYERS, INC		
140731	01-0025-490	-1305-1000-4300-00	000-0		33.78
				Warrant Total	\$33.78
656639	R533	047550	PETERS BROS. NUF	RSERY	
140429		-0000-8110-4300-00	000-0		543.24
				Warrant Total	\$543.24
656640	R533	047668	PETE'S SPORT SHO	P, INC.	
141096	01-0000-390-	-1215-2700-4300-00	000-0		5,268.81
				Warrant Total	\$5,268.81
656641	R533	913520-2	HOME DEPOT CREI	DIT SERVICES	
140072	01-8150-450-	-0000-8110-4300-00	000-0 C	REDIT	-134.75
140072	01-8150-450-	-0000-8110-4300-00	000-0		-5.79
140072	01-8150-450-	-0000-8110-4300-00	000-0		16.14
140072	01-8150-450-	-0000-8110-4300-00	000-0		29.20
140072	01-8150-450-	-0000-8110-4300-00	000-0		281.25
140072		-0000-8110-5620-00		REDIT	-8.98
140072		-0000-8110-5620-00			-0.39
140072		-0000-8110-5620-00			1.08
140072		-0000-8110-5620-00			1.95
140072	01-8150-450-	-0000-8110-5620-00	000-0	Wannant Tatal	18.75
				Warrant Total	\$198.46
656642	R533	935660	LINCOLN EQUIPME	ENT	
140425		-0000-8200-4300-51			95.44
140425		-0000-8200-4300-51			481.58
140425		-0000-8200-4300-51			1,020.28
140425		-0000-8200-4300-51			1,193.62
140425	01-0000-450-	-0000-8200-4300-51	70-0		1,193.62
				Warrant Total	\$3,984.54

Madera Unified School District

Report Date: 06/30/2014

Commercial Warrant Listing

For Warrants Dated 06/30/2014 to 06/30/2014

Page 2 of 29

Check/Warr#	Register #	Payee #	Payee Name		
PO #	Account #			Description	Amoun
656643	R533	976150-3	HOME DEPOT	CREDIT SERVICES	
140030	01-0000-470	-0000-8210-4300	-0000-0		157.4
140030	01-0000-470	-1200-1000-4310	-0000-0		42.5
140035	01-0000-360	-0000-8210-4300	-0000-0		18.5
141308	01-9316-400	-0000-8500-6200	-0000-0		450.2
141769	01-3550-490	-3831-1000-4310	-0000-0		31.6
141769	01-3550-490	-3831-1000-4310	-0000-0		143.9
				Warrant Total	\$844.3
656644	R533	995890	IMAGE 2000		
140026	01-0000-260	-0000-7300-5650	-5550-0		1,369.8
140039	01-0000-580	-1200-2700-5650	-0000-0		661.2
140056	01-0000-440	-1200-2700-5650	-0000-0		3.0
140100	01-0000-670	-1200-2700-5650	-0000-0		598.7
140102	01-0000-470	-1200-2700-5650	-0000-0		426.3
140231	01-0000-420	-1200-1000-5650	-0000-0		623.9
140236	01-0000-650	-1200-2700-5650	-0000-0		558.4
140438	01-0000-400	-1300-2700-5650	-0000-0		2,318.4
140480	01-0000-310	-1200-2700-5650	-0000-0		442.5
140701	01-0000-300	-1200-2700-5650	-0000-0		1,298.3
140759	01-0000-490	-1300-2700-5650	-0000-0		2,643.9
140881	01-0000-620	-1200-2700-5650	-0000-0		725.7
140978	01-0000-290	-1200-2700-5650	-0000-0		735.8
143919	01-0000-260	-0000-7400-5800	-5260-0		447.5
				Warrant Total	\$12,853.9
656645	R533	999000	IMAGE 2000		
140891	01-0000-560	-1200-2700-5650	-0000-0		3,582.5
				Warrant Total	\$3,582.5

Report Date: 06/30/2014

Madera Unified School District

Commercial Warrant Listing

Check/Warr#	Register #	Payee #	Payee Name		
PO #	Account #			Description	Amount
656646	R533	090230-1	LOWE'S		
140073	01-8150-450-0	0000-8110-4300	-0000-0		-11.25
140073	01-8150-450-0	0000-8110-4300	-0000-0		5.46
140073	01-8150-450-0	0000-8110-4300	-0000-0		7.13
140073	01-8150-450-0	0000-8110-4300	-0000-0		11.25
140073	01-8150-450-0	0000-8110-4300	-0000-0		11.25
140073	01-8150-450-0	0000-8110-4300	-0000-0		13.08
140073	01-8150-450-0	0000-8110-4300	-0000-0		16.29
140073	01-8150-450-0	0000-8110-4300	-0000-0		18.42
140073	01-8150-450-0	0000-8110-4300	-0000-0		18.66
140073	01-8150-450-0	0000-8110-4300	-0000-0		22.55
140073	01-8150-450-0	0000-8110-4300	-0000-0		26.65
140073	01-8150-450-0	0000-8110-4300	-0000-0		27.14
140073	01-8150-450-0	0000-8110-4300	-0000-0		27.36
140073	01-8150-450-0	0000-8110-4300	-0000-0		30.76
140073	01-8150-450-0	0000-8110-4300	-0000-0		31.44
140073	01-8150-450-0	0000-8110-4300	-0000-0		31.72
140073	01-8150-450-0	0000-8110-4300	-0000-0		32.46
140073	01-8150-450-0	0000-8110-4300	-0000-0		35.45
140073		0000-8110-4300			38.38
140073	01-8150-450-0	0000-8110-4300	-0000-0		41.02
140073		0000-8110-4300			43.47
140073		0000-8110-4300			43.55
140073		0000-8110-4300			44.84
140073		0000-8110-4300			46.28
140073		0000-8110-4300			63.21
140073		0000-8110-4300			74.40
140073		0000-8110-4300			77.82
140073		0000-8110-4300			151.10
140073		0000-8110-4300			172.11
140073		0000-8110-4300			189.75
140073		0000-8110-4300			382.18
140073		0000-8110-4300			581.09
141093		215-2700-4300			141.21
142939	01-0000-600-1	215-2700-4300	-0000-0		41.00
				Warrant Total	\$2,487.23
656647	R533	090230-1	LOWE'S		
140073	01-8150-450-0	0000-8110-4300	-0000-0		23.53
140073	01-8150-450-0	0000-8110-4300	-0000-0		32.70
140073	01-8150-450-0	0000-8110-4300	-0000-0		340.72
				Warrant Total	\$396.95
656648	R533	091802	Global Web Tech	analogy I I C	
141033		200-1000-4310-		mology LLC	2 047 05
111033	01-0010-300-1	200-1000-4310	0733-0	Warrant Total	2,967.95 \$2,967.95
					\$2,967.95
656649	R533	092119	Link 3 Integration	n, Inc	
140068	01-8150-450-0	0000-8110-5640-	-0000-0		215.00
				Warrant Total	\$215.00

Report Date: 06/30/2014

Madera Unified School District

Page 4 of 29

Commercial Warrant Listing

Check/Warr#	Register #	Payee #	Payee Name	
PO #	Account #		Description	Amoun
656650	R533	092494	Highlands Energy Solutions	
144138	01-6230-260	-0000-8500-6200	-0000-0	17,370.00
			Warrant Total	\$17,370.00
656651	R534	053992-1	SAVE MART SUPERMARKET	
141108	01-0640-400	-1300-1000-4310	-0000-0	379.47
141109	01-0000-400	-1342-1000-4310	-0000-0	718.15
141329	01-0000-490	-1342-1000-4310	-0000-0	317.29
			Warrant Total	\$1,414.91
656652	R534	055248	SERVI-TECH CONTROLS, INC	
140502	01-8150-450	-0000-8110-4300	-0000-0	343.31
			Warrant Total	\$343.31
656653	R534	057115	SONITROL OF FRESNO	
140432	01-8150-450-	-0000-8110-5630	-0000-0	138.00
140432	01-8150-450-	-0000-8110-5630	-0000-0	162.30
140432	01-8150-450	-0000-8110-5630	-0000-0	173.89
140572	01-0000-260	-0000-8300-5800	-5600-0	23,290.95
			Warrant Total	\$23,765.14
656654	R534	060697	TECO PRODUCTS COMPANY	
140077	01-8150-450-	-0000-8110-4300	-0000-0	480.25
			Warrant Total	\$480.25
656655	R534	062585-1	UNISOURCE WORLDWIDE, INC.	
140045	01-0000-260-	-0000-7550-4300		166.75
140045	01-0000-260-	-0000-7550-4300	-5700-0	258.12
140045	01-0000-260-	-0000-7550-4300	-5700-0	616.03
140045	01-0000-260-	-0000-7550-4300	-5700-0	1,790.68
140045	01-0000-260-	-0000-7550-4300	-5700-0	2,371.41
			Warrant Total	\$5,202.99
656656	R534	062676	UNITED PARCEL SERVICE	
140097	01-0000-260-	-0000-7200-5910	-5600-0	183.25
			Warrant Total	\$183.25
656657	R534	064030	VALLEY IRON INC.	
140525	01-8150-450-	-0000-8110-4300		85.92
144089	01-7010-490-	1305-1000-4310	-0000-0	1,475.15
			Warrant Total	\$1,561.07

Report Date: 06/30/2014

Madera Unified School District

Commercial Warrant Listing

Check/Warr#	Register #	Payee #	Payee Name		
PO #	Account #	,5,	~	Description	Amount
656658	R534	064857	VINCENT COM	MUNICATIONS INC.	
140107	01-0000-450-	0000-8200-4300			127.73
140107	01-0000-450-	0000-8200-5640)-0000-0		45.00
140476	01-0000-260-	0000-8300-4300)-2550-0		15.12
140476	01-0000-260-	0000-8300-4300)-2550-0		15.12
140476	01-0000-260-	0000-8300-4300)-2550-0		39.57
140476	01-0000-260-	0000-8300-4300)-2550-0		437.40
140476	01-0000-260-	0000-8300-4400)-2550-0		272.16
140476	01-0000-260-	0000-8300-5640	0-2550-0		60.00
140476	01-0000-260-	0000-8300-5640	0-2550-0		60.00
140476	01-0000-260-	0000-8300-5640	0-2550-0		60.00
				Warrant Total	\$1,132.10
656659	R534	890086-1	TROXELL COM	MUNICATIONS	
143755		1200-1000-4385		WIGNICATIONS	2,732.40
144109		1200-1000-430			518.40
144107	01-0000-420-	1200-1000-4510	7-0000-0	Warrant Total	\$3,250.80
				warrant rotar	\$3,230.80
656660	R534	890447-1	SCHOLASTIC IN	NC	
143141	01-3010-580-	1200-1000-4310)-4200-4		84.00
143141		1200-1000-4310			1,200.00
143145	01-3010-580-	1200-1000-4200	0-4200-4		1,105.00
				Warrant Total	\$2,389.00
656661	R534	910291	SWIM SUITS W	EST	
143437	01-0000-400-	1315-4200-4310	0-0000-0		254.88
*				Warrant Total	\$254.88
656662	R534	913230-1	TOTAL FILTRA	TION SERVICES, INC	
140493		0000-8110-4300		HON SERVICES, INC	163.94
140493		0000-8110-4300			957.77
110175	01 0150 150	0000 0110 1500	0000 0	Warrant Total	\$1,121.71
.2 3/2/0 5/2					51,121./1
656663	R534	915780-1	WEST COAST A	RBORISTS, INC	
143781	14-0010-570-	0000-8110-5800	0-0000-0		1,500.00
				Warrant Total	\$1,500.00
656664	R534	916330	SOLUTION TRE	E	
142449	01-0900-600-	1200-1000-5200	-0000-0		421.43
142449	01-0900-600-	1200-1000-5200	-0000-0		421.43
142449	01-0900-600-	1200-1000-5200	-0000-0		421.43
142449	01-0900-600-	1200-1000-5200	-0000-0		421.43
142449	01-0900-600-	1200-1000-5200	-0000-0		842.86
142449	01-0900-600-	1200-2700-5200	-0000-0		207.57
142449	01-0900-600-	1200-2700-5200	-0000-0		207.57
142449	01-0900-600-	1200-2700-5200	-0000-0		207.57
142449	01-0900-600-	1200-2700-5200	-0000-0		207.57
142449	01-0900-600-	1200-2700-5200	-0000-0		415.14
				Warrant Total	\$3,774.00
656665	R534	922900-1	SCHOLASTIC IN	√C	
143170		1200-1000-4310			207.90
			-	Warrant Total	\$207.90
					Φ201.70

Report Date: 06/30/2014

Madera Unified School District

Commercial Warrant Listing

For Warrants Dated 06/30/2014 to 06/30/2014

Page 6 of 29

Check/Warr#	Register #	Payee #	Payee Name		
PO #	Account #			Description	Amount
656666	R534	931660-1	SEHI COMPUTE	R PRODUCTS INC	
143423	01-0910-490	0-1300-1000-4485	-0000-0		284.90
143423	01-3010-490	0-1300-1000-4485	-4250-3		308.45
143423	01-3010-490	0-1300-1000-4485	-4250-4		1,082.53
143754	01-1100-340	0-1200-1000-4385	-6500-0		4,698.54
143940	01-0000-260	0-0000-2140-4385	-6040-0		1,281.42
144108	01-0000-420	-1200-1000-4310	-0000-0		854.28
				Warrant Total	\$8,510.12
656667	R534	995140	VALLEY FEED		
140738	01-0025-490	-1305-1000-4300	-0000-0		43.65
140738	01-0025-490	-1305-1000-4300	-0000-0		165.86
140738	01-0025-490	-1305-1000-4300	-0000-0		206.50
				Warrant Total	\$416.01
656668	R534	997900-2	TULARE COUN	TY OFFICE OF ED	
143457	01-0000-260	-1110-2140-5200	-6220-0		50.00
143458	01-0000-260	-1110-2140-5200	-6220-0		50.00
143510	01-0000-260	-1110-2140-5200	-6220-0		50.00
143510	01-0000-260	-1110-2140-5200	-6220-0		50.00
				Warrant Total	\$200.00
656669	R534	087124-1	ULINE		i k
144106	01-0000-260	-0000-7540-4300	-5850-0		265.98
				Warrant Total	\$265.98

Report Date: 06/30/2014

Madera Unified School District

Commercial Warrant Listing

Check/Warr#	Register #	Payee #	Payee Nam	e			
PO #	Account #				Description	Ar	nount
656670	R534	087128-1	WAL MAR	T CO	MMUNITY		
140773	12-6105-260-0	0001-1000-4310-0	000-0			2	259.99
140773	12-6105-260-0	0001-2100-4300-0	000-0			2,3	39.91
140774	12-9226-260-0	0001-1000-4310-0	000-0			2,2	237.76
140807	01-0010-400-1	300-1000-4310-4	090-0			9	37.11
140837	01-6010-290-1	200-1000-4310-0	735-0			.5	507.47
140838	01-6010-310-1	200-1000-4310-0	735-0			.5	45.25
140839	01-6010-630-1	200-1000-4310-0	735-0			4	51.59
140840	01-6010-320-1	200-1000-4310-0	735-0			6	500.56
140841	01-4124-360-1	200-1000-4310-0	740-0				93.68
140842	01-6010-380-1	200-1000-4310-0	735-0			5	80.43
140845	01-6010-440-1	200-1000-4310-0	735-0			2	280.98
140846	01-6010-460-1	200-1000-4310-0	735-0			5	35.66
140847	01-4124-620-1	200-1000-4310-0	740-0			7	32.73
140849	01-6010-650-1	200-1000-4310-0	735-0			5	64.15
140850	01-4124-520-1	200-1000-4310-0	740-0				70.64
140851	01-6010-580-1	200-1000-4310-0	735-0			5	87.44
140852	01-6010-390-1	200-1000-4310-0	735-0			2	05.76
140853	01-4124-560-1	200-1000-4310-0	740-0			5	89.08
140854	01-4124-400-1	300-1000-4310-0	740-0			3	35.80
140855	01-4124-490-1	300-1000-4310-0	740-0			3	85.21
140856	01-4124-570-3	3200-1000-4310-0	740-0			5	84.32
140908	01-0000-620-1	200-1000-4310-0	000-0			3	14.96
140916	01-0010-570-3	3200-1000-4310-4	090-0			3	47.71
141244	01-6500-260-5	5770-1110-4310-0	000-0			1	76.49
141246	01-0605-570-3	3200-1000-4310-0	000-0			1	69.52
141331	01-0000-490-1	342-1000-4310-0	000-0				66.19
141656	01-0000-400-1	540-1000-4310-0	000-0				70.82
141802	12-9170-260-0	0001-1000-4310-7	910-0				40.01
142591	01-0000-600-1	200-1000-4310-0	000-0			1	12.45
143109	01-0000-600-1	200-1000-4310-0	000-0			1	25.78
					Warrant Total	\$14,8	49.45
6566 5 1	D.52.4	000055	WW 00 01	IDDI XI			
656671	R534	090057	WILCO SU	PPLY			14.00
140494		0000-8110-4300-0					14.88
140494		0000-8110-4300-0					39.28
140494		0000-8110-4300-0					50.40
140494		0000-8110-4300-0					65.32
140494		0000-8110-4300-0					07.55
140494		0000-8110-4300-0					30.57
140494		0000-8110-4300-0					82.99
140494		0000-8110-4300-0					60.57
140494	01-8150-450-0	0000-8110-4300-0	000-0				56.45
					Warrant Total	\$2,4	08.01
656672	R534	090060	WESTERN	AG &	TURF		
140164	01-8150-450-0	0000-8110-4300-0	000-0			3,4	62.74
140164	01-8150-450-0	0000-8110-4300-0	000-0				33.44
					Warrant Total		96.18

Report Date: 06/30/2014

Madera Unified School District

Commercial Warrant Listing

Check/Warr# PO #	Register # Account #	Payee #	Payee Name	Description	Amour
		000069.1	UNIVERSAL SPE		Amour
656673	R534	090068-1 0-0000-8110-4300		ECIALITIES INC	-62.9
140491					
140491		0-0000-8110-4300			-62.9
140491		0-0000-8110-4300			-62.9
140491		0-0000-8110-4300			46.6
140491		0-0000-8110-4300			53.8
140491		0-0000-8110-4300			70.0
140491		0-0000-8110-4300			117.9
140491		0-0000-8110-4300			255.5
140491	01-8150-450	0-0000-8110-4300	0-0000-0	**** *********************************	377.7
				Warrant Total	\$732.8
656674	R534	090072-1	UNISOURCE WO	ORLDWIDE INC	
140523	01-8150-450	0-0000-8110-4300	0-0000-0		340.4
140523	01-8150-450	0-0000-8110-5640	0-0000-0		80.0
143927	01-0000-000	0-0000-0000-9320	0-0000-0		441.7
				Warrant Total	\$862.1
656675	R534	090076	TARGET SPECIA	LTY PRODUCTS	
140433		0-0000-8220-4300			60.9
140433	01-0000-450	0-0000-8220-4300	-0000-0		143.7
140433	01-0000-450	0-0000-8220-4300	-0000-0		741.1
140433		0-0000-8220-4300			1,619.7
				Warrant Total	\$2,565.6
656676	R534	090077	TORRES FENCE	CO INC	
140521		0-0000-8110-4300		co., nve	480.4
110321	01 0130 130	0000 0110 1500	0000 0	Warrant Total	\$480.4
656677	R534	090163-1	School Services of	California	
143233		090103-1 0-0000-7300-5200		Camonia	270.0
143233	01-0000-200	1-0000-7300-3200	-3330-0	Warrant Total	\$270.0
				Warrant Total	\$270.0
556678	R534	090472-1	UNITED RENTAL	LS NORTHWEST, INC.	
140524	01-8150-450	0-0000-8110-5620	0-0000-0		113.4
140524	01-8150-450	0-0000-8110-5620	0-0000-0		119.4
140524	01-8150-450	0-0000-8110-5620	-0000-0		185.1
140524	01-8150-450	0-0000-8110-5620	0-0000-0		197.0
140524	01-8150-450	0-0000-8110-5620	0-0000-0		226.9
				Warrant Total	\$842.0
656679	R534	090549-1	READING AND I	BEYOND	
142499)-1110-1000-5100			55.0
142499		-1110-1000-5100			385.0
142499)-1110-1000-5100			3,190.0
and the statement of th			200 200	Warrant Total	\$3,630.0
656680	R534	090565-1	US AIRCONDITION	ONING DISTRIBUTORS, INC	
140522		0-0000-8110-4300		OTHER DISTRIBUTORS, INC	614.8
	01 0130-430	. 5500 0110-4500	00000		014.0

Madera Unified School District

Report Date: 06/30/2014

Commercial Warrant Listing

For Warrants Dated 06/30/2014 to 06/30/2014

Page 9 of 29

Check/Warr#	Register #	Payee #	Payee Name		
PO#	Account #			Description	Amoun
656681	R534	065586-1	WARD'S NATUR	AL SCIENCE	
144113	01-0010-490-	-1385-1000-4310	-6560-0		462.72
144114	01-0010-490-	-1385-1000-4310	-6560-0		1,259.46
				Warrant Total	\$1,722.18
656682	R534	091040	TEACHERS' CU	RRICULUM INSTITUTE	
143107	01-0900-600-	-1200-1000-4310	-0000-0		904.00
143107	01-0900-600-	-1200-1000-4310	-0000-0		2,240.94
				Warrant Total	\$3,144.94
656683	R534	091476	CALIFORNIA AS	SOCIATION OF LATINO SUPERINTENDENTS	
144189	01-0000-260-	-0000-7110-5200	-5660-0	M.VELARDE-GARCIA	450.00
				Warrant Total	\$450.00
656684	R534	091659	Supplemental Hea	Ith Care	
141581	01-0000-260-	-0000-3140-5800	-6660-0		826.72
141581	01-0000-260-	-0000-3140-5800	-6660-0		934.72
				Warrant Total	\$1,761.44
656685	R534	091761	SteamRite Carpet	and Upholstery Cleaning	
144160	01-0000-400-	-1300-1000-5800	-0000-0		2,060.00
				Warrant Total	\$2,060.00
656686	R534	091765	WestCoast Produc	ts & Design LLC	
144193	01-3550-400-	-3830-1000-4310	-0000-0		3,914.79
144193	01-9170-400-	-1300-1000-4310	-7340-0		173.94
				Warrant Total	\$4,088.73
656687	R534	091794	Scrubber City, Inc		
140512	01-8150-450-	-0000-8110-4300	-0000-0		71.60
				Warrant Total	\$71.60
656688	R534	092004	Sunbelt Rentals		
140505	01-0000-450-	-0000-8220-5620	-0000-0		120.00
				Warrant Total	\$120.00
656689	R534	092082	UniFirst		
140105	01-0000-450-	-0000-8220-5805	-0000-0		321.46
140105	01-0000-450-	-0000-8220-5805	-0000-0		524.37
140105	01-0000-450-	-0000-8220-5805	-0000-0		756.30
140105	01-0000-450-	-0000-8220-5805	-0000-0		909.59
140105	01-0000-450-	-0000-8220-5805	-0000-0		1,164.93
				Warrant Total	\$3,676.65
656690	R534	092262	White, Terry		
141984	01-0000-280-	-0000-3600-5800	-6940-0		4,000.00
				Warrant Total	\$4,000.00

Report Date: 06/30/2014

Madera Unified School District

Commercial Warrant Listing

Check/Warr#	Register #	Payee #	Payee Name		
PO #	Account #			Description	Amount
656691	R534	092325	Waxie's Sanitary	/ Supply	
143843	14-0010-290-	-0000-8110-5630	-0000-0		1,034.67
143843	14-0010-300-	-0000-8110-5630	-0000-0		886.02
143843	14-0010-310-	-0000-8110-5630	-0000-0		1,034.68
143843	14-0010-400-	-0000-8110-5630	-0000-0		3,115.82
143843	14-0010-420-	-0000-8110-5630	-0000-0		1,183.33
143843	14-0010-440-	-0000-8110-5630	-0000-0		737.37
143843	14-0010-460-	-0000-8110-5630	-0000-0		886.02
143843	14-0010-470-	-0000-8110-5630	-0000-0		1,480.64
143843	14-0010-480-	-0000-8110-5630	-0000-0		1,034.68
143843	14-0010-490-	-0000-8110-5630	-0000-0		4,354.60
143843	14-0010-520-	-0000-8110-5630	-0000-0		1,183.33
143843	14-0010-570-	-0000-8110-5630	0-0000-0		1,034.68
143843	14-0010-580-	-0000-8110-5630	0-0000-0		1,034.68
143843	14-0010-620-	-0000-8110-5630	-0000-0		588.72
143843	14-0010-630-	-0000-8110-5630	-0000-0		886.02
143843	14-0010-650-	-0000-8110-5630	0-0000-0		886.02
143843	14-0010-670-	-0000-8110-5630	-0000-0		886.02
				Warrant Total	\$22,247.30
<<	D 524	002227.1	EDEGNO DA GU	FIC UNIVERSITY	
656692	R534	092327-1	-2	FIC UNIVERSITY	750.00
144041		-1200-2700-5200			375.00
144056		-1200-2700-5200			
144069		-0000-2150-5200			375.00
144069		-1300-1000-5200			375.00
144069		-1300-2700-5200			1,125.00
144069		-1300-3110-5200			375.00
144069		-1300-8300-5200			2,250.00
144144	01-0000-520-	-1200-2700-5200	1-0000-0	Wasser Tradel	750.00
				Warrant Total	\$6,375.00
656693	R534	092449	Scoreboard Serv	rice Company	
143668	01-0045-490-	-1315-4200-4400	0-0000-0		45.00
143668	01-0045-490-	-1315-4200-4400	0-0000-0		2,760.00
				Warrant Total	\$2,805.00
656694	R534	092453	SASE Company		
143717		-0000-8220-4400			1,005.25
143/17	01-0000-430-	-0000-8220-4400	J-0000-0	Warrant Total	\$1,005.25
				warrant Total	\$1,003.23
656695	R534	092486	S & S WORLD	WIDE	
144059	01-0000-260-	-1270-1000-4310	0-0000-0		2,746.26
				Warrant Total	\$2,746.26
656696	R534	092499-1	URBAN FUTU	RES INC	
144190		-0000-7200-5800		SERVICES POLL	4,799.75
144170	01-0000-200-	-0000-7200-3000	7-3000-0	Warrant Total	\$4,799.75
				Transmit Lotal	97,177,13
656697	R535	910197-1	AT&T		
	01-0000-260-	-0000-7200-5920	0-5050-0		37.58
				Warrant Total	\$37.58

Report Date: 06/30/2014

Madera Unified School District

Commercial Warrant Listing

Check/Warr# PO#	Register # Account #	Payee #	Payee Name	Description	Amount
155 190 00		982001-1	VERIZON WIRELE		Amoun
656698	R535	982001-1 -0000-7150-5930		233	76.02
		-0000-7150-5930			38.01
	8 2 8 8 9 9 9 9 9 9	-0000-7130-3930	1 557 27 27 27		38.01
		-0000-7400-5925			37.95
		-0000-8200-5925			108.38
		-0000-3900-5925			424.71
	01 0010 200	0000 2700 2720		Warrant Total	\$723.08
656699	R535	905910	CHEVRON AND T	EXACO	
	01-0000-400	-1315-4200-4344	-0000-0		123.78
	01-0000-400	-1315-4200-4344	-0000-0		296.49
	01-0000-400	-1315-4200-4344	-0000-0		311.78
	01-0000-490	-1300-2700-5200	0-0000-0		89.26
	01-0000-490	-1300-2700-5200	0-0000-0		153.94
	01-0000-490	-1300-2700-5200	0-0000-0		258.61
		-0000-3600-4344			75.84
		-0000-3600-4344			252.78
	01-7230-280	-0000-3600-4344	-6930-0	Warrant Total	494.52 \$ 2,057.00
(5(50)	D.525	000500			\$2,037.00
656700	R535 01-0000-260	090520 -0000-7200-5300	STATE OF CALIFO 0-5600-0	ORNIA	20.00
	01 0000 200	7200 2300	2000	Warrant Total	\$20.00
656701	R536	167	ANA D. CARRILLO)	
	01-0900-260	-0000-2150-5200	-0000-0		57.56
				Warrant Total	\$57.56
656702	R536	334	ELVIRA VICTORIA	A BANDY	
	12-9226-260	-0001-1000-5200	0-0000-0		414.16
				Warrant Total	\$414.16
656703	R536	470	JEFFREY PETER B	ESSEY	
	01-0000-460	-1200-1000-4310	-0000-0		109.83
				Warrant Total	\$109.83
656704	R536	7911	HILARY CAMPBE	LL	
	01-0000-260	-1110-2130-5200	-6220-0		97.44
				Warrant Total	\$97.44
656705	R536	8442	JULIE ANN CLARI	ζ.	
	01-6500-260	-5770-1110-5200	-0000-0		570.00
				Warrant Total	\$570.00
656706	R536	1030	SARAH O COLOM	ER	
	01-9170-420	-1200-1000-5800	-0000-0		78.83
				Warrant Total	\$78.83
656707	R536	1056	JUANITA CONTR	ERAS	
	01-0900-260	-0000-2150-5200	-0000-0		61.19
				Warrant Total	\$61.19

Report Date: 06/30/2014

Madera Unified School District

Commercial Warrant Listing

Check/Warr# PO#	Register # Account #	Payee #	Payee Name	Description	Amount
		1252	IRENE L. DAVIS		Amount
656708	R536	1252 1255-1000-5200			127.23
	01-1100-200-	1233-1000-3200	7-0230-0	Warrant Total	\$127.23
<<	D. #24	1.505	MARKA E DELLA		4
656709	R536	1535 0000-7200-5200	MARIA E DE LA	CERDA	12.88
	01-0393-200-	0000-7200-3200	7-3000-0	Warrant Total	\$12.88
		Value 1 1 1 1 1 1 1 1 1 1 1 1 1 1 1 1 1 1 1			Ø12.00
656710	R536	7770	JACQUELINE M.	DIAMOND	44.04
	01-6500-260-	5770-1190-5200	0-0000-0	Warrant Total	44.24
				warrant rotar	\$44.24
656711	R536	1702	JAMES FOSTER		
	01-0000-450-	0000-8200-5200	0-0000-0	W	62.72
				Warrant Total	\$62.72
656712	R536	1717	JULIE MELINDA	FRANICH	
	01-5640-260-	0000-3140-5200)-0000-2		57.23
				Warrant Total	\$57.23
656713	R536	7786	TOMAS SETH GA	ALVAN	
	01-0000-260-	0000-7700-5200	0-5050-0		364.56
				Warrant Total	\$364.56
656714	R536	8322	SABRINA R. HOI	LGUIN	
	01-3725-490-	1300-1000-4310	0-0000-3		15.52
	01-3725-490-	1300-1000-4310	0-0000-3		38.60
				Warrant Total	\$54.12
656715	R536	1977	JOANNE M. GLA	NTZ	
	01-0610-260-	1300-0000-8699	9-6260-0		68.00
				Warrant Total	\$68.00
656716	R536	2149	JANET SEVOR G	ROSSNICKLAUS	
000,10		1110-2130-5200			712.03
				Warrant Total	\$712.03
656717	R536	2316	LAURENE MARI	E HENSI E	
030717		1110-2130-5200		E HERODE	110.88
	01 0000 200	2.00 0200	0220	Warrant Total	\$110.88
(5(719	D.526	2640	CDECODY STEV	EN IOINGON	
656718	R536	2640 1110-2130-5200	GREGORY STEV	EN JOHNSON	48.61
	01-0000-200-	1110-2130-3200	7-0220-0	Warrant Total	\$48.61
					\$40.01
656719	R536	3024 5770 1100 5200	DEBRA DIANE L	OPEZ	17.37
	01-6500-260-3	5770-1190-5200	J-0000-0	Wannant Total	16.46
				Warrant Total	\$16.46
656720	R536	3326	JOHN HEATH MO	CCLURE	
	01-6500-260-	5770-1190-5200	0-0000-0	W	15.51
				Warrant Total	\$15.51

Report Date: 06/30/2014

Madera Unified School District

Commercial Warrant Listing

Check/Warr# PO #	Register # Account #	Payee #	Payee Name	Description	Amount
656721	R536	3355	REBECCA L. MCHA		7xiii vuit
030721		-5770-1110-431(IIIL I	41.14
		-5770-1190-5200			5.04
		-5770-1190-5200			107.52
				Warrant Total	\$153.70
					Ψ133.70
656722	R536	3778		OBERTI-DESMOND	
	12-9226-260-	-0001-1000-5200	J-7910-0	W	236.32
				Warrant Total	\$236.32
656723	R536	4020	CAROL PETRUCCI		
	01-1100-260-	-1255-1000-5200)-6250-0		48.72
				Warrant Total	\$48.72
656724	R536	4121	NORBERTO PUEN	ΓE	
		-0000-3160-5200			42.56
		-0000-3160-5200			101.92
				Warrant Total	\$144.48
(5(505	D.526	26002645	DEDUCAL DRAW		
656725	R536	26002645	REBECCA BRAY		100.00
	01-3725-490-	1300-1000-4310	J-0000-3	Warrant Total	199.80
				Warrant Total	\$199.80
656726	R536	26002697	Theresa M Reilly		
	01-0000-260-	1205-1000-5200	0-0000-0		240.80
				Warrant Total	\$240.80
656727	R536	4456	MELINDA MARIE R	RODRIGUEZ	
	01-0000-260-	0000-7400-5200			37.00
				Warrant Total	\$37.00
(5(729	D.52(1756	CHEDDY AND IDTER	COHOLEAN DE	40.100
656728	R536	4756 1205-1000-5200	SHERRY ANNETTE	SCHOETTLER	60.44
	01-0000-200-	1203-1000-3200	J-0000-0	Warrant Total	69.44
				warrant Total	\$69.44
656729	R536	4795	RITA ELLEN SELM	ON	
		0000-7390-5200			50.40
	01-0000-260-	0000-7390-5200	0-6950-0		77.02
				Warrant Total	\$127.42
656730	R536	7934	MARY SIEGL		
	01-0000-260-	0000-7400-5200	0-5260-0		50.40
				Warrant Total	\$50.40
656731	R536	4924	CHELLA COLLZ		
030731		1200-1000-5800	SHEILA SOLIZ		49.00
	01-7170-420-	1200-1000-3800	-0000-0	Warrant Total	48.00
				warrant 10tai	\$48.00
656732	R536	4953	JENNIFER KAYE SF	PEELMON	
	01-0000-260-	1110-2130-5200	-6220-0		98.52
				Warrant Total	\$98.52
656733	R536	5112	MONICA J. TERAN		
		5770-1190-5200			59.92
				Warrant Total	\$59.92

Page 14 of 29

Fiscal Year: 2014

Report Date: 06/30/2014

Madera Unified School District

Commercial Warrant Listing

Check/Warr#	Register #	Payee #	Payee Name	Annual of an	
PO #	Account #			Description	Amount
656734	R536	7395	TERRIE L TIPTON		470.00
	01-4035-260-	-1110-1000-5200	-0000-4	Warrant Total	470.00
				warrant 10tai	\$470.00
656735	R536	5179	LAURA J TONEY		
		-3830-1000-5200			697.00
	01-9170-630-	-1200-1000-4310	-0000-0		24.73
				Warrant Total	\$721.73
656736	R536	5290	REBECCA J. VAGIN	Л	
	01-1100-260-	-1255-1000-5200	-6250-0		150.03
				Warrant Total	\$150.03
656737	R536	9206	SARAH E AUSLEY		
	01-1100-260-	-1255-1000-5200			26.32
				Warrant Total	\$26.32
656738	R536	5419	LORI KING		
030736		-1110-2140-5200-			15.57
	01-0900-200-	-1110-2140-3200	-0000-0	Warrant Total	\$15.57
					\$13.37
656739	R536	9456	ANGELA KAY VILI	LANUEVA	450.00
	01-4035-260-	-1110-1000-5200-	-0000-4	W T-4-1	470.00
				Warrant Total	\$470.00
656740	R536	9852	KRISTIE MARIE LE	YBA	
	01-3010-260-	-1110-2140-5200-	-4830-4		17.36
				Warrant Total	\$17.36
656741	R536	9878	ORLANDO EDOAR	DO BELLOMO	
	01-0000-260-	1155-2100-5200	-6250-0		45.92
				Warrant Total	\$45.92
656742	R536	26666022	LEILANI YASMINE	MONTALVO	
	01-0000-260-	-0000-7300-5200-			9.74
				Warrant Total	\$9.74
656743	R536	10144	MICHAEL DUANE	HENARD	
030743		.0000-7700-5200		TENARD	168.00
	01 0000 200	0000 1100 5200	3030 0	Warrant Total	\$168.00
	D.#44				
656744	R536	10181	JAIME BRAVO		10.04
	01-0000-260-	.0000-7700-5200	-5050-0	Wannant Tatal	19.04
				Warrant Total	\$19.04
656745	R536	10356	STEVEN MARK AL	EXANDER	
	01-0000-260-	-0000-7700-5200-	-5050-0		446.06
				Warrant Total	\$446.06
556746	R536	10358	MARK WILLIAM W	OODS	
	01-1100-260-	1255-1000-5200-	-6250-0		173.77
				Warrant Total	\$173.77

Report Date: 06/30/2014

14

Madera Unified School District

Commercial Warrant Listing

Check/Warr#	Register #	Payee #	Payee Name		
PO#	Account #			escription	Amour
656747	R536	10512	EBONY SHANAE H	AILEY	
		-5770-1190-5200			30.1
	01-6500-260	-5770-1190-5200	-0000-0		111.1
				Warrant Total	\$141.2
656748	R537	002642	AMERICAN MUSIC	CO.	
144188	01-1100-260	-1300-2700-5800	-6500-0		1,050.0
144188	01-1100-260	-1300-2700-5800	-6500-0		1,850.0
144188	01-1100-260	-1300-2700-5800	-6500-0		1,850.0
				Warrant Total	\$4,750.0
656749	R537	009528-2	CAL VALLEY PRIN	TING	
144157		-1300-1000-5800		11110	2,151.3
111137	01 0000 170	1500 1000 5000		Warrant Total	\$2,151.3
					~_, ~~
656750	R537	009850	CALIFORNIA DEPA		
144186	01-0000-260	-0000-7200-5800	-5600-0 ea	rned jan-mar	172.3
				Warrant Total	\$172.3
656751	R537	021282-1	EVANS FEED & LIV	ESTOCK SUPPLY	
140729	01-0025-490-	-1305-1000-4300	-0000-0		33.8
140729	01-0025-490-	-1305-1000-4300	-0000-0		78.1
140729	01-0025-490-	-1305-1000-4300	-0000-0		269.2
140729	01-0025-490-	-1305-1000-4300	-0000-0		1,312.4
143527	01-7010-490-	-1305-1000-4310	-0000-0		140.4
				Warrant Total	\$1,834.0
656752	R537	021875	FEDERAL EXPRESS	CORP.	
140024		-0000-7200-5910			42.2
140024		-0000-7200-5910			76.3
				Warrant Total	\$118.6
656753	R537	037780-1	CAL VALLEY PRIN	TING	
140171		-1200-1000-5800		TING	113.9
140536		-1215-4200-5800			22.6
140536		-1215-4200-5800			27.0
140536		-1215-4200-5800			45.3
140536		-1215-4200-5800			52.9
140536		-1215-4200-5800			70.2
140536		-1215-4200-5800			90.7
140536		-1215-4200-5800			166.3
143956		-1300-2700-5800			194.4
144187	01-9170-650-	-1200-1000-5800	-0000-0		706.3
				Warrant Total	\$1,489.8
556754	R537	916950	CENTRAL VALLEY	PRESORT	
140025		-0000-7200-5910			783.5
140025		-0000-7200-3910 -0000-7200-5910			4,437.6
110023	01 0000-200	0000 1200-3710	2000 0		7,437.0

Page 16 of 29

Fiscal Year: 2014

Report Date: 06/30/2014

Madera Unified School District

Commercial Warrant Listing

Check/Warr#	Register #	Payee #	Payee Name	Description	.
PO #	Account #	022001	CDE A FINE COL	Description	Amoun
656755	R537	923001 0-5770-1190-5800	CREATIVE COI	Y	100.00
142786					108.00
142786	01-0300-200)-5770-1190-580(J-0000-0	Waynest Tatal	162.00
				Warrant Total	\$270.00
656756	R537	924810	ANDY'S SPORT	S	
140927	01-0000-260	-0000-7150-5800)-6900-0		81.00
				Warrant Total	\$81.00
656757	R537	928990	CALIFORNIA D	DEPARTMENT OF JUSTICE	
141250		0-0000-7400-5842		May 2014	1,246.00
				Warrant Total	\$1,246.00
656758	R537	934910-1	CDW GOVERN	MENT INC	
140604		0-0000-7700-4300		WIEN I, HAC	772.07
140604		-0000-7700-4385 -0000-7700-4385			107.23
140604		-0000-7700-4385			107.23
140604		-0000-7700-4485			686.28
140004	01-0000-200	-0000-7700-0482	3-3030-0	Warrant Total	\$1,672.81
				Walfallt Total	\$1,072.01
656759	R537	937140-1		I SANITATION SUPPLY	
140156		-0000-8110-4300			74.52
140156		-0000-8110-4300			111.78
140156	01-8150-450	-0000-8110-4300	0-0000-0		299.54
				Warrant Total	\$485.84
656760	R537	967871	ACE FENCE CO	MPANY	
144128	01-0000-630	-0000-8110-5600	0-0000-0		1,074.00
144128	14-0010-630	-0000-8110-5600	0-0000-0		1,110.00
				Warrant Total	\$2,184.00
656761	R537	998290	APPLEBY & CO	OMPANY INC.	
140920	01-0000-260	-0000-7200-5885	5-5600-0	JUNE 2014	2,495.00
				Warrant Total	\$2,495.00
656762	R537	998920	FAMILY LEAD	ERSHIP INC	
142681		-1200-1000-4310		EKSIIII IIVC.	541.13
112001	01 1121 520	1200 1000 1510	. 0712 0	Warrant Total	\$541.13
(E(E(2	D 505	000000	ANG ED EGNO A		
656763	R537	090009-2	AUS FRESNO M	IC LOCKBOX	
141485		-0000-8200-5800			196.42
141485		-0000-8200-5800			196.42
141485		-0000-8200-5800			196.42
141485		-0000-8200-5800			196.42
141485	01-0000-450	-0000-8200-5800	J-0000-0	Wannant Total	196.42
				Warrant Total	\$982.10
656764	R537	090043		RIC MOTOR SERVICE	
140065		-0000-8110-4300			121.32
140065	01-8150-450	-0000-8110-4300	0-0000-0	W	391.60
				Warrant Total	\$512.92

Report Date: 06/30/2014

Madera Unified School District

Commercial Warrant Listing

Check/Warr#	Register #	Payee #	Payee Name		
PO#	Account #		De	escription	Amount
656765	R537	090048	CHARLES MC MUR	RY CO	
140515		0000-8110-4300			169.79
				Warrant Total	\$169.79
(5(7()	R537	090052-1	FASTENAL COMPA	NV	
656766 140159		090032-1		N I	25.54
140159		0000-8110-4300			664.98
140139	01-8130-430-	0000-8110-4300	-0000-0	Warrant Total	\$690.52
					0070.02
656767	R537	917800	DARDEN ARCHITEC	CTS, INC.	4.740.00
140566	40-0000-260-	0000-8100-5800	-0000-0		1,740.00
				Warrant Total	\$1,740.00
656768	R537	918030-1	BSK Associates		
140066	01-8150-450-	0000-8110-5800	-0000-0		51.00
140066	01-8150-450-	0000-8110-5800	-0000-0		68.00
				Warrant Total	\$119.00
656769	R537	902190-2	CENGAGE LEARNIN	J.C.	
143978		1110-1000-4310		10	11,761.20
143978		1110-1000-4310			7,350.75
143980		1110-1000-4310			7,350.75
143700	01 0710 200	1110 1000 1510	0000	Warrant Total	\$26,462.70
					520,1021 70
656770	R537	034805	DR ED LETOURNEA	L U	
140733	01-0025-490-	1305-1000-4300	-0000-0		79.50
				Warrant Total	\$79.50
656771	R537	021299-1	EWING IRRIGATION	N	
140157	01-8150-450-	0000-8110-4300	-0000-0		140.46
140157	01-8150-450-	0000-8110-4300	-0000-0		1,406.32
				Warrant Total	\$1,546.78
656772	R537	890956-1	EDUCATIONAL TES	CTING SERVICE	
142186		1110-1000-5800		THING SERVICE	3,389.40
112100	01 0000 200	1110 1000 2000	0010	Warrant Total	\$3,389.40
					Q2,203770
656773	R537	090634	Demsey, Filliger & As	sociates, LLC	
143205	01-0510-260-	0000-7200-5800	-5600-0		5,000.00
				Warrant Total	\$5,000.00
656774	R537	933810-1	ALLIED STORAGE (CONTAINERS, INC.	
141180	01-0000-450-	0000-8200-5620	-0000-0		15.34
				Warrant Total	\$15.34
656775	R537	090757-1	ERIC ARMIN INC		
143909		1110-1000-4310			4,678.45
143910		1110-1000-4310			4,678.45
145710	01 0710 200	1110 1000 4510	0000	Warrant Total	\$9,356.90
		402000000000000000000000000000000000000	900 000 000 000		<i>47,020.70</i>
656776	R537	091114	Acoustic Solutions Inc	b.	_0 = =
143391		0000-8210-4300			524.54
143391	01-0000-450-	0000-8210-4300	-0000-0	W	1,008.94
				Warrant Total	\$1,533.48

Report Date: 06/30/2014

Madera Unified School District

Page 18 of 29

Commercial Warrant Listing

Check/Warr#	Register #	Payee #	Payee Name		
PO#	Account #			Description	Amour
656777	R537	091495	BURRITO KING		
143010	01-0000-260	-0000-7150-5800	-6900-0		175.1
				Warrant Total	\$175.1
656778	R537	091643	Educational Resource	ee Consultants	
144181	01-0000-260	-0000-7200-5800	-5600-0		7,500.0
				Warrant Total	\$7,500.0
656779	R537	092100	Crop Production Ser	vices	
140740	01-0025-490	-1305-1000-4300	-0000-0		761.4
				Warrant Total	\$761.4
656780	R537	092301	Ace Elevator Load	Cest & Repair	
142402	01-8150-450-	-0000-8110-5640	-0000-0		395.0
142402	01-8150-450-	-0000-8110-5640	-0000-0		395.0
				Warrant Total	\$790.0
656781	R537	092412	Epic Sports, Inc.		
143977	01-0000-390-	1215-2700-4300	-0000-0		439.6
				Warrant Total	\$439.6
656782	R537	092464-1	AMS. NET		
143835	01-7405-260-	-0000-7700-5800	-0000-0		6.5
143835	01-7405-260-	-0000-7700-5800	-0000-0		2,216.4
143835	01-7405-260-	-0000-7700-5800	-0000-0		5,513.4
143835	01-7405-260-	0000-7700-5885	-0000-0		1.4
143835	01-7405-260-	0000-7700-5885	-0000-0		490.6
143835	01-7405-260-	0000-7700-5885	-0000-0		1,220.4
143835	01-9010-260-	0000-7700-5885	-5080-0		2.5
143835	01-9010-260-	0000-7700-5885	-5080-0		868.7
143835	01-9010-260-	0000-7700-5885	-5080-0		2,160.9
143835	01-9010-260-	0000-7700-6485	-5080-0		10.1
143835	01-9010-260-	0000-7700-6485	-5080-0		3,421.4
143835	01-9010-260-	0000-7700-6485	-5080-0		8,511.0
				Warrant Total	\$24,423.7

Page 19 of 29

Fiscal Year: 2014

Report Date: 06/30/2014

Madera Unified School District

Commercial Warrant Listing

Check/Warr#	Register #	Payee #	Payee Name		
PO #	Account #			Description	Amoun
656783	R537	092496	City of Madera		
144158	01-4124-300	-1200-1000-5800	-0740-0		53.18
144158	01-4124-360	-1200-1000-5800	-0740-0		53.18
144158	01-4124-400	-1300-1000-5800	-0740-0		53.19
144158	01-4124-470	-1200-1000-5800	-0740-0		53.18
144158	01-4124-490	-1300-1000-5800	-0740-0		53.19
144158	01-4124-560	-1200-1000-5800	-0740-0		53.19
144158	01-4124-570	-3200-1000-5800	-0740-0		53.19
144158	01-4124-620	-1200-1000-5800	-0740-0		53.18
144158	01-6010-290	-1200-1000-5800	-0735-0		53.18
144158	01-6010-310	-1200-1000-5800	-0735-0		53.18
144158	01-6010-320	-1200-1000-5800	-0735-0		53.18
144158	01-6010-380	-1200-1000-5800	-0735-0		53.18
144158	01-6010-390	-1200-1000-5800	-0735-0		53.18
144158	01-6010-420	-1200-1000-5800	-0735-0		53.18
144158	01-6010-440	-1200-1000-5800	-0735-0		53.18
144158	01-6010-460	-1200-1000-5800	-0735-0		53.18
144158	01-6010-520	-1200-1000-5800	-0735-0		53.18
144158	01-6010-580	-1200-1000-5800	-0735-0		53.18
144158	01-6010-600	-1200-1000-5800	-0735-0		53.18
144158	01-6010-630	-1200-1000-5800	-0735-0		53.18
144158	01-6010-650	-1200-1000-5800	-0735-0		53.18
144158		-1200-1000-5800			53.18
				Warrant Total	\$1,170.00
656784	R538	012248	CVT-CALIFOR	NIA S VALUED TRUST	
000701		-0000-0000-9514			1,929,657.80
		-0000-0000-9518			187,504.93
	01 0000 000			Warrant Total	\$2,117,162.7
656785	R538	046275-1	PG&E		
		-0000-8200-5520			159.90
		-0000-8200-5520			2,596.30
		-0000-8200-5520			3,391.40
		0000-8200-5520			4,801.68
		-0000-8200-5520			1,714.7
		-0000-8200-5520 -0000-8200-5520			1,820.00
		0-0000-8200-3320 0-0000-8200-5520			6,585.7
		0-0000-8200-3320 0-0000-8200-5520			318.38
		0-0000-8200-3320 0-0000-8200-5520			58.93
					4,939.7
		0-0000-8200-5520			
	01-0000-650	0-0000-8200-5520	-0000-0		4,214.07

Report Date: 06/30/2014

Madera Unified School District

Commercial Warrant Listing

Check/Warr#	Register #	Payee #	Payee Name		
PO#	Account #		I	Description	Amoun
656786	R538	944180	ALLIED WASTE SE	RVICES #917	
	01-0000-260	-0000-8200-5550	5600-0		296.66
	01-0000-290	-0000-8200-5550	0000-0		632.58
	01-0000-300	-0000-8200-5550	0000-0		546.78
	01-0000-310	-0000-8200-5550	0000-0		796.90
	01-0000-320	-0000-8200-5550	0000-0		364.52
	01-0000-350	-0000-8200-5550	0000-0		21.45
	01-0000-350	-0000-8200-5550	0000-0		69.90
	01-0000-360	-0000-8200-5550	0000-0		364.51
	01-0000-360	-0000-8200-5550	7910-0		31.27
	01-0000-380	-0000-8200-5550	0000-0		365.02
	01-0000-420	-0000-8200-5550	0000-0		546.78
	01-0000-440	-0000-8200-5550	0000-0		546.78
	01-0000-455	308.04			
	01-0000-460	796.90			
	01-0000-470	-0000-8200-5550	0000-0		589.68
	01-0000-490	-0000-8200-5550	0000-0		291.80
	01-0000-520	-0000-8200-5550	0000-0		546.78
	01-0000-530	-0000-8200-5550	0000-0		51.69
	01-0000-540	-0000-8200-5550	0000-0		51.69
	01-0000-560	-0000-8200-5550	0000-0		546.78
	01-0000-570	-0000-8200-5550	0000-0		223.95
	01-0000-580	-0000-8200-5550	0000-0		546.78
	01-0000-630	-0000-8200-5550	0000-0		796.90
	01-0000-650	-0000-8200-5550	0000-0		546.78
	01-0000-670	-0000-8200-5550	0000-0		632.58
	01-7230-280	52.72			
	01-7230-280	52.72			
	11-0010-260	-4110-8200-5550	0000-0		21.45
	13-5310-260	-0000-8200-5550	0000-0		1,147.38
				Warrant Total	\$11,787.77
656787	R538	944180-1	ALLIED WASTE SE	RV. #917	
000,0,		-0000-8200-5550			1,378.99
				Warrant Total	\$1,378.99
656788	R538	944180-2	ALLIED WASTE SV	CS #917	
	01-0000-390	-0000-8200-5550	0000-0		547.73
	01-0000-450	-0000-8200-5550	-0000-0		1,214.35
	01-0000-490	1,257.76			
	01-0000-600	-0000-8200-5550	-0000-0		711.65
	01-0000-620	-0000-8200-5550	-0000-0		711.65
				Warrant Total	\$4,443.14

Report Date: 06/30/2014

Madera Unified School District

Commercial Warrant Listing

Check/Warr#	Register #	Payee #	Payee Name	and the state of	Amoun
PO #	Account #			escription	Amoun
656789	R538	090916-1	TIGER, INC		52.0
		-0000-8200-5515			52.8
	01-0000-300	17.0			
		-0000-8200-5515			105.1
		-0000-8200-5515			1,258.8
	01-0000-420	-0000-8200-5515	-0000-0		16.4
	01-0000-440	-0000-8200-5515	-0000-0		29.8
	01-0000-455	-0000-8200-5515	-0000-0		1,513.0
		-0000-8200-5515			32.2
	01-0000-470	-0000-8200-5515	-0000-0		19.4
	01-0000-490	-0000-8200-5515	-0000-0		4,611.8
	01-0000-520	-0000-8200-5515	-0000-0		12.0
	01-0000-560	-0000-8200-5515	-0000-0		240.0
	01-0000-580	-0000-8200-5515	-0000-0		38.9
	01-0000-600	-0000-8200-5515	-0000-0		22.4
	01-0000-620	-0000-8200-5515	-0000-0		97.8
	01-0000-650	-0000-8200-5515	-0000-0		26.2
	01-0000-670	-0000-8200-5515	-0000-0		34.8
	01-7230-280	-0000-3600-4345	-6930-0		5,118.1
	13-5310-260	-0000-8200-5515	-0000-0		76.5
				Warrant Total	\$13,323.7
656790	R539	033550	LAKESHORE CURR	CICULUM MAT CO	
143644	12-6105-260	-0001-1000-4310	-0000-0		475.0
144036	01-9170-630	-1200-1000-4310	-7383-0		63.9
				Warrant Total	\$538.9
656791	R539	047226	PECKS PRINTERY		
140746	01-0000-350	-3300-1000-5800	-0000-0		388.8
				Warrant Total	\$388.8
656792	R539	047442	PERMA BOUND		
143052	01-3010-440	-1200-1000-4200	-4200-3		20.8
143052	01-3010-440	-1200-1000-4200	-4200-3		153.8
143102	01-3010-440	-1200-1000-4200	-4200-3		28.8
143178	01-0900-580	-1200-1000-4200	-0000-0		4,946.9
143187	01-3010-630	-1200-1000-4200	-4200-3		2,293.6
143204	01-3010-390	0-1200-1000-4200	-4250-3		1,851.9
143204		0-1200-1000-4200			2,532.8
143204		0-1200-1000-4200			1,421.2
		0-1200-1000-4200			1,943.8
)-1200-1000-1200)-1200-1000-4200			1,033.6
143204					1,413.6
143204 143204		-1200-1000-4200	-0000-0		
143204 143204 143204	01-7400-390	0-1200-1000-4200 0-1200-1000-4200			
143204 143204 143204 143236	01-7400-390 01-3010-560)-1200-1000-4200	0-4250-4		293.3
143204 143204 143204 143236	01-7400-390 01-3010-560 01-3010-560	0-1200-1000-4200 0-1200-1000-4200)-4250-4)-4250-4		293.3 527.8
143204 143204 143204 143236	01-7400-390 01-3010-560 01-3010-560 01-3010-630)-1200-1000-4200	0-4250-4 0-4250-4 0-4200-3		293.3

Report Date: 06/30/2014

Madera Unified School District

Commercial Warrant Listing

Check/Warr#	Register #	Payee #	Payee Name		
PO#	Account #			Description	Amount
656793	R539	047668	PETE'S SPORT	SHOP, INC.	
144119	01-0000-600-	-1200-2700-5800	-0000-0		115.56
				Warrant Total	\$115.56
656794	R539	910590	INA BIND		
140047		-0000-7550-4300	-5700-0		1,493.00
				Warrant Total	\$1,493.00
656795	R539	913520-2	HOME DEPOT	CREDIT SERVICES	
140072		-0000-8110-4300		RETURN	-66.51
140072		-0000-8110-4300 -0000-8110-4300		RETURN	-48.60
140072		-0000-8110-4300 -0000-8110-4300		RETORIV	23.27
140072		-0000-8110-4300 -0000-8110-4300			25.71
140072		-0000-8110-4300			41.68
140072		-0000-8110-4300			71.66
140072		-0000-8110-4300			117.19
140072		-0000-8110-4300			140.62
140072		-0000-8110-4300			294.93
140072		-0000-8110-4300			854.06
140072		-0000-8110-5620		RETURN	-4.43
140072	01-8150-450-	-0000-8110-5620	-0000-0	RETURN	-3.24
140072	01-8150-450-	-0000-8110-5620	-0000-0		1.55
140072	01-8150-450-0000-8110-5620-0000-0				1.71
140072	01-8150-450-0000-8110-5620-0000-0				7.81
140072	01-8150-450-	-0000-8110-5620	-0000-0		9.38
140072	01-8150-450-	-0000-8110-5620	-0000-0		19.66
				Warrant Total	\$1,486.45
656796	R539	948510-1	RENAISSANCI	E LEARNING, INC.	
144141		-1200-1000-4380			24.00
				Warrant Total	\$24.00
(5(505	D 520	055490 1	I EADEDOG GO	WHOOL HOUSE	
656797 143682	R539	955480-1 -1200-1000-4310	LEAPFROG SC	THOOLHOUSE	101.63
143082	01-91/0-030-	-1200-1000-4310	- 7290-0	Warrant Total	\$101.63
					\$101.03
656798	R539	976150-3	HOME DEPOT	CREDIT SERVICES	
140064	01-0000-570-	-0000-8210-4300	-0000-0		110.68
143895		-1300-1000-4310			26.78
143895		-1300-1000-4310			53.49
143895		-1300-1000-4310			145.08
143895		-1300-1000-4310			293.03
143895	01-4124-490-	-1300-1000-4310	0-0740-0		667.57
				Warrant Total	\$1,296.63
656799	R539	984250	KNOWBUDDY	RESOURCES	
143973	01-9170-490-	-1300-2422-4200	0-0000-0		412.97
				Warrant Total	\$412.97
	R539	999000	IMAGE 2000		
656800					
656800 143996		-0001-2100-4400			4,179.60

Report Date: 06/30/2014

Madera Unified School District

Commercial Warrant Listing

Check/Warr#	Register #	Payee #	Payee Name	D	T
PO #	Account #			Description	Amoun
656801	R539	090650-1	HEINEMANN		400.0
144021	01-0000-260	-1110-2130-4300	-6220-0		198.24
				Warrant Total	\$198.24
656802	R539	091074	THE PARENT INS	STITUTE	
143226	01-3010-380	-1200-2495-4300	-4840-4		1,139.00
				Warrant Total	\$1,139.00
656803	R539	091094-1	HERTZ FURNITU	DE	
143786		-1200-1000-4400		KL	1,972.25
143/80	01-1100-300	-1200-1000-4400	-0300-0	Warrant Total	\$1,972.25
				Waltanie Xolai	41,772.20
656804	R539	091441	Latitude 27, Inc.		
144093	01-0010-490	-1385-1000-4310	-6560-0		236.55
				Warrant Total	\$236.55
656805	R539	091802	Global Web Techn	ology LLC	
143541	01-4124-300	-1200-1000-5800			654.17
143566	01-6010-380	-1200-1000-4400	-0735-0		3,123.98
				Warrant Total	\$3,778.15
(5(90)	D.520	002172	K & S Athletics		
656806 144182	R539	092172 -1215-4200-4310			403.56
144162	01-0000-200	-1213-4200-4310	-0000-0	Warrant Total	\$403.56
					φτουιοι
656807	R539	092327-1	FRESNO PACIFIC		
144184	01-0000-400	-1540-1000-4400	-0000-0	PRIOR YR TX #022960	251.20
				Warrant Total	\$251.20
656808	R539	092339	HERFF JONES		
144159	01-0000-400	-1300-1000-5800	-0000-0		12,430.58
				Warrant Total	\$12,430.58
656809	R539	092433-1	JEFFERS		
143532		-1305-1000-4310			11.49
143532		-1305-1000-4310			12.49
143332	01-7010-450	-1505-1000-4510	-0000-0	Warrant Total	\$23.98
					Q=017 G
656810	R539	092435-1	NIMCO, INC		
143556	01-3550-490	-3832-1000-4400	0-0000-0		1,270.12
				Warrant Total	\$1,270.12
656811	R539	092500	Kim's Birthday Par	ty Petting Zoo	
144192	01-6010-440	-1200-1000-5800	0-0735-0		345.00
				Warrant Total	\$345.00
656812	R540	026076-1	GRAINGER		
140419		-0000-8110-4300			4.49
140419		-0000-8110-4300			4.61
140419		-0000-8110-4300			27.18
140419		-0000-8110-4300			34.73
140419		-0000-8110-4300 -0000-8110-4300			156.75
170719	01-0130-430	0000-0110-4300		Warrant Total	\$227.76
				THE EMIL A VINI	φ227.70

Page 24 of 29

\$453.88

Fiscal Year: 2014

Report Date: 06/30/2014

Madera Unified School District

Commercial Warrant Listing

For Warrants Dated 06/30/2014 to 06/30/2014

Check/Warr#	Register #	Payee #	Payee Name		
PO #	Account #			Description	Amount
656813	R540	042629	J W MYERS, IN	IC	
140424	01-8150-450	-0000-8110-4300-	-0000-0		16.75
140424	01-8150-450	-0000-8110-4300-	-0000-0		17.81
140424	01-8150-450	-0000-8110-4300-	-0000-0		18.04
140424	01-8150-450	-0000-8110-4300-	-0000-0		91.11
				Warrant Total	\$143.71
656814	R540	890785-1	GRAYBAR ELI	ECTRIC CO., INC.	
140420	01-8150-450	-0000-8110-4300-	-0000-0		181.96
140420	01-8150-450	-0000-8110-4300-	-0000-0		219.35
				Warrant Total	\$401.31
656815	R540	890963-1	REFRIGERATION	ON SUPPLIES DIST.	
140498	01-8150-450	-0000-8110-4300-	-0000-0		61.43
140498	01-8150-450	-0000-8110-4300-	-0000-0		88.79
140498	01-8150-450	-0000-8110-4300-	-0000-0		105.36
140498	01-8150-450	-0000-8110-4300	-0000-0		177.41
				Warrant Total	\$432.99
656816	R540	915490-1	PLATT		
140441	01-0000-450	-0000-8200-4300-	-0000-0		1.37
140441	01-0000-450	-0000-8200-4300-	-0000-0		18.06
140441	01-0000-450	-0000-8200-4300-	-0000-0		22.78
140441	01- <mark>0</mark> 000-450	-0000-8200-4300-	-0000-0		34.40
140441	01-0000-450	-0000-8200-4300-	-0000-0		51.92
140441	01-0000-450	-0000-8200-4300-	-0000-0		108.45
140441	01-0000-450	-0000-8200-4300-	-0000-0		169.35
				Warrant Total	\$406.33
656817	R540	959600	MALLARD CR	EEK, INC.	
140163	01-8150-450	-0000-8110-4300	-0000-0		2,598.81
				Warrant Total	\$2,598.81
656818	R540	980000	MADERA GLA	SS & MIRROR CO.	
140074	01-8150-450	-0000-8110-4300	-0000-0		58.04
140074	01-8150-450	-0000-8110-4300	-0000-0		260.84
140074	01-8150-450	-0000-8110-5630	-0000-0		135.00

Warrant Total

Report Date: 06/30/2014

Madera Unified School District

Commercial Warrant Listing

Check/Warr#	Register #	Payee #	Payee Name		
PO#	Account #			Description	Amount
656819	R540	998250-1	ME-N-ED'S PIZ	ZERIA	
140947	01-6010-290	-1200-1000-4310-	-0735-0	825	216.00
140948	01-6010-310	-1200-1000-4310	-0735-0	996	40.88
140950	01-6010-380	-1200-1000-4310	-0735-0	992	117.72
141274	01-6010-320	-1200-1000-4310	-0735-0	985	119.88
141276	01-6010-420	-1200-1000-4310	-0735-0	603	195.86
141276	01-6010-420	-1200-1000-4310	-0735-0	3	514.73
141277	01-6010-440	-1200-1000-4310	-0735-0	577	45.20
141277	01-6010-440	-1200-1000-4310	-0735-0	892	58.70
141277	01-6010-440	-1200-1000-4310	-0735-0	997	73.28
141277	01-6010-440	-1200-1000-4310	-0735-0	886	112.16
141278	01-6010-460	-1200-1000-4310	-0735-0	4	263.26
141280	01-6010-670	-1200-1000-4310	-0735-0	982	411.32
141285	01-4124-560	-1200-1000-4310	-0740-0	9	187.76
141286	01-4124-570	-3200-1000-4310	-0740-0	984	92.88
141288	01-4124-490	-1300-1000-4310	-0740-0	167	46.82
141347	01-4124-360	-1200-1000-4310	-0740-0	995	245.00
141348	01-4124-470	-1200-1000-4310	-0740-0	983	62.48
				Warrant Total	\$2,803.93
656820	R540	090058	JOHNSTONE SI	UPPLY	
140427	01-8150-450	-0000-8110-4300	-0000-0		172.99
140427	01-8150-450	-0000-8110-4300	-0000-0		398.93
				Warrant Total	\$571.92
656821	R540	090061	Madera Small Er	ngine & Marine Repair	
140201		-0000-8110-4300			63.66
140201	01-8150-450	-0000-8110-4300	-0000-0		126.15
140201	01-8150-450	-0000-8110-4300	-0000-0		615.59
140201	01-8150-450	-0000-8110-5640	-0000-0		250.00
140201		-0000-8110-5640			454.72
				Warrant Total	\$1,510.12
656822	R540	090064	MCMASTER-C.	ARR SUPPLY CO.	
140203		-0000-8110-4300	-0000-0		20.72
140203	01-8150-450	-0000-8110-4300	-0000-0		127.54
				Warrant Total	\$148.26

Report Date: 06/30/2014

Madera Unified School District

Commercial Warrant Listing

Check/Warr#	Register #	Payee #	Payee Name		
PO #	Account #			Description	Amount
656823	R540	090067-1	PPG ARCHI	TECTURAL FINISHES	
140428	01-0000-260-	-0000-7510-4300-	-5100-0		0.03
140428	01-0000-260-	-0000-7510-4300-	-5100-0		0.03
140428	01-0000-260-	-0000-7510-4300-	-5100-0		0.07
140428	01-0000-260-	-0000-7510-4300-	-5100-0		0.09
140428	01-0000-260-	-0000-7510-4300-	-5100-0		0.11
140428	01-0000-260-	-0000-7510-4300-	-5100-0		0.11
140428	01-0000-260-	-0000-7510-4300-	-5100-0		0.26
140428	01-0000-260-	-0000-7510-4300-	-5100-0		0.43
140428	01-0000-260-	-0000-7510-4300-	-5100-0		0.47
140428	01-8150-450-	-0000-8110-4300-	-0000-0		14.61
140428	01-8150-450-	-0000-8110-4300-	-0000-0		14.94
140428	01-8150-450-	-0000-8110-4300-	-0000-0		36.53
140428	01-8150-450-	-0000-8110-4300-	-0000-0		48.43
140428	01-8150-450-	-0000-8110-4300-	-0000-0		60.69
140428	01-8150-450-	-0000-8110-4300-	-0000-0		62.83
140428	01-8150-450-	-0000-8110-4300-	-0000-0		145.72
140428	01-8150-450-	-0000-8110-4300-	-0000-0		239.03
140428	01-8150-450-	-0000-8110-4300-	-0000-0		263.55
				Warrant Total	\$887.93
656824	R540	090079-1	GEARY PAC	CIFIC CORP	
140161		-0000-8110-4300-		on to cold.	303.86
110101	01 0150 150	0000 0110 1200	0000	Warrant Total	\$303.86
656825	R540	090166-1		L CASTER & WHEEL CO., INC	
140518	01-8150-450-	-0000-8110-4300-	-0000-0		152.22
				Warrant Total	\$152.22
656826	R540	091148-1	RUSSELL SI	GLER INC.	
140497	01-8150-450-	-0000-8110-4300-	-0000-0	CREDIT	-172.80
140497	01-8150-450-	-0000-8110-4300-	-0000-0	CREDIT	-102.60
140497	01-8150-450-	-0000-8110-4300-	-0000-0		89.11
140497	01-8150-450-	-0000-8110-4300-	-0000-0		182.50
140497	01-8150-450-	-0000-8110-4300-	-0000-0		441.34
				Warrant Total	\$437.55
656827	R540	091385-1	NEXEO SOL	LITIONS	
140205		-0000-8110-4300-		COTIONS	2,402.66
140203	01-6130-430	-0000-6110-4300-	-0000-0	Warrant Total	\$2,402.66
				warrant Total	52,402.00
656828	R540	091647	Madera Tract	or	
140202	01-8150-450-	-0000-8110-4300	-0000-0		1,595.04
140202	01-8150-450-	-0000-8110-5640	-0000-0		2,871.06
				Warrant Total	\$4,466.10
656829	R540	091817	MICHCO		
140514		-0000-8110-4300-	-0000-0		399.80
				Warrant Total	\$399.80
(5(02°	D 5 40	001077	W. C. C. D		
656830	R540	091856	— ·	ping & Portable Services, Inc.	100.00
140925	14-0010-260	-0000-8110-5800	-0000-0	W	400.80
				Warrant Total	\$400.80

Page 27 of 29

Fiscal Year: 2014

2011

Report Date: 06/30/2014

Madera Unified School District

Commercial Warrant Listing

Check/Warr#	Register #	Payee #	Payee Name		
PO #	Account #			Description	Amount
656831	R540	091944-1	RED ROCK ENV	TRONMENTAL GROUP	
140108	01-0000-450	-0000-8200-5550	-0000-0	MAY 2014	66.30
				Warrant Total	\$66.30
656832	R540	092119	Link 3 Integration	, Inc	
140068	01-8150-450	-0000-8110-4300	-0000-0		591.30
140068	01-8150-450	-0000-8110-5640	-0000-0		315.00
				Warrant Total	\$906.30
656833	R540	092135	Guardian Fire Ser	vices	
140195	01-8150-450	-0000-8110-5640	-0000-0		39.98
140195	01-8150-450-0000-8110-5640-0000-0				138.45
140195	01-8150-450	-0000-8110-5640	-0000-0		4,505.00
				Warrant Total	\$4,683.43
656834	R540	092151-1	HAJOCA CORP.		
140674	01-8150-450	-0000-8110-4300	-0000-0		239.37
140674	01-8150-450	-0000-8110-4300	-0000-0		438.48
				Warrant Total	\$677.85
656835	R540	092410	Peters Roofing, In	c.	
143386	14-0010-320	-0000-8500-6200	-0000-0		5,499.50
				Warrant Total	\$5,499.50
656836	R541	075208	MADERA UNIFI	ED PETTY CASH ACCT	
	01-0000-490	-1300-1000-5200	-0000-0		816.76
				Warrant Total	\$816.76

Report Date: 06/30/2014

Madera Unified School District

Commercial Warrant Listing

Check/Warr#	Register #	Payee #	Payee Name			
PO #	Account #			Description		Amount
656837	R542	920064	FOOD 4 LESS			
140808	01-4124-300-	-1200-1000-4310	0-0740-0			96.83
140809	01-6010-290-	-1200-1000-4310	0-0735-0			125.45
140813	01-6010-630-	-1200-1000-4310	0-0735-0			184.44
140814	01-4124-360-	-1200-1000-4310	0-0740-0			144.17
140816	01-4124-470-	-1200-1000-4310	0-0740-0			74.12
140817	01-6010-420-	-1200-1000-4310	0-0735-0			123.26
140818	01-6010-440-	-1200-1000-4310	0-0735-0			444.67
140819	01-6010-460-	-1200-1000-4310	0-0735-0			53.21
140820	01-6010-620-	-1200-1000-4310	0-0735-0			386.31
140821	01-6010-670-	-1200-1000-4310	0-0735-0			120.30
140822	01-6010-650-	-1200-1000-4310)-0735-0			114.33
140823	01-6010-520-	-1200-1000-4310)-0735-0			104.01
140824	01-6010-580-	-1200-1000-4310)-0735-0			167.26
140825	01-6010-390-	-1200-1000-4310	0-0735-0			28.71
140826	01-4124-560-	-1200-1000-4310	0-0740-0			508.88
140828	01-4124-400-	-1300-1000-4310	0-0740-0			282.68
140829	01-4124-490-	-1300-1000-4310	0-0740-0			363.27
140830	01-4124-570-	-3200-1000-4310	0-0740-0			361.07
140896	01-6010-600-	-1200-1000-4310)-0735-0			257.07
140896	01-6010-600-	-1200-1000-4310)-0735-0			374.48
142232	01-4124-440-	-1200-1000-4310	0-0742-0			230.70
142421	01-6010-310-	-1200-1000-4310	0-0735-0			278.12
142422	01-6010-380-	-1200-1000-4310	0-0735-0			533.73
142425	01-4124-290-	-1200-1000-4310	0-0742-0			14.98
142624	01-4124-310-	-1200-1000-4310	0-0742-0			124.56
				Warrant Total		\$5,496.61
656838	R542	984860-2	FOLLETT SCE	HOOL SOLUTIONS, INC.		
142840		-1200-1000-4200		,		2,037.85
112010	01 3010 020	1200 1000 1200	1200 5	Warrant Total		\$2,037.85
						42,00 00
656839	R542	998620-1	DELL MARKE	ETING L.P.		
143558	01-6500-260-	-5770-1190-4385	5-0000-0			425.18
				Warrant Total		\$425.18
656840	R542	013903	CLOVIS HIGH	I SCHOOL		
144194	01-0045-490-	-1315-4200-5800	0-0000-0	gymnastics		312.50
				Warrant Total		\$312.50
656841	R542	090443	The Basix			
144195	01-0045-490-	-1315-4200-5800	0-0000-0			205.76
				Warrant Total		\$205.76
656842	R542	092481	D. Gonzales Pl	astering		
144020		-0000-8500-6200		"J" st project		3,000.00
	700			Warrant Total		\$3,000.00
				District Totals	208 Warrants for	\$2,601,359.90

Check/Warr# PO#

Register #

Account #

Payee #

Payee Name

Report Date: 06/30/2014

Madera Unified School District

Commercial Warrant Listing

For Warrants Dated 06/30/2014 to 06/30/2014

Description	Amount	
Fund Totals	Amount	
01 - General Fund	\$2,557,434.06	
11 - Adult Education	\$21.45	
12 - Child Development	\$10,182.83	
13 - Cafeteria	\$1,223.96	
14 - Deferred Maintenance	\$30,757.60	
40 - Special Reserve - Cap Outlay	\$1,740.00	
Total	\$2,601,359.90	

Page 29 of 29